

# Statement of Accounts

# 2019/20

# THE GROUP AND POLICE AND CRIME COMMISSIONER FOR WEST MERCIA

# **STATEMENT OF ACCOUNTS 2019/20**

# CONTENTS

Narrative Rep	ort	1
Statement of A	Accounting Policies	25
Statement of I	Responsibilities	41
Independent A	Auditor's Report	42
Financial Stat	ements for The Group and Police and Crime Commissioner ia:	
•	Comprehensive Income and Expenditure Statements	45
•	Movement in Reserves Statements	47
•	Balance Sheets	49
•	Cash Flow Statements	50
Notes to the F	inancial Statements (see table of Notes overleaf):	51 to 106
Supplementar	y Financial Statement and Notes - Police Pension Fund Account	107
Glossary of Te	erms	109
Appendix 1:	Annual Governance Statement	117

#### **Table of Disclosure Notes**

Note	Description	Page
1	Expenditure and Funding Analysis and related notes	51
2	Accounting standards that have been issued but have not yet been adopted	57
3	Critical judgements in applying accounting policies	58
4	Assumptions made about the future and other major sources of estimation and	
	uncertainty	60
5	Material items of income and expenditure	62
6	Events after the Reporting Period	62
7	Adjustments between accounting basis and funding basis under regulations	63
8	Usable Reserves	64
9	Unusable Reserves	66
10	Intra-Group funding arrangements between the PCC and the Chief Constable	69
11	Financing and Investment Income	70
12	Taxation and Non-Specific Grant Income	70
13	Grant Income	71
14	Pooled Budgets and joint operations	72
15	Exit Packages	74
16	Officers' Remuneration	75
17	External Audit Costs	77
18	Related Parties	77
19	Leases	79
20	Property, Plant and Equipment	81
21	Capital Expenditure and Capital Financing	85
22	Investment Properties	86
23	Intangible Assets	86
24	Long-term Debtors	87
25	Assets Held for Sale	87
26	Debtors	88
27	Cash and cash equivalents	88
28	Creditors	89
29	Provisions and Contingent Liabilities	89
30	Financial Instruments	90
31	Nature and Extent of Risk Arising From Financial Instruments	92
32	Proceeds of Crime	96
33	Cash Flow Statement Notes – Operating Activities	96
34	Cash Flow Statement Notes – Investing Activities	97
35	Cash Flow Statement Notes – Financing Activities	97
36	Defined Benefit Pension Schemes	97

## **Narrative Report**

#### Message From John Campion, the West Mercia Police & Crime Commissioner (PCC)

I have welcomed the Government's ongoing commitment to policing, particularly in the past few months through the pandemic when it has been needed most. Providing financial support and flexibility during the unprecedented situation allowed us to focus on keeping communities safe by directing resources to where they were needed.

Earlier this year, as part of my precept, I was able to increase the total policing budget for West Mercia by £14m. This will support the additional 93 police officers, promised by Government, and will allow resources to be targeted towards key areas of concern for residents.

The growth in officer numbers will benefit communities as they see an increase in police visibility, and they will be reassured that West Mercia Police has the tools to tackle crime. Increased investment has also been allocated to crime prevention initiatives and projects that support victims of crime, all of which support the delivery of key elements of my Safer West Mercia Plan.

My commitment to put victims and survivors first continues, with the extension of a Worcestershire-based programme that works with the perpetrators of domestic abuse. It is hoped that this will be rolled out across the whole of West Mercia in the near future. I have also announced a new partnership with The Children's Society that aims to improve the lives of young people, which supports my commitment to protecting the most vulnerable.

I have continued to ensure our communities are safe, and feel safe, by running a series of engagement events, allowing the public to have the platform to raise their concerns. Through these events, which have more recently moved to online, people have had the opportunity to learn more about crime prevention advice and discuss local policing.

There is always more work to be done, however I remain committed to building a Safer West Mercia and delivering the best possible service and value to our communities.

Johnanpi

#### John Campion, West Mercia Police and Crime Commissioner

#### Strategy & Structure

The primary function of the Police and Crime Commissioner (PCC) is to secure the maintenance of an efficient and effective police force and to hold the Chief Constable to account for the exercise of operational policing duties. The PCC, in conjunction with the Chief Constable, developed his Police and Crime Plan, which sets the overarching objectives for the Force in light of the national Strategic Policing Requirement and local risk assessments. As he nears the end of his term of office, the work and progress on initiatives in West Mercia is well-documented. However, the national threats remain and are identified as:

- Terrorism;
- Serious and organised crime;
- Cyber security;
- Threats to public order that cannot be tackled by one force alone;
- Civil emergencies requiring an aggregate response (such as Covid-19); and
- Child sexual abuse.

For 2019/20 the PCC agreed with the Chief Constable that there would continue to be no specific performance objectives other than to reduce total recorded crime. The Chief Constable monitors a range of indicators across crime categories in pursuit of this objective.

The PCC is responsible for the Youth Justice Service (YJS) in the West Mercia area, and following the subsequent transfer of the YJS staff to the employment of the PCC, the costs of running the YJS (including the net pensions liability) are disclosed in the PCC's Financial Statements.

The PCC is responsible for ensuring his business is conducted in accordance with the law and proper standards, and that public money is safeguarded, and properly accounted for. The PCC has a duty under the Local Government Act 1999 to make arrangements to secure continuous improvement in the way functions are exercised, having regard to a combination of economy, efficiency and effectiveness.

In discharging this overall responsibility, the PCC is responsible for putting in place proper arrangements for the governance of his office's affairs and facilitating the exercise of its functions, which includes ensuring a sound system of internal control is maintained through the year and that arrangements are in place for the management of risk. Separate PCC and force strategic risk registers are held and reviewed regularly to manage risk, with mitigations identified and taken where necessary. In exercising this responsibility, the PCC places reliance on the Chief Constable to support the governance and risk management processes.

The PCC is required to formally review the governance arrangements annually, the results of which are contained in the Annual Governance Statement (AGS). The AGS, which is published alongside the Accounts and provides a detailed explanation of the PCC's governance framework, is designed to achieve the objectives set out in the Police and Crime Plan and manage risk. A full copy of the Police and Crime Plan can be found on the PCC's website.

The Police and Crime Panel (PCP), composed of locally elected councillors and lay members, hold the PCC to account through a process of scrutiny and review, which includes scrutinising the Police and Crime Plan, the budget and the precept. The panel meets formally

in open session throughout the year, to undertake their role. Whilst establishing openness in the conduct of police business the intention is that the PCP supports the PCC in the effective exercise of their functions. Further details on the role, responsibility and powers of the PCP can also be found on the PCC's website.

The PCC is supportive of greater collaboration across emergency services to deliver efficiencies and improved service delivery, in line with the principles outlined in the Policing and Crime Act 2017. This legislation introduced a range of measures to enable closer collaboration between emergency services. In particular, it enabled PCCs to take on the governance of their Fire and Rescue services, where a local case is made.

During 2017/18 the PCC worked with an independent consultant to consider the available options for greater collaboration in West Mercia, and in late 2017 a local business case was duly submitted and later approved by the Home Office. This decision was appealed against by both fire authorities and became the subject of a judicial review.

After a lengthy legal process since June 2018, the Court of Appeal found in the OPCC's favour by refusing permission to appeal the High Court judgment of 29 July 2019, which brought to an end the legal action taken by both fire authorities on the first judicial review.

However, at the time of writing in July 2020, although still supporting in principle the bringing of the Fire and Rescue services under the wing of the PCC the Home Office has due to both the exceptional circumstances relating to Covid-19 and the timescales involved in considering a business case and implementing the necessary legislation if the Home Secretary approves the proposal, stated that it will not be possible for the Department to make a transfer prior to the postponed (due to Covid-19) PCC elections in May 2021.

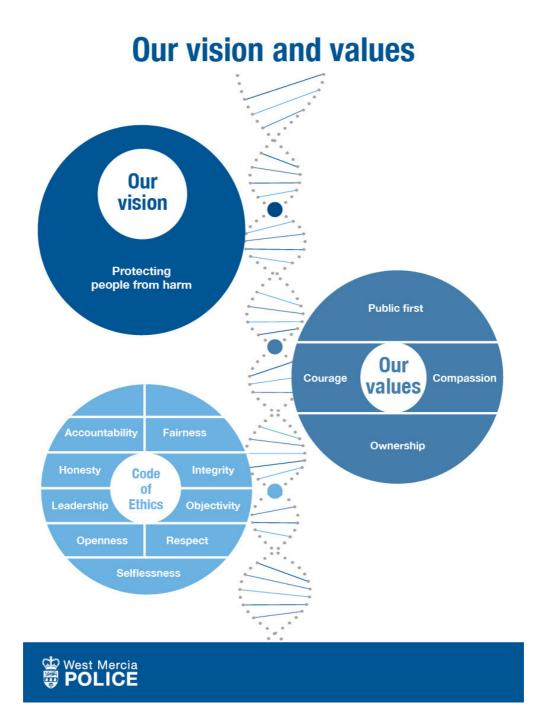
As the Covid-19 outbreak occurred at the end of the 2019/20 Financial Year it has not had a significant impact on this reporting years results. However it is expected that in the next Financial Year from April 2020 to March 2021, due to the prolonged Covid-19 lockdown, there will be a measurable impact on the results.

As a consequence of the lockdown it is anticipated that both reductions of income and increased costs of operations will occur and be subsequently reflected in the accounting statements.

Operationally speaking, even in the early part of 2020/21 when the Covid-19 outbreak was at its highest level, existing continuity plans and measures together with newly added measures and resources enabled both the OPCC and the West Mercia Force to carry out their Statutory Duties effectively and comprehensively throughout the period of lockdown.

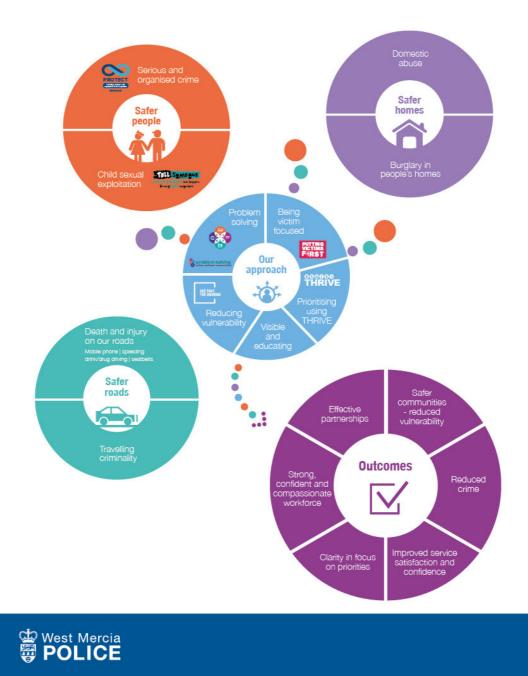
As launched in January 2019 the new vision, values and policing priorities for West Mercia are shown in Diagram 1 below, which sets out how our values and code of ethics support our vision to protect people from harm.

#### Diagram 1.



#### Diagram 2.

Diagram 2 shows the policing priorities that were re-set in January 2019 for West Mercia Police. This links in with the overall vision of protecting people from harm, and the approach that will be taken to deliver on that vision by ensuring people, homes and roads are safer and that better outcomes are achieved for the local communities within West Mercia. The policing priorities are set and led by a Chief Officer team across West Mercia and with shared resources in Business Services.



# **Our policing priorities**

Following the termination of the Alliance, the governance arrangements for West Mercia Police have been reset, along with other specific arrangements put in place for those areas of service which are taking longer to transition to the new arrangements.

The continuing vision of West Mercia Police is to 'Protect People from Harm' where harm constitutes death, injury, loss and distress. To achieve the vision we rely on our workforce; police officers, police community support officers, police staff, special constables and volunteers. The PCC supports many of these initiatives through his grant scheme and extensive community engagement work, which includes working particularly closely with the local Community Safety Partnerships. Their main aims include:

- Establishing the levels of crime and disorder problems in local areas;
- Consulting widely with local residents to make sure that the partnerships' perception match that of local people; and
- Devising strategies containing measures to tackle priority problems.

The workforce is key to the delivery of effective policing, an analysis of which is shown at table 1. A Home Affairs Committee report highlighted the under representation of Black and Minority Ethnic (BME) people in police forces in England & Wales. The force seeks to take positive action to ensure that our force better represents the communities we police.

#### Table 1. Workforce Analysis

	West Mercia	BME %	Female %	Male %
Police Officers	2,176	2.38	32.01	67.99
PCSOs	229	2.62	51.97	48.03
Police Staff	1,812	2.81	64.96	35.04
Total	4,217	2.58	47.08	52.92

The PCC and Chief Constable each have a Risk Strategy in place to ensure that the risks facing the force and the PCC's office are effectively and appropriately identified, evaluated and reported. As a result of the termination of the Alliance, the previously joint PCC risk register has been separated and risks have begun to more appropriately reflect the individual risks faced by each PCC. Until October 2019 separate discussions with the chair and members of the Joint Audit and Standards Committee were also held by representatives from each OPCC to discuss risk and any arising actions and mitigations to monitor and manage the process of ending the Alliance. From October 2019 a West Mercia Joint Audit and Standards Committee has met to carry out these statutory functions.

The key risks for the West Mercia PCC are listed below, actions are put in place to mitigate these risks and various activities flow from these:

- The risk of the PCC not meeting his statutory responsibilities;
- The risks arising from the termination of the Strategic Alliance;
- The risk of failing to manage our finances effectively;
- The risk that the PCC does not hold the Chief Constable to account;
- The risk of inadequate commissioning of Victims Services;

- The risk that we do not manage our partnerships effectively which could lead to our objectives not being achieved, poor value for money and an adverse impact on the reputation of the PCC;
- The risk of failure in performance by external partners including the Force impacting negatively on the delivery of the Police and Crime Plan;
- The risk of the PCC failing to engage with the community;
- The risk that Covid-19 would prevent the OPCC and West Mercia Police from carrying out their statutory duties.

#### **Financial Performance**

The PCC is responsible for setting the annual budget within which the Chief Constable is expected to operate and against which financial performance is measured.

The annual budget is funded mainly through government grants and the precept. The expenditure that can be charged against the budget is determined on a statutory basis.

By contrast the Accounts includes income and expenditure that are measured and reported in accordance with proper accounting practice and conventions as set out, chiefly, in The Code of Practice on Local Authority Accounting in the United Kingdom 2019/20 (the Code). A reconciliation between the figures used to produce the outturn, explained in the following paragraphs and those contained in the Accounts is provided in Note 1. The following table analyses how the budget is funded:

#### Table 2.Funding 2019/20

Where the Money Came From	Budget	Actual	
	£m	£m	%
Central Government Funding	122.449	122.449	0.00
Locally Raised Funding – Precept (Council Tax)	96.442	96.442	0.00
Total Funding (excluding reserves)	218.891	218.891	0.00

The PCC agreed a 2019/20 net revenue budget of £224.589m which includes the use of £5.698m of reserves resulting in a budget requirement of £218.891m.

The budget is funded by £122.449m of central government funding and £96.442m comes from the council tax through the precept, which was increased by 9.94% in 2019/20.

The following table shows the outturn position by comparing the revised budget to the actual for 2019/20 for West Mercia Police.

Table 3 provides an analysis of the West Mercia Police budget:

West Mercia Police	Budget £m	Budget Adjustments £m	Revised Budget £m	Actual £m	Variance £m
Police officers' pay	112.237	(0.068)	112.169	111.922	0.247
Police officers' overtime	2.762	0.620	3.382	4.542	(1.160)
Police staff pay	54.661	1.855	56.516	56.839	(0.323)
Police staff overtime	0.659	0.000	0.659	0.858	(0.199)
PCSO pay	7.934	0.000	7.934	7.375	0.559
Police pensions	3.606	0.000	3.606	3.308	0.298
Other Employee Expenses	1.004	0.000	1.004	2.567	(1.563)
Premises	7.933	0.015	7.948	8.410	(0.462)
Transport	4.150	(0.009)	4.141	4.536	(0.395)
Supplies & Services	24.801	1.175	25.976	25.549	0.427
Third Party Payments	10.259	0.117	10.376	10.239	0.137
Capital Financing	2.443	0.000	2.443	2.511	(0.068)
Expenditure	232.449	3.705	236.154	238.656	(2.502)
Income	(14.080)	(1.031)	(15.111)	(16.008)	0.897
Net Force	218.369	2.674	221.043	222.648	(1.605)
Office of the PCC	1.793	0.167	1.960	1.960	0.000
PCC – Youth Justice Service(YJS)	0.000	0.216	0.216	0.216	0.000
Victims & Commissioning	0.615	(0.269)	0.346	0.346	0.000
PCC Grant Scheme	3.812	(0.674)	3.138	3.138	0.000
PCC – Business, Rural & Cyber Crime	0.000	0.000	0.000	0.000	0.000
PCC Crime Reduction Fund	0.000	0.000	0.000	0.000	0.000
Total PCC	6.220	(0.560)	5.660	5.660	0.000
Net Force	224.589	2.114	226.703	228.308	(1.605)
Total Use of Reserves	(5.698)	(2.114)	(7.812)	(9.417)	1.605
Net Force Budget Including Use of Reserves	218.891	0.000	218.891	218.891	0.000

Table 3 shows the actual West Mercia net expenditure in 2019/20 of £228.308m, which is  $\pounds$ 9.417m more than the core funding from Government grants and precept. The revised budgeted drawdown from reserves was £9.417m, so this represents an increase in the planned use of reserves of £2.114m at year end.

The main causes of the variances to budget are as follows:

#### Police Officer overtime – Overspend of £1.16m

• Overtime has exceeded the budget due to the level of major operations and workloads in local policing.

#### Police Staff Pay – Overspend of £0.323m

• An over spend was experienced in staff pay due to the pay award being 0.5% higher than budgeted. The impact of growth due to the Alliance separation, for example in areas such as Professional Standards where new teams were required, has been offset to a certain degree by the overall vacancy position.

#### Police Staff Overtime – Overspend of £0.199m

• The staff overtime figure should be considered alongside pay as overtime has been incurred covering vacancies and to maintain performance in areas such as the OCC.

#### PCSO Pay – Underspend of £0.559m

• Posts remained vacant in advance of the planned £0.492m reduction of posts in 2020/21.

#### Employee Expenses (incl. police pensions) – Overspend of £1.563m

- Redundancy and actuarial strain together account for £0.827m of the overspend.
- Training is £0.526m overspent including £0.179m on Police Now. The payment to West Midlands Police for Cosford training was also higher than expected at £0.068m over budget due to increased premises costs recharged.
- Spend on mental health support also is increasing and was £0.098m higher than the budget, this follows a rising trend over recent years as more officers and staff are seeking support.
- There are two other smaller items of note being staff advertising and conferencing. Staff advertising is £0.044m over, being mainly the roles recruited for Business

Services using a new approach to attract quality candidates and also as a result of demand created by alliance separation.

#### Premises – Overspend of £0.462m

• The position regarding premises is largely driven by the delay to the property disposal programme in that a high level utility costs are still being incurred and reactive maintenance is required at properties outside of the planned schedule. This is offset somewhat by underspend in planned projects and Mechanical and Electrical works.

#### Transport – Overspend of £0.395m

- The key pressure in this area once again was vehicle collision repairs, with a budget of £0.387m spend was £0.828m, leading to an overspend of £0.441m. This was partially offset by an increase in reimbursements from Third Party Insurers of £0.065m where liability had been established and claims settled. The rising cost of parts has been reflected in the 2020/21 budget.
- Offsetting the collision pressure was the West Mercia share of the Warwickshire Fleet maintenance contract with Warwickshire County Council, which achieved £0.158m saving.
- A further positive variance was seen in fuel due to pump prices reducing over the year by 10 pence per litre from when the budget was set in Autumn 2018. This led to a £0.050m underspend

#### Supplies and Services – Underspend of £0.427m

- A high number of budgets with small underspends offset a few large budget pressure areas, expected overspend on recruitment was anticipated and the budget was increased in year to reflect increased officer recruitment costs.
- In recognition of increased in year budget pressures there was a strategic decision made to pull back on new Transformation initiatives. This approach has relieved the pressure of over spend due to the areas detailed below.
- The national uniform contract was £0.715m overspent, this was due to increased student numbers, higher than anticipated management fees due to the lack of take up by other forces and the learning curve around operating a points system for drawing down supplies.
- Legal civil malfeasance costs and fees were high this year due to final conclusion of some high profile cases. Spend was £0.254m over budget, £0.143m of this sum

was drawn down from the Insurance reserve which exists as a buffer for high value claims.

#### Third Party Payments – Underspend of £0.137m

• Overspend on Employers' and Public Liability insurance of £0.213m and £0.115m on NPAS were offset by the planned underspend on Cost of Change initiatives.

#### Income – Over-achievement of £0.897m

- The primary driver of the increased income was the West Mercia share of the vetting income received under the national contract, with £0.532m more income received than anticipated. This figure should not be viewed in isolation though as additional non budgeted staffing costs were incurred to reduce backlogs during the year.
- The only other large variances of note were an increase in course fees earned at £0.089m and special duty income of £0.076m. The balance is combined small variations.

In addition to the spending on day-to-day activities, the PCC incurs expenditure on buildings, information technology, vehicles and other major items of specialist equipment which have a long-term useful life. This type of spend is known as capital expenditure.

Table 4 shows an analysis of capital expenditure and how this has been funded. West Mercia incurred capital expenditure of £7.389m. There is a significant underspend of £20.824m. The reasons for the expenditure being below budget is due to projects that have been delayed or re-phased spreading expenditure over the next few years. The main areas of spend that have been delayed include various ICT projects (including the SAAB Safe system and K-com network) and the Emergency Services Network, a national project.

#### Table 4. Alliance Capital Programme Outturn 2019/20

Programme Capital Expenditure for the year	Revised Approved Budget £m	Actual £m	Variance £m
Estates	9.797	1.196	8.601
ICT	15.066	3.975	11.091
Transport	2.285	2.091	0.194
Other eg plant and equipment	1.065	0.127	0.938
Affordability Envelope	0.000	0.000	0.000
Total Expenditure	28.213	7.389	20.824

The Group and Police and Crime Commissioner for West Mercia Statement of Accounts 2019/20

#### Narrative Report

Programme Capital Funding for the year	Revised Approved Budget £m	Actual £m	Variance £m
Capital Receipts	1.200	0.692	0.508
Capital Grants	0.700	0.746	(0.046)
Specific Grants	0.000	0.017	(0.017)
Revenue Contribution to Capital Expenditure	0.000	0.069	(0.069)
Infrastructure reserve	2.000	0.000	2.000
Borrowing	24.313	5.865	18.448
Total Funding	28.213	7.389	20.824

The following section provides a commentary on the investment in infrastructure that has been made in 2019/20.

The capital outturn for West Mercia shows an underspend of £20.824m, mainly due to delay on ICT projects, as explained below.

The main reasons for the underspend are as follows:

- Delay on certain estates projects that were expected to commence in 2019/20, but where the scope of the project is still being worked on, namely Northern Hub (Shrewsbury / Telford) £0.5m; Redditch Police Station (replacement) £5.0m; Hereford Hub £1.2m; and £0.8m of the Safer Neighbourhood Teams project;
- The Digital Services Transformation Project is commencing in 2020/21 and the £5.7m has been carried forward into the new financial year. £1.1m of the budget for the Emergency Services Network will not be required until 2021/22 at the earliest as the timing of the national roll-out programme is yet to be confirmed;
- As the SAAB Safe system will not go live until 2020 Q3, delay of £2.4m is being reported for the various Hindlip OCC projects;
- Other projects totalling £1.1m that were budgeted in 2019/20 did not take place and have been removed from the budget for 2020/21;
- Delay on the Body Armour Replacement project (£0.9m) due to delays on the national procurement exercise.

Capital expenditure has been funded through a range of sources set out in table 4. Notably,  $\pounds 5.865m$  was funded through borrowing.  $\pounds 10m$  of new borrowing was taken out by the West Mercia PCC during the year, with  $\pounds 0.4m$  effectively externalising borrowing from previous years that had been funded from internal balances. Borrowing levels are governed by the prudential code which determines whether borrowing is affordable.  $\pounds 0.746m$  was financed from capital grants and  $\pounds 0.692m$  was funded through capital receipts, the latter mainly arising from the sale of two police stations.

The reserves held by the West Mercia PCC at the 31 March 2020 stand at £14.99m. Reserves are an important part of the PCC strategy to deliver the objectives set out in the Police and Crime Plan and the Medium Term Financial Plan (MTFP). Note 9 in the Accounts provides an analysis of the reserves at the 31 March 2020 and shows the movement since 31 March 2019, whilst table 5 below shows how West Mercia PCC's reserves are planned to be used during the period up to 31 March 2022.

	Opening Transfer (from)/to Reserves			Closing	
Reserve	Balance 01/04/2019 £m	2019/20 £m	2020/21 £m	2021/22 £m	Balance 31/3/2022 £m
General reserve	10.587	(1.000)	0.000	0.000	9.587
Budget reserve	0.913	(0.913)	0.000	0.000	0.000
Transformation reserve	2.759	(2.759)	0.000	0.000	0.000
Infrastructure reserve	4.823	(3.740)	(0.393)	(0.393)	0.297
Safer roads	1.564	0.211	(1.357)	(0.400)	0.018
Collaboration	0.300	(0.300)	0.000	0.000	0.000
YJS	0.537	(0.183)	0.000	0.000	0.354
CCTV reserve and other PCC initiatives	0.782	(0.478)	(0.250)	0.000	0.054
Redundancy costs reserve	0.400	(0.400)	0.000	0.000	0.000
Legal and insurance claims reserve	0.300	0.357	0.000	(0.250)	0.407
Income risk reserve	0.500	(0.500)	0.000	0.000	0.000
PCC Grants and Initiatives	0.485	0.746	(0.350)	(0.056)	0.825
Demand management reserve	0.500	(0.500)	0.000	0.000	0.000
Total	24.450	(9.459)	(2.350)	(1.099)	11.542

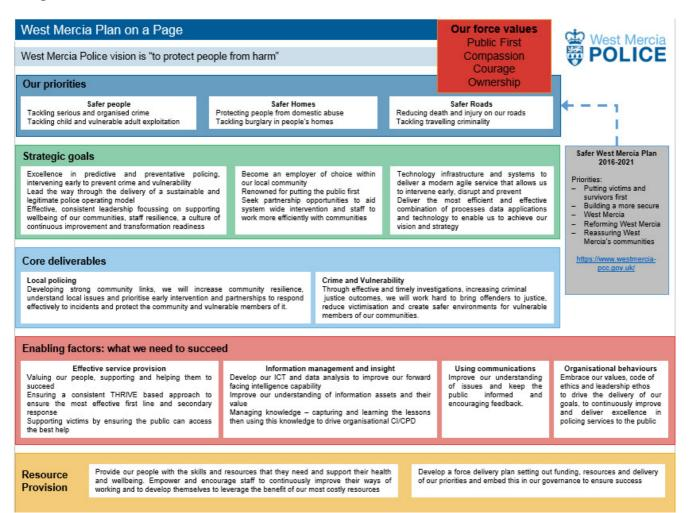
#### **Table 5. West Mercia Reserves**

The MTFP contains the Treasurer's annual review of the adequacy of reserves and a more detailed reserves strategy over the MTFP period. Cash balances are invested in line with the Treasury Management Strategy, the priority being to protect our investments ahead of making a return.  $\pounds$ 9.46m of reserves were utilised in 2019/20, reducing West Mercia reserve balances as at 31<sup>st</sup> March 2020 to £14.99m. Due to the high level of internal borrowing (£19.0m), as at 31 March 2020 the PCC had only £8.8m invested short-term and during 2019/20 achieved an average return of 0.5%.

#### **Policing Performance**

The West Mercia PCC has set the objectives for West Mercia Police, which are monitored under a Performance Framework as shown in diagram 3.

#### Diagram 3.

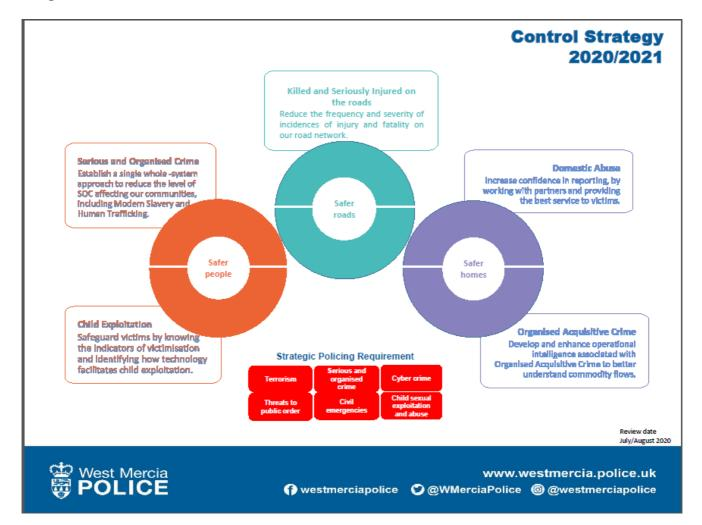


As an integral part of the performance framework day to day performance is monitored through the performance dashboard on the force intranet, which is updated daily across a range of crime areas. The information provided by the dashboard is used to take corrective action to address emerging issues and adverse trends.

Daily policing is directed by the Chief Constable, which is informed by the Police and Crime Plan and the Strategic Assessment. The latter is an assessment of the highest risks and harms at national and local level. The Control Strategy is set in response to the threats identified in the Strategic Assessment. It is a framework used by operational officers for decision making and allocating resources.

Diagram 4 shows the Control Strategy that is in place following the termination of the Alliance.

#### Diagram 4.



The West Mercia Board is focussing on a number of key themes based on the HSE stress management indicators – support, control, role, demand, relationships and change. The work is also aligned to the National Police Wellbeing Service, funded by the HO and overseen by the College of Policing.

The Chief Constable controls specific actions through various policies and procedures, the behaviours of the workforce and culture of the Force are shaped by our values and the national Code of Ethics. We acknowledge that we do not always get it right and that the actions of a few can let down the vast majority of hard working and dedicated people that work to protect people from harm. However, we seek to ensure that high standards of conduct are enforced, the Professional Standards Team seek to proactively address concerns that are raised with them and to ensure that we learn from our experiences. The PCC and his office also hold the Chief Constable to account and any arising issues may also be investigated and reported through these channels.

Table 6 is a summary of our performance for 2019/20 against the various categories of crime. In 2019/20 total recorded crime increased by 1% compared to 2018/19. The increase

follows a national trend and reflects a continued focus by all forces on the quality of crime recording, as well as specific activity to encourage victims of domestic abuse and sexual offences to come forward and report crimes to the police. In terms of safety on our roads 2019/20 saw a decrease in the number of fatalities, with 44 road deaths compared to 51 in 2018/19. As at 31 March 2020 user satisfaction stood at 80.2%, which is greater than 77.9% recorded at 31 March 2019.

Table 6. Policing perfor	mance 2019/20
--------------------------	---------------

	Volume	Compared to 4 Year Trend	Compared to 2018/19
Violent Against the Person with Injury	11,124	+7%	+10%
Violent Against the Person without Injury	23,217	+18%	+12%
Rape	1,218	+2%	-6%
Other Sexual Offences	2,162	-1%	-4%
Personal Robbery	593	+11%	+7%
Business Robbery	59	-11%	-26%
Domestic Burglary	2,725	-10%	-11%
Burglary – Business & Community	3,860	-16%	-13%
Vehicle Offences	5,283	-7%	-9%
Bicycle Theft	824	-21%	-27%
Theft from person	730	-4%	-13%
Shoplifting	7,613	+3%	-2%
All other theft offences	7,972	-9%	-11%
Criminal Damage and Arson	9,590	-5%	-6%
Other Crimes against Society	10,052	+9%	+14%
Total Recorded Crime	87,032	+3%	+1%
Anti-Social Behaviour	38,859	-11%	-11%

#### Value for Money

Both the PCC and Chief Constable have a duty to provide efficient and effective policing at an affordable cost. Her Majesty's Inspectorate of Constabulary and Fire & Rescue Services (HMICFRS) provides an annual independent thematic inspection and assessment of the force's performance in terms of its effectiveness, efficiency and legitimacy. Assessments were conducted during 2019/20, and covered the 3 specific areas:

- Effectiveness how effective are the force at keeping people safe and reducing crime;
- Efficiency does the force provide value for money;
- Legitimacy treating people with fairness and respect.

The results of the assessments have not yet been published for West Mercia, however full details of the previous HMICFRS inspection reports for West Mercia can be found at:www.justiceinspectorates.gov.uk/hmicfrs/peel-assessments/peel-2019/west-mercia/

The 2018/19 assessment rated the force as follows:

- Effectiveness Requires Improvement
- Efficiency Requires Improvement
- Legitimacy Requires Improvement

The inspectors highlighted a number of key areas where the force needs to do more to better protect the public and provide a more effective service, however there was also recognition

of the many aspects where the force has improved and of the hard work and dedication of the workforce. In the majority of cases the inspection reports identify a number of areas for improvement. In response, the force has developed an action plan to deliver the required improvements, achieved through core groups of senior officers, police staff, and with PCC representation which is overseen by chief officers.

To achieve the challenging savings targets, West Mercia has already implemented structural changes particularly across back-office functions and also implemented a new policing model in April 2018 to ensure greater levels of protection from harm, by more closely matching resources to demand for services. Further refinements to the policing model including the break out of local policing from the Alliance in April 2019 were commenced during 2018/19, bringing local policing under the direct control of West Mercia based command to bring further efficiencies and make the service more effective. Other main areas of transformation are across ICT with the need to update and deliver a modern, flexible and robust ICT infrastructure to support new and compliant information and communication technologies that will accommodate the new ways of working within West Mercia Police beyond October 2019. This will include the implementation of SAAB Safe in our new OCC which remains a priority, and the further development of Athena.

Throughout 2019/20, the Transformation Board, chaired by the Transformation Director and attended by Chief Officers, programme managers and representatives from across the force and PCC meet monthly to review progress and agree priorities and actions on the key transformation project areas. It oversees the delivery of appropriate outcomes to achieve strategic objectives and to monitor the benefits realisation. The realised benefits from the transformation programme in terms of efficiency and the generation of savings are being monitored as the work develops, as they form a significant proportion of the financial savings targets within the Medium Term Financial Plan and are critical to the future financial sustainability and efficiency of the force.

During 2019/20 West Mercia continued its joint operation with other public sector organisations in the region to collaborate on the provision of estates services through Place Partnership Limited (PPL). The PCC is responsible for setting the estates strategy for West Mercia Police, but this is managed on a daily basis by PPL, with the aim of providing economic and regeneration benefits. The PCC is committed to identifying options and opportunities for sharing, investing and updating the estate especially where it can deliver more effective policing and enhance the collaboration between emergency services. This will be part of a longer term strategy to ensure the force remains efficient and effective in protecting people from harm and in creating a safer West Mercia.

During 2019/20, the use of Athena, which is the main police collaboration ICT system has continued to embed across the Force, although this has proved challenging. The ICT challenges are significant and form part of the main transformation programme, these include the upgrade of infrastructure and existing systems, in addition to implementing new systems which should deliver operational and financial benefits in the medium term.

Our workforce is essential in delivering West Mercia's vision, and in recognition of this, and to address some of the issues raised in recent staff surveys, a West Mercia Health and Wellbeing Board has met. The West Mercia Board is focussing on a number of key themes based on the HSE stress management indicators – support, control, role, demand, relationships and change. The work is also aligned to the National Police Wellbeing Service, funded by the HO and overseen by the College of Policing.

#### The Medium Term Financial Plan

Setting the budget and precept proposal is one of the key responsibilities of the West Mercia PCC under the Police Reform and Social Responsibility Act 2011 and one of the most important decisions that he has to make.

In setting the 2020/21 budget the PCC has regard to:

- National targets and objectives including the Strategic Policing Requirement;
- The priorities within the police and crime plan and any likely changes to these for 2020/21;
- The outcome of public consultation;
- The plans and policies of other partner agencies relating to community safety and crime reduction;
- The policy of the Government on public spending as set out by the chancellor, and more specifically in accordance with the final financial settlement for 2020/21, received in January 2020, which gave additional funding and increased precept flexibility in 2020/21;
- The medium term financial obligations;
- Prudent use of the financial reserves;
- The constant drive for continuous improvement and value for money; and
- The development of future collaborative arrangements and the risks involved.

The PCC agreed a 2020/21 net revenue budget of £235.805m which includes the use of £2.784m of reserves resulting in a budget requirement of £233.021m. The budget is funded by £130.718m of government funding, which has increased by £8.269m compared to 2019/20. The remaining funding, £102.303m, comes from the council tax through the precept, which was increased by 3.94% in 2020/21.

The PCC has driven reform within West Mercia. He has prioritised the best use of the funds available to him and focused on implementing efficiency programmes and productivity gains. It should be noted that during the period of the previous and current Comprehensive Spending Reviews, West Mercia has implemented efficiencies of £80m, in addition to a further savings target of £5.284m in 2020/21. During this period, the nature of crime and its consequential demands have changed significantly, and a series of unavoidable and increased inflationary pressures have also emerged, notably pay and price inflation.

In setting the 2020/21 budget, the PCC recognised the unavoidable pressures policing faces. These included pay and price increases at 2.5%, in addition to other general inflationary pressures, but with no additional central funding made available to finance the increased costs in the final settlement. Other unavoidable cost pressures have also arisen due to statutory changes and those from changes in legislation, including the Policing and Crime Act 2017 and the cost and financing of police pensions as a result of a recent revaluation exercise. These unavoidable spend pressures are significant and may prove even more challenging to address in future, given the further pressure of both changing and growing demand for police services.

The final funding settlement received in January 2020 included increased flexibility for PCC's around precept setting of up to £10 on a band D property. Additionally, the central government grant was confirmed at a higher level than expected, in part to reflect the

increased costs of police pensions, but also as part of the drive to recruit nationally another 20,000 police officers in the medium term.

The 2020/21 budget, the Medium Term Capital Programme and the Medium Term Financial Plan address the challenges whilst keeping council tax increases in West Mercia to a minimum. With the new flexibility, the police precept for West Mercia was increased by 3.94% in 2020/21 which is equivalent to £8.54 per band D property.

The PCC has set his vision to use the police estate to improve collaboration and drive efficiency. A programme of investment is in place to deliver a fit for purpose estate that fully supports modern operational and local policing. The Estates Strategy supported by the Estates Delivery Plan will detail the approach to this up to 2021 and beyond. This work will continue to generate both revenue savings and capital receipts within 2020/21. Given the PCC's priorities, the increasing pressures and the opportunities for reform, West Mercia faces a savings target of £9.858m in the medium term, whilst at the same time the PCC needs to ensure that policing arrangements continue to be fit for purpose. Policing therefore must continue to be both efficient and effective, address changes in demand and meet public expectations.

He therefore intends to:

#### Put Victims and Survivors First

- Continue to improve the Victims Advice Helpline, the new system to ensure faster and more effective access to support for victims of crime. This has already delivered a more seamless integration between the police and third sector partners.
- Implement a national pilot project with partners in Worcestershire to prevent domestic violence by educating offenders in April 2020 (the Drive Project)
- Expand Smartwater initiatives throughout West Mercia to prevent revictimisation and reassure communities.
- Undertake a review and redesign of Domestic Abuse and Sexual Violence Services

#### Build a More Secure West Mercia

- Increase West Mercia's establishment officers to 2,238, to improve community visibility and responses to crime.
- Support the implementation of the new Emergency Services Network at a local level, while maintaining the existing Airwaves system as necessary
- Improve collaboration with public bodies through initiatives to share facilities, information and services
- Develop closer working relationships with the two Fire and Rescue Services in West Mercia to deliver more effective, efficient services to communities.
- Ensure full and continued implementation of West Mercia's new policing model
- Work with partners to develop further specialist policing capabilities to ensure the best possible services to communities

The Group and Police and Crime Commissioner for West Mercia Statement of Accounts 2019/20

#### Narrative Report

• Work with local partners to improve prevention, diversionary and early intervention work to reduce demand and prevent harm.

#### **Reform West Mercia**

- Investing in the police estate, including new, fit-for-purpose sites in Hereford, Redditch and Shrewsbury delivered in partnership with other local agencies, as well as making necessary improvements to police headquarters
- Undertake 'One Place' reviews with local partners to encourage further shared use of facilities
- Undertake continuous review of the management of police estates, to ensure maximum efficiency
- Improve efficiency and services to the community through the implementation of new ICT systems such as SAAB Safe and telephony systems. Invest in a modern ICT infrastructure and network to enable further efficiencies in the force
- Implement the recommendation of the Services to Policing Review, to ensure frontline officers and staff get the support they need, when they need it
- Implement new arrangements for policing and support services which put the residents of West Mercia first following the withdrawal of West Mercia from the existing strategic alliance arrangement with Warwickshire

#### **Reassure West Mercia's Communities**

- Continue to support community projects to raise awareness in schools and protect children against cybercrime and C.S.E
- Deliver improvement in road safety, including new campaigns with partners and a further £840,000 investments in new community initiatives in 2020/21.
- Maintain new, effective mechanisms to measure public confidence in policing at a local policing area level.

#### **Environmental Scanning**

A review of challenges the force and wider public services are likely to face over the next five years has been undertaken. The force will remain mindful of these in setting its strategy to ensure it is able to provide effective policing services in the medium term. The detail is shown below and the challenges have been prioritised, in terms of the impact and uncertainty:

So	cial Challenges	Impact	Uncertainty
1	Increasing demand for high-tech investigative capacity and capability in an increasingly connected society	High	Low
2	Increasing demand from reducing social, personal and financial means, including support to the most vulnerable members of society	High	Low
3	Increasing demand to meet expectations for greater automation and public access through fit for purpose ICT solutions	High	High
Ра	rtner Challenges		
4	Increasing demand on policing as a first resort as funding cuts deepen across partners	High	Medium
5	Increasing demand to exploit opportunities to share assets and provide single operating models with partners (blue light and public sector)	High	Medium
6	Increasing demand from changes in partners' working practices and strategies	High	Medium
Ро	licing Challenges		
7	Increasing demand from increasing and more sophisticated crime and disorder	High	Low
8	Increasing demand to collect, manage and exploit often extensive volumes of data for both business and crime management purposes in ways that are legal, legitimate and proven to work	High	High
9	Increasing demand to respond to societal and cultural change to review and transform our business to continue to protect people from harm.	High	High

#### UK exit from the European Union (non-adjusting event)

The UK left the EU on 31<sup>st</sup> January 2020 entering a transition period that is planned to end on 31<sup>st</sup> December 2020. This decision may have an impact on our future accounting assumptions and estimates and we will keep up to date with the situation as it unfolds and as information is available to ensure that this is considered in future years. Areas that may be affected are:

- Future levels of Government support / funding;
- The potential for an economic downturn / recession and impact on service provision / finances;
- Impact on interest rates and investment income;
- Potential impact on property valuations and the Pension Funds.

#### The Statement of Accounts

It is the purpose of the statement of accounts (the Accounts), consisting of the financial statements and notes to the accounts, to demonstrate that the Group, consisting of the PCC and the Chief Constable has accounted for public money properly and been economical, efficient and effective in the use of that public money. To better understand the financial statements it is important to understand the arrangements that govern the PCC and Chief Constable and the relationship between them.

The treatment of transactions (income and expenditure) and balances (assets, liabilities and reserves) in the PCC's and Chief Constable's Accounts under the Group arrangement is explained in Note 3, 'Critical Judgements in Applying Accounting Policies'. The PCC and Chief Constable are classified as a group arrangement under accounting standards, the Chief Constable being a subsidiary of the PCC. The specific accounting treatment takes into account the substance of the arrangements for governing the two entities and recognises the formal stage 2 transfer of responsibilities from the PCC to the Chief Constable that took place on 1 April 2014

A summary of these arrangements was set out earlier in this report. The Accounts reflect current legislation and local operating arrangements, where legislation takes precedent over the Code or where the Group position differs from that of the PCC this is explained in the Accounts and the notes. The following is an explanation of the contents of the Accounts and the main financial statements, their purpose and relationship between them.

They comprise:

- The **Statement of Accounting Policies**, which sets out the accounting policies adopted by the Group and the PCC and explains the basis on which the financial transactions are presented;
- The **Statement of Responsibilities** for the Accounts, which sets out the responsibilities of both the PCC and the responsible Chief Finance Officer for the preparation of the Accounts;

- Auditor's Report gives the auditor's opinion of the financial statements and of the Group's arrangements for securing economy, efficiency and effectiveness in the use of resources;
- The Comprehensive Income & Expenditure Statement (CIES) is a summary of the income and expenditure received and used to provide services during the year and shows how the PCC has funded the cost of net expenditure incurred at the request of the Chief Constable by an intra-group transfer. The surplus or deficit on the provision of services line flows into the MIRS to be transferred into the balance sheet as explained below;
- The Movement in Reserves Statement (MIRS) shows the movement in the year on the different reserves held by the Group and the PCC. A further analysis and explanation of the purpose for which these unusable reserves are held can be found at Note 10. The Surplus or (Deficit) on the Provision of Services line shows the true economic cost of providing the Group's services, more details of which are shown in the CIES. This is different to the statutory amounts that can be charged against the police fund and taxation, whereas the net increase before transfers to earmarked reserves is the sum after adjustment for the entries required to comply with accounting standards, Note 8 provides detailed analysis of the adjustments contained in the MIRS;
- The **Balance Sheet**, which shows the value as at the 31 March 2020 of the assets and liabilities recognised by the Group and PCC. The net assets (assets less liabilities) are matched by the usable and unusable reserves, which hold the transfers from the CIES, which have moved through the MIRS;
- The **Cash Flow Statement**, which summarises the inflows and outflows of cash arising from transactions with third parties for revenue and capital purposes;
- Notes to the Accounts, these comprise a detailed analysis of the summarised financial information in the Core Financial Statements, including the Expenditure and Funding Analysis (Note 1);
- **Police Officer Pension Fund Account** This identifies the payments in and out of the Police Officers Pension Fund Account for the year;
- The Annual Governance Statement This section describes how the PCC conducts business in accordance with proper standards and presents the findings from the annual review of the effectiveness of systems of internal control. The Annual Governance Statement does not form part of the Accounts but is included here for reporting purposes.

The Group and PCC Accounts should be read alongside the Chief Constable's Accounts, which can be found as follows: https://www.westmercia.police.uk/article/2065/What-we-spend-and-how-we-spend-it

The following figures reported in the Accounts are of note:

The CIES shows a deficit on the provision of services of £115.7m. The deficit is arrived at after accounting for costs and income in line with the Group's accounting policies and recognised accounting conventions, which is different to the statutory basis used to identify the net expenditure to be funded from local taxation in the form of the Council Tax. For example, proper accounting practice requires the full cost of future pension liabilities to be recognised in the Accounts and is a significant part of the deficit on the Group's CIES.

The financial standing of the Group needs to be viewed from the perspective of the movement in the Police Fund, as set out in the MIRS, which reconciles the CIES to the statutory basis for determining taxation.

#### **Pensions Liabilities**

In accordance with International Accounting Standard (IAS) 19, the cost of employment and post-employment liabilities is shown in the Group's Accounts. The Group maintains a negative pensions reserve to match the estimated liability in relation to Police Officers, Police Staff and Police Community Support Officers' retirement benefits, which at the 31 March 2020 is £2,604.1m (PCC element of £8.0m). However, in considering the impact that this has on the financial position of the PCC it must be remembered that:

- Police Staff (including YJS employees) and Police Community Support Officers are entitled to join the Local Government Pension Scheme (LGPS), which is a funded scheme. The liability will be funded by future planned increases in both the employee and employer contributions;
- The Police Pension Scheme, under the current arrangements, is funded partly by police officer and employer contributions. If there is insufficient money in the Pension Fund Account to meet all expenditure commitments in any particular year the Home Office will fund the deficit;
- The Police Pension Scheme and LGPS have been subject to reform and both are now career average (CARE) schemes. Therefore the future benefit structures, as well as the level of contributions, will change.

Further information about the IAS 19 liability can be found under Note 36, and information about the Police Pensions Fund Account can be found on page 107.

### Statement of Accounting Policies for the Group and the PCC

#### i. General Principles

The Statement of Accounts summarises the Group's and the PCC's transactions for the 2019/20 financial year and its position at the year-end. The accounting policies are the specific principles, bases, conventions, rules and practices applied by the Group and the PCC when preparing and presenting the financial statements. The Group and the PCC are required to prepare an annual Statement of Accounts by the Accounts and Audit Regulations 2015, which must be prepared in accordance with proper accounting practices. These practices primarily comprise the Code of Practice on Local Authority Accounting in the United Kingdom 2019/20 supported by International Financial Reporting Standards (IFRS).

The accounting convention adopted is principally historical cost, modified by the revaluation of certain categories of non-current assets and financial instruments. The principal accounting policies have been applied consistently throughout the year.

#### ii. Changes in Accounting Policies

Changes in accounting policies are only made when required by proper accounting practices or the change provides more reliable or relevant information about the effects of transactions, other events and conditions in the Group's financial position or financial performance. Where a change is made, it is applied retrospectively (unless stated otherwise) by adjusting opening balances and comparative amounts for the prior period as if the new policy had always been applied. No changes have been made to the Group's accounting policies in 2019/20.

#### iii. Income and Cost Recognition and Intra-group Adjustment

The PCC is responsible for the Police Fund into which all income is received including the main funding streams of Police Grant, Revenue Support Grant and Council Tax as well as income from charges and from which all costs are met. The Police Fund is held in a single bank account: the Chief Constable does not have a separate bank account into which money can be received or from which payments can be made.

The Chief Constable's Accounts show the cost of undertaking day to day operational policing under the direction and control of the Chief Constable. Expenditure shown in the CIES include the salaries of police officers, PCSOs and police staff as well as the cost of purchases. In addition, a charge is shown for the Chief Constable's use of assets, which are strategically controlled by the PCC. The capital charge is equal to depreciation of property, plant and equipment and amortisation of intangible assets plus any charge for impairment through obsolescence or physical damage. To fund the operational expenditure, the Chief Constable's Accounts show income by way of funding or financial guarantee provided by the PCC to the Chief Constable. This treatment forms the basis of the intra-group adjustment between the Accounts of the PCC and the Chief Constable. However, because the Chief Constable does not have a bank account there is no actual transfer of cash between the PCC and the Chief Constable.

The cost of post employment benefits accrued by serving and ex-police officers and police staff and the cost of accrued absences is also shown in the Chief Constable's Accounts.

#### iv. Accruals of Income and Expenditure

Activity is accounted for in the year that it takes place, not simply when cash payments are made or received. In particular:

- Revenue from contracts with service recipients, whether for services or the provision of goods, is recognised when (or as) the goods or services are transferred to the service recipient in accordance with the performance obligations in the contract;
- Supplies are recorded as expenditure when they are consumed. Where there is a gap between the date supplies are received and their consumption they are carried as inventories on the Balance Sheet;
- Expenses in relation to services received (including services provided by police officers, police staff and PCSOs) are recorded as expenditure when the services are received rather than when payments are made;
- Interest receivable on investments and payable on borrowings is accounted for respectively as income and expenditure on the basis of the effective interest rate for the relevant financial instrument rather than the cash flows fixed or determined by the contract;
- Where revenue and expenditure have been recognised but cash has not been received or paid, a debtor or creditor for the relevant amount is recorded in the Balance Sheet. Where debts may not be settled, the balance of debtors is written down and a charge made to revenue for the income that might not be collected;
- Manual accruals of revenue or expenditure are not made where the value of the item is less than £1,000.

#### v. Cash and Cash Equivalents

Cash is represented by cash in hand and deposits with financial institutions repayable without penalty on notice of not more than 24 hours. Cash equivalents are investments that mature in no more than three months from the date of acquisition and that are readily convertible to known amounts of cash with insignificant risk of change in value.

In the Cash Flow Statement, cash and cash equivalents are shown net of bank overdrafts that are repayable on demand and form an integral part of the Group's cash management.

#### vi. Charges to Revenue for Non-Current Assets

Services are debited with the following amounts to record the cost of holding non-current assets during the year:

- Depreciation attributable to the assets used by the relevant service.
- Revaluation and impairment losses on assets used by the service where there are no accumulated gains in the Revaluation Reserve against which the losses can be written off.

• Amortisation of intangible non-current assets attributable to the service.

The Group is not required to raise council tax to fund depreciation, revaluation and impairment losses or amortisations. However, it is required to make an annual contribution from revenue towards the reduction in its overall borrowing requirement equal to an amount calculated on a prudent basis determined by the Group in accordance with statutory guidance. Depreciation, revaluation and impairment losses and amortisations are therefore replaced by the contribution in the Police Fund Balance (Minimum Revenue Provision), by way of an adjusting transaction with the Capital Adjustment Account in the MIRS for the difference between the two. Further information can be found in the Treasury Management Strategy available on the PCC's website.

#### vii. Employee Benefits

#### Benefits Payable during Employment

Short-term employee benefits are those due to be settled wholly within 12 months of the year-end. They include such benefits as wages and salaries, paid annual leave, rest days, toil, paid sick leave and non-monetary benefits (e.g. cars) for current employees and are recognised as an expense for services in the year in which employees render service to the Group. An accrual is made for the cost of holiday entitlements (or any form of leave, e.g. time off in lieu) earned by employees but not taken before the year-end which employees can carry forward into the next financial year. The accrual is made at the salary rates applicable at the start of the following accounting year, being the period in which the employee takes the benefit. The accrual is charged to the Surplus or Deficit on the Provision of Services, but then reversed out through the MIRS so that holiday benefits are charged to revenue in the financial year in which the holiday absence occurs. The accumulated cost is carried to the Chief Constable's Balance Sheet where it is held as a liability and is matched by an unusable reserve.

#### **Termination Benefits**

This policy only applies to members of police staff, including PCSOs.

Termination benefits are amounts payable to employees as a result of a decision by the PCC or the Chief Constable to terminate their employment before the normal retirement date or an employee's decision to accept voluntary redundancy and are charged on an accruals basis to the Cost of Services in the CIES at the earlier of when the employer can no longer withdraw the offer of those benefits or when the employer recognises costs for a restructuring.

Where termination benefits involve the enhancement of pensions, statutory provisions require the Police Fund Balance to be charged with the amount payable by the Group to the pension fund or pensioner in the year, not the amount calculated according to the relevant accounting standards. In the MIRS, appropriations are required to and from the Pensions Reserve to remove the notional debits and credits for pension enhancement termination benefits and replace them with debits for the cash paid to the pension fund and pensioners and any such amounts payable but unpaid at the year end.

#### Post-Employment Benefits

Police officers and police staff, including PCSOs have the option of belonging to one of two separate pension schemes relevant to them:

- Police Pension Scheme (PPS) for Police Officers.
- Local Government Pensions Scheme (LGPS) for Police Staff administered by Worcestershire County Council.

Both schemes provide index-linked defined benefits to members (retirement lump sums and pensions) earned as employees work for the Group and determined by the individuals' pensionable pay and pensionable service.

The LGPS and the PPS are accounted for as defined benefits schemes as follows:

- the liabilities of the pension fund attributable to the Group are included in the Balance Sheet on an actuarial basis using the projected unit method – i.e. an assessment of the future payments that will be made in relation to retirement benefits earned to date by employees, based on assumptions about mortality rates, employee turnover rates, etc, and projections of anticipated earnings for current employees.
- International Accounting Standard (IAS) 19 requires the nominal discount rate to be set by reference to market yields on high quality corporate bonds or where there is no deep market in such bonds then by reference to government bonds.
- the PPS liabilities are discounted using the nominal discount rate based on government bond yield of appropriate duration plus an additional margin and the LGPS liabilities are discounted to their value at current prices, using a discount rate based on corporate bond yields at 31 March 2020.
- the discount rates used by the actuaries and other principal assumptions are set out in Note 36.
- the assets of the LGPS fund attributable to the Group are included in the Balance Sheet at their fair value:
  - quoted securities current bid price
  - unquoted securities professional estimate
  - unitised securities current bid price
  - property market value

The change in the net pensions liability is analysed into the following components:

- Current service cost the increase in liabilities as a result of years of service earned in the current year – allocated in the CIES to the services for which the employees worked.
- **Past service cost** the increase in liabilities arising from current year decisions whose effect relates to years of service earned in earlier years debited to the

Surplus or Deficit on the Provision of Services in the CIES as part of Non Distributed Costs.

Net interest on the net defined benefit liability i.e. net interest expense for the Group – the change during the period in the net defined benefit liability that arises from the passage of time charged to the Financing and Investment Income and Expenditure line of the CIES – this is calculated by applying the discount rate used to measure the defined benefit obligation at the beginning of the period to the net defined benefit liability at the end of the period – taking into account any changes in the net defined benefit liability during the period as a result of contribution and benefit payments.

#### • Re-measurements comprising:

- the return on plan assets – excluding amounts included in net interest on the net defined benefit liability – charged to the Pensions Reserve as Other Comprehensive Income and Expenditure

- actuarial gains and losses – changes in the net pensions liability that arise because events have not coincided with assumptions made at the last actuarial valuation or because the actuaries have updated their assumptions – charged to the Pensions Reserve as Other Comprehensive Income and Expenditure

• **Contributions paid to the pension fund** – cash paid as employer's contributions to the pension fund in settlement of liabilities; not accounted for as an expense.

In relation to retirement benefits, statutory provisions require the Police Fund Balance to be charged with the amount payable by the Group to the pension fund or directly to pensioners in the year, not the amount calculated according to the relevant accounting standards. In the MIRS this means that there are appropriations to and from the Pensions Reserve to remove the notional debits and credits for retirement benefits and replace them with debits for the cash paid to the pension fund and pensioners and any such amounts payable but unpaid at the year end. The negative balance that arises on the Pensions Reserve thereby measures the beneficial impact to the Police Fund of being required to account for retirement benefits on the basis of cash flows rather than as benefits are earned by employees.

A difference between the two schemes is that the PPS is an unfunded, defined benefit, final salary scheme, whereas the LGPS is a funded, defined benefit scheme. As the PPS is unfunded there are no investment assets built up to meet the pensions liabilities and cash has to be generated to meet the actual pensions payments as they eventually fall due. This is further explained in the notes to the Police Pension Fund Account on page 108.

It should be noted that the Group has not exercised powers to make discretionary awards of retirement benefits in the event of early retirements. The approach set out in the joint Government Actuary's Department (GAD)-CIPFA paper "Assessment of Pension Liabilities Disclosures" as realised in the GAD model has been followed in order to satisfy the disclosure requirements of the Code.

The Group has powers to make awards to Police Officers who have ceased to be members of the police force and are permanently disabled as a result of an injury received without

his/her own default in the execution of his/her duty. These payments are made in accordance with the Police (Injury Benefit) Regulations 2006.

#### viii. Fair Value Measurement

The Group measure some of its non-financial assets such as surplus assets and investment properties and some of its financial instruments such as loans at fair value at each reporting date. Fair value is the price that would be received to sell an asset or paid to transfer a liability in an orderly transaction between market participants at the measurement date. The fair value measurement assumes that the transaction to sell the asset or transfer the liability takes place either:

- a) In the principal market for the asset or liability; or
- b) In the absence of a principal market, in the most advantageous market for the asset or liability.

The Group measures the fair value of an asset or liability using the assumptions that market participants would use when pricing the asset or liability, assuming that market participants act in their economic best interest.

When measuring the fair value of a non-financial asset, the Group takes into account a market participant's ability to generate economic benefits by using the asset in its highest and best use or by selling it to another market participant that would use the asset in its highest and best use.

The Group uses valuation techniques that are appropriate in the circumstances and for which sufficient data is available, maximising the use of relevant observable inputs and minimising the use of unobservable inputs.

Inputs to the valuation techniques in respect of assets and liabilities for which fair value is measured or disclosed in the financial statements are categorised within the fair value hierarchy, as follows:

- Level 1 quoted prices (unadjusted) in active markets for identical assets or liabilities that the Group can access at the measurement date;
- Level 2 inputs other than quoted prices included within Level 1 that are observable for the asset or liability, either directly or indirectly;
- Level 3 unobservable inputs for the asset or liability.

#### ix. Financial Instruments

#### Financial Liabilities

Financial liabilities are recognised on the Balance Sheet when the Group becomes a party to the contractual provisions of a financial instrument and are initially measured at fair value and are carried at their amortised cost. Annual charges to the Financing and Investment Income and Expenditure line in the CIES for interest payable are based on the carrying amount of the liability, multiplied by the effective rate of interest for the instrument. The effective interest rate is the rate that exactly discounts estimated future cash payments over the life of the instrument to the amount at which it was originally recognised.

For the straightforward borrowings that the Group has, this means that the amount presented in the Balance Sheet is the outstanding principal repayable (plus accrued interest); and interest charged to the CIES is the amount payable for the year according to the loan agreement.

The Group has not entered into the repurchase or early settlement of borrowing.

#### Financial Assets

Financial assets are classified based on a classification and measurement approach that reflects the business model for holding the financial assets and their cashflow characteristics. There are three main classes of financial assets measured at:

- Amortised cost these are recognised on the Balance Sheet when the Group becomes a party to the contractual provisions of a financial instrument and are initially measured at fair value. They are subsequently measured at their amortised cost. Annual credits to the Financing and Investment Income and Expenditure line in the CIES for interest receivable are based on the carrying amount of the asset multiplied by the effective rate of interest for the instrument. For most of the financial assets held by the Group, this means that the amount presented in the Balance Sheet is the outstanding principal receivable (plus accrued interest) and interest credited to the CIES is the amount receivable for the year in the loan agreement;
- fair value through profit or loss (FVPL) these are recognised on the Balance Sheet when the Group becomes a party to the contractual provisions of a financial instrument and are initially measured and carried at fair value. Fair value gains and losses are recognised as they arrive in the Surplus or Deficit on the Provision of Services. The techniques for fair value measurements are set out in Accounting Policy viii. Any gains or losses that arise on the derecognition of the asset are credited or debited to the Financing and Investment Income and Expenditure line in the CIES; and
- fair value through other comprehensive income (FVOCI) not applicable for the Group.

#### x. Government Grants and Contributions

Whether paid on account, by instalments or in arrears, government grants and third party contributions and donations are recognised as due to the Group when there is reasonable assurance that:

- the Group will comply with the conditions attached to the payments, and
- the grants or contributions will be received.

Amounts recognised as due to the Group are not credited to the CIES until conditions attached to the grant or contribution have been satisfied. Conditions are stipulations that specify that the future economic benefits or service potential embodied in the asset acquired using the grant or contribution are required to be consumed by the recipient as specified, the grant conditions must be adhered to and specific outputs, or future economic benefits or service potential delivered, otherwise the grant sum, must be returned to the transferor.

Monies advanced as grants and contributions for which conditions have not been satisfied are carried in the Balance Sheet as creditors. When conditions are satisfied, the grant or contribution is credited to the relevant service line (attributable revenue grants and all capital grants) in the CIES.

Where capital grants are credited to the CIES, they are reversed out of the General Fund Balance in the MIRS. Where the grant has yet to be used to finance capital expenditure, it is posted to the Capital Grants Unapplied Reserve. Where it has been applied, it is posted to the Capital Adjustment Account. Amounts in the Capital Grants Unapplied Reserve are transferred to the Capital Adjustment Account once they have been applied to fund capital expenditure.

#### xi. Intangible Assets

Expenditure on non-monetary assets that do not have physical substance but are controlled by the Group as a result of past events (e.g. software licences) is capitalised when it is expected that future economic benefits or service potential will flow from the intangible asset to the Group.

Internally generated assets are capitalised where it is demonstrable that the project is technically feasible and intended to be completed (with adequate resources being available) and the Group will be able to generate future economic benefits or deliver service potential by being able to sell or use the asset. Expenditure is capitalised where it can be measured reliably as attributable to the asset and is restricted to that incurred during the development phase (research expenditure cannot be capitalised). Expenditure on the development of websites is not capitalised if the website is solely or primarily intended to promote or advertise the Group's services.

Intangible assets are measured initially at cost. Amounts are only re-valued where the fair value of the assets held by the Group can be determined by reference to an active market. The depreciable amount of all intangible assets is amortised over their useful lives to the Cost of Services in the CIES. An asset is tested for impairment whenever there is an indication that the asset might be impaired – any losses recognised are posted to the Cost of Services in the CIES. Any gain or loss arising on the disposal or abandonment of an intangible asset is posted to the Other Operating Expenditure line in the CIES.

Where expenditure on intangible assets qualifies as capital expenditure for statutory purposes, amortisation, impairment losses and disposal gains and losses are not permitted to have an impact on the Police Fund Balance. The gains and losses are therefore reversed out of the Police Fund Balance in the MIRS and posted to the Capital Adjustment Account and (for any sale proceeds greater than £10,000) the Capital Receipts Reserve.

#### xii. Inventories and Long-Term Contracts

Inventories are required to be included in the Balance Sheet at the lower of cost or current replacement value. Inventories are valued at actual cost price. They are included on the Balance Sheet as part of Debtors and other current assets as the amount is immaterial.

#### xiii. Investment Property

Investment properties are those that are used solely to earn rentals and/or for capital appreciation. The definition is not met if the property is used in any way to facilitate the delivery of services or production of goods or is held for sale.

Investment properties are measured initially at cost and subsequently at fair value, based on the amount at which the asset could be exchanged between knowledgeable parties at arm's length, that is, the significant observable inputs (Level 2 in the fair value hierarchy). Properties are not depreciated but are re-valued annually according to market conditions at the year-end. Gains and losses on revaluation are posted to the Financing and Investment Income and Expenditure line in the CIES. The same treatment is applied to gains and losses on disposal.

Rentals received in relation to investment properties are credited to the Financing and Investment Income line and result in a gain for the General Fund Balance. However, revaluation and disposal gains and losses are not permitted by statutory arrangements to have an impact on the Police Fund Balance. The gains and losses are therefore reversed out of the Police Fund Balance in the MIRS and posted to the Capital Adjustment Account and (for any sale proceeds greater than £10,000) the Capital Receipts Reserve.

#### xiv. Jointly Controlled Operations and Jointly Controlled Assets

Jointly controlled operations are activities undertaken by the PCC and / or Chief Constable in conjunction with other ventures or organisations that involve the use of the assets and resources of the ventures rather than the establishment of a separate entity. The Group recognises on its Balance Sheet the assets (Property, ICT and Vehicles) that it controls or its share thereof. Joint assets give rise to benefits of the joint ventures. The Group also recognises the liabilities that it incurs. The CIES is debited and credited with the expenditure it incurs and the share of costs incurred or income earned through the joint operation.

The alliance with Warwickshire Police was a jointly controlled operation. The Alliance was primarily a joint venture for operational purposes where each party drew on the pooled resources to deliver services. Assets created or developed as an integral part of the alliance were also shared.

A full explanation of the treatment of transactions and balances under the Alliance has been explained fully in Note 14 to the Accounts 'Pooled Budgets and Joint Operations'.

#### xv. Leases

Leases are classified as finance leases where the terms of the lease transfer substantially all of the risks and rewards incidental to ownership of the property, plant or equipment from the lessor to the lessee. The Group has reviewed its contracts register and has determined that it has no other finance leasing arrangements apart from the joint facility in Bromsgrove (Note 19(i) to the Accounts). All other leases are classified as operating leases.

Where a lease covers both land and buildings, the land and buildings elements are considered separately for classification.

Arrangements that do not have the legal status of a lease but convey a right to use an asset in return for payment are accounted for under this policy where fulfilment of the arrangement is dependent on the use of specific assets.

#### The Group as Lessee (Operating Lease)

Rentals paid under operating leases are charged to the CIES as an expense of the services benefiting from use of the leased property, plant or equipment. Charges are made on a straight-line basis from the commencement of the lease term over the life of the lease; even if this does not match the pattern of payments (e.g. there is a rent free period at the inception of the lease).

#### The Group as Lessor (Operating Lease)

Where the Group grants an operating lease over a property or an item of plant or equipment, the asset is retained in the Balance Sheet. Rental income is credited to the Other Operating Expenditure line in the CIES. Credits are made on a straight-line basis from the commencement of the lease term over the life of the lease, even if this does not match the pattern of payments (e.g., there is a premium paid at the commencement of the lease). Initial direct costs incurred in negotiating and arranging the lease are added to the carrying amount of the relevant asset and charged as an expense over the lease term on the same basis as rental income.

## The Group as Lessor (Finance Lease)

Where the PCC grants a finance lease over a property, the relevant asset is written out of the Balance Sheet as a disposal. At the commencement of the lease, the carrying amount of the asset in the Balance Sheet (Property, Plant and Equipment) is written off to the Other Operating Expenditure line in the CIES as part of the gain or loss on disposal. A gain, representing the PCC's net investment in the lease, is credited to the same line in the CIES as part of the gain or loss on disposal (i.e. netted off against the carrying value of the asset at the time of disposal), matched by a lease (long-term debtor) asset in the Balance Sheet. Lease rentals receivable are apportioned between:

- a charge for the acquisition of the interest in the property applied to write down the lease debtor (together with any premiums received); and
- finance income (credited to the Financing and Investment Income and Expenditure line in the CIES).

The gain credited to the CIES on disposal is not permitted by statute to increase the General Fund Balance and is required to be treated as a capital receipt. Where a premium has been received, this is posted out of the General Fund Balance to the capital receipts reserve in the MIRS. Where the amount due in relation to the lease asset is to be settled by the payment of rentals in future financial years, this is posted out of the General Fund Balance to the Deferred Capital Receipts in the MIRS. When the future rentals are received, the element for the capital receipt for the disposal of the asset is used to write down the lease debtor. At this point the deferred capital receipts are transferred to the Capital Receipts Reserve. The written-off value of disposals is not a charge against council tax, as the cost of non-current assets is fully provided for under separate arrangements for capital financing. Amounts are therefore appropriated to the Capital Adjustment Account from the General Fund Balance in the MIRS.

#### xvi. Segmental Analysis

Income and Expenditure is reported in the CIES on the basis of the Group's organisational structure. This requirement arose from CIPFA's "Telling the Story" review that revised the presentation of Public Sector financial statements so that the CIES reflects the way that organisation's operate and manage services. The Group monitors and manages its financial performance on the basis of three segments to reflect its distinct service areas. These three segments are: Policing Services, Police and Crime Commissioner and Youth Justice Service. The costs of overheads and support services are charged to each segment on the same basis as they are reported in the financial performance reports. That is, the costs fall in the segment that is responsible for the support service and that directly monitors and manages that service.

The Expenditure and Funding Analysis (EFA) emanated from the Telling the Story review and brings together local authority performance reported on the basis of expenditure measured under proper accounting practices (including depreciation and the value of pension benefits earned by the employees) with statutorily defined charges to the Police Fund. The EFA reconciles the net expenditure chargeable to council tax to the CIES, analysed by service segment and thereby provides a direct link between the CIES and the budget ie the Police Fund.

## xvii. Prior Year Adjustments

Prior year adjustments may arise as a result of a change in accounting policies or to correct a material error. Changes are applied retrospectively (unless otherwise stated) by adjusting opening balances and comparative amounts for the prior period as if the new policy had always been applied. A prior year adjustment is required to demonstrate the impact on the CIES of the changes emanating from the CIPFA Telling the Story review, replacing the SeRCOP analysis with a segmental analysis.

#### xviii.Property, Plant and Equipment

Assets that have physical substance and are held for use in the production or supply of goods or services, for rental to others, or for administrative purposes and expected to be used during more than one financial year are classified as Property, Plant and Equipment (PPE).

#### Recognition

Expenditure on the acquisition, creation or enhancement of PPE is capitalised on an accruals basis, provided that it is probable that the future economic benefits or service potential associated with the item will flow to the Group and the cost of the item can be measured reliably. Expenditure that maintains but does not add to an asset's potential to deliver future economic benefits or service potential (i.e. repairs and maintenance) is charged as an expense when it is incurred.

#### Measurement

Assets are initially measured at cost, comprising:

• the purchase price;

 any costs attributable to bringing the asset to the location and condition necessary for it to be capable of operating in the manner intended by management.

The cost of assets acquired other than by purchase is deemed to be its fair value; the Group has not acquired any asset via an exchange. The Group received donated assets amounting to £0.593m from the PCC for Warwickshire during the year (including £0.576m relating to the Telephony system), as explained in Notes 20 and 23.

Assets are then carried in the Balance Sheet using the following measurement bases:

- Assets Under Construction historical cost;
- Operational property fair value, determined as the amount that would be paid for the asset in its existing use (Existing Use Value – EUV);
- Where non-property assets that have short useful lives and / or low values, historical cost basis is used as a proxy for fair value.

Assets included in the Balance Sheet at fair value are re-valued sufficiently regularly to ensure that their carrying amount is not materially different from their fair value at the year end, but as a minimum every five years. Desktop reviews of certain properties not formally valued during the current year are carried out annually to ensure that this holds true as at the Balance Sheet date; following this review, management determined that the carrying amounts of Operational Assets were not materially different from their fair value. Valuations are carried out by qualified valuers, Place Partnership Limited, the most recent being carried out as at 31 January 2020. The valuers provided the PCC with assurance that there had been no material changes in the valuations between the valuation date and 31 March 2020. The basis of valuation used is set out below as recommended by CIPFA and in line with the Statements of Asset Valuation Practice and guidance notes of the Royal Institute of Chartered Surveyors (RICS). Increases in valuations are matched by credits to the Revaluation Reserve to recognise unrealised gains. Exceptionally, gains might be credited to the CIES where they arise from the reversal of a loss previously charged to the Cost of Services.

Where decreases in value are identified, they are accounted for:

- where there is a balance of revaluation gains for the asset in the Revaluation Reserve, the carrying amount of the asset is written down against that balance (up to the amount of the accumulated gains); or
- where there is no balance in the Revaluation Reserve or an insufficient balance, the carrying amount of the asset is written down against the Cost of Services in the CIES.

The Revaluation Reserve contains revaluation gains recognised since 1 April 2007 only, the date of its formal implementation. Gains arising before that date have been consolidated into the Capital Adjustment Account.

The PCC is holding plots of land around the Hindlip site which are important to securing the ongoing operational use of the site by prohibiting access and controlling its use: for example the church and farm land. These are not operational as such but neither is it right to classify them as heritage assets or investment assets, even where a small amount of

income is generated on the farm land, which is coincidental to its main purpose. The value of these plots of land is included in the Balance Sheet as part of the value of the Hindlip Land and Buildings.

#### Componentisation

Componentisation will only be applied to new buildings and significant refurbishments completed after 1 April 2010 and to revaluations undertaken after 1 April 2010.

Buildings are classed as material where the cost is above the Group's materiality threshold.

The value of each component is considered in relation to the value of the asset. As a rule significant expenditure amounting to greater than 25% of the total cost will be considered for componentisation.

Expenditure on Improvements amounting to less than £250k will not be considered for componentisation.

Components of buildings and the life of each component are:

•	Structure	60 years
•	Mechanical and electrical	15 years
•	Roof – pitch	60 years
•	Roof – flat	20 years

#### Impairment

Assets are assessed at each year-end as to whether there is any indication that an asset may be impaired. Where indications exist and any possible differences are estimated to be material, the recoverable amount of the asset is estimated and, where this is less than the carrying amount of the asset, an impairment loss is recognised for the shortfall.

Where impairment losses are identified, they are accounted for as follows:

- where there is a balance of revaluation gains for the asset in the Revaluation Reserve, the carrying amount of the asset is written down against that balance (up to the amount of the accumulated gains);
- where there is no balance in the Revaluation Reserve or an insufficient balance, the carrying amount of the asset is written down against the Cost of Services in the CIES.

Where an impairment loss is reversed subsequently, the reversal is credited to the Cost of Services in the CIES, up to the amount of the original loss and adjusted for depreciation that would have been charged if the loss had not been recognised.

#### Depreciation

Depreciation is provided for on all PPE assets by the systematic allocation of their depreciable amounts over their useful lives. Exception is made for assets without a

determinable finite useful life, i.e. freehold land and assets that are not yet available for use such as assets under construction.

Depreciation is calculated on the straight-line method over:

- buildings straight line allocation over the useful life of the property as estimated by the valuer;
- plant, furniture and equipment (including ICT) 5 years;
- vehicles 3 to 7 years (3 years high-mileage, response vehicles; 5 years general use vehicles; 7 years - vans).

No depreciation is charged for the financial year in which an asset is acquired. A full year's depreciation charge is made for the year of asset disposal.

Where an asset has major components and the cost is significant in relation to the total cost of the item, the components are depreciated separately.

Revaluation gains are also depreciated, with an amount equal to the difference between current value depreciation charged on assets and the depreciation that would have been chargeable based on their historical cost being transferred each year from the Revaluation Reserve to the Capital Adjustment Account.

#### Disposals and Non-Current Assets Held for Sale

When it becomes probable that the carrying amount of an asset will be recovered principally through a sale transaction rather than through its continuing use, it is reclassified as an Asset Held for Sale. The asset is re-valued immediately before reclassification and then carried at the lower of this amount and fair value less costs to sell. Where there is a subsequent decrease to fair value less costs to sell, the loss is posted to the Other Operating Expenditure line in the CIES. Gains in fair value are recognised only up to the amount of any previous losses recognised in the Surplus or Deficit on Provision of Services. Depreciation is not charged on Assets Held for Sale.

If assets no longer meet the criteria to be classified as Assets Held for Sale, they are reclassified back to non-current assets and valued at the lower of their carrying amount before they were classified as Held for Sale; adjusted for depreciation, amortisation or revaluations that would have been recognised had they not been classified as Held for Sale, and their recoverable amount at the date of the decision not to sell. Assets that are to be abandoned or scrapped are not reclassified as Assets Held for Sale.

When an asset is disposed of or decommissioned, the carrying amount of the asset in the Balance Sheet (whether PPE or Assets Held for Sale) is written off to the Other Operating Expenditure line in the CIES as part of the gain or loss on disposal. Receipts from disposals (if any) are credited to the same line in the CIES also as part of the gain or loss on disposal (i.e. netted off against the carrying value of the asset at the time of disposal). Any revaluation gains accumulated for the asset in the Revaluation Reserve are transferred to the Capital Adjustment Account.

The written-off value of disposals is not a charge against council tax, as the cost of noncurrent assets is fully provided for under separate arrangements for capital financing.

Amounts are appropriated to the Capital Adjustment Account from the Police Fund Balance in the MIRS.

## **De Minimis**

The Group has agreed a de minimis level of £10,000 for the acquisition, renewal or replacement of buildings, plant and machinery or other equipment to count as prescribed capital expenditure.

### xix. Provisions, Contingent Liabilities and Contingent Assets

Provisions are made where an event has taken place that gives the Group a legal or constructive obligation that probably requires settlement by a transfer of economic benefits or service potential, and a reliable estimate can be made of the amount of the obligation. For instance, the Group may be involved in a court case that could eventually result in the making of a settlement of the payment of compensation.

Provisions are charged as an expense to the Cost of Services in the CIES in the year that the Group becomes aware of the obligation, and are measured at the best estimate as at the balance sheet date of the expenditure required to settle the obligation, taking into account relevant risks and uncertainties.

When payments are eventually made, they are charged to the provision carried in the Balance Sheet. Estimated settlements are reviewed at the end of each financial year and where it becomes less than probable that a transfer of economic benefits will now be required (or a lower settlement than anticipated is made); the provision is reversed and credited back to the Cost of Services.

Where some or all of the payment required to settle a provision is expected to be recovered from another party (e.g. from an insurance claim), this is only recognised as income if it is virtually certain that reimbursement will be received if the Group settles the obligation.

A contingent liability or a contingent asset arises where an event has taken place that gives the Group a possible obligation or asset whose existence will only be confirmed by the occurrence or otherwise of uncertain future events not wholly within the control of the Group. Contingent liabilities also arise in circumstances where a provision would otherwise be made but either it is not probable that an outflow of resources will be required or the amount of the obligation cannot be measured reliably. Contingent liabilities and contingent assets are not recognised in the Balance Sheet but disclosed in Note 29 to the Accounts.

#### xx. Reserves

The Group sets aside specific amounts as reserves for future policy purposes or to cover contingencies. Reserves are created by appropriating amounts out of the Police Fund Balance in the MIRS. When expenditure to be financed from a reserve is incurred, it is charged to the Cost of Services in that year to score against the Surplus or Deficit on the Provision of Services in the CIES. The reserve is then appropriated back into the Police Fund Balance in the MIRS so that there is no net charge against Council Tax for the expenditure.

## xxi. Revenue Expenditure Funded from Capital Under Statute

Expenditure incurred during the year that may be capitalised under statutory provisions but that does not result in the creation of a non-current asset has been charged as expenditure to the relevant service in the CIES in the year. Where the PCC has determined to meet the cost of this expenditure from existing capital resources or by borrowing, a transfer in the MIRS from the General Fund Balance to the CAA then reverses out the amounts charged so that there is no impact on the level of council tax. Notes 20 and 23 explain the REFCUS incurred by the PCC during the year.

## xxii. Value Added Tax

VAT payable is included as an expense only to the extent that it is not recoverable from Her Majesty's Revenue and Customs. VAT receivable is excluded from income.

Statement of Responsibilities

## **Statement of Responsibilities**

## **Responsibilities of the Police and Crime Commissioner for West Mercia (the PCC)**

The PCC is required to:

- make arrangements for the proper administration of the PCC's financial affairs and to ensure that one of his officers has the responsibility for the administration of those affairs. In this organisation that officer is the Treasurer to the Commissioner;
- manage the PCC's affairs to secure economic, efficient and effective use of resources and safeguard the PCC's assets;
- approve the Statement of Accounts.

I accept the above responsibilities and approve these Statement of Accounts for 2019/20.

ohnampic

John Campion Police and Crime Commissioner for West Mercia

Date: 27<sup>th</sup> November 2020

#### **Responsibilities of the Treasurer to the Commissioner**

The Treasurer to the Commissioner is responsible for the preparation of the Statement of Accounts for the Police and Crime Commissioner for West Mercia and Group in accordance with proper practices as set out in the CIPFA/LASAAC Code of Practice on Local Authority Accounting in the United Kingdom 2018/19 (the Code).

In preparing this Statement of Accounts, the Treasurer to the Commissioner has:

- selected suitable accounting policies and applied them consistently;
- made judgements and estimates that were reasonable and prudent;
- complied with the Code.

The Treasurer has also:

- kept proper accounting records which were up to date;
- taken reasonable steps for the prevention and detection of fraud and other irregularities.

The Statement of Accounts for the Police and Crime Commissioner for West Mercia and Group is duly authorised for issue on 27 November 2020 by authority of the Treasurer to the Commissioner.

I certify that the Statement of Accounts represents a true and fair view of the financial position of the PCC and the Group at the accounting date and of the income and expenditure for the year ended 31 March 2020.

gligs br. Hall

Elizabeth Hall Treasurer to the Police and Crime Commissioner for West Mercia Date: 27<sup>th</sup> November 2020

#### Independent auditor's report to the Police and Crime Commissioner for West Mercia Report on the Audit of the Financial Statements

#### Opinion

We have audited the financial statements of the Police and Crime Commissioner for West Mercia (the 'Police and Crime Commissioner') and its subsidiary the Chief Constable (the 'group') for the year ended 31 March 2020 which comprise the Comprehensive Income and Expenditure Statement for the Group, the Comprehensive Income and Expenditure Statement for the PCC, the Movement in Reserves Statement for the Group, the Movement in Reserves Statement for the PCC, the Balance Sheets for the Group and the PCC, the Cash Flow Statements for the Group and the PCC, and the notes to the financial statements, including the summary of significant accounting policies on pages 25 to 40, and include the police pension fund financial statements comprising the Police Pension Fund Account and the Notes to the Police Pension Fund Account. The financial reporting framework that has been applied in their preparation is applicable law and the CIPFA/LASAAC code of practice on local authority accounting in the United Kingdom 2019/20.

In our opinion, the financial statements:

- give a true and fair view of the financial position of the group and of the Police and Crime Commissioner as at 31 March 2020 and of the group's expenditure and income and the Police and Crime Commissioner's expenditure and income for the year then ended;
- have been properly prepared in accordance with the CIPFA/LASAAC code of practice on local authority accounting in the United Kingdom 2019/20; and
- have been prepared in accordance with the requirements of the Local Audit and Accountability Act 2014.

#### **Basis for opinion**

We conducted our audit in accordance with International Standards on Auditing (UK) (ISAs (UK)) and applicable law. Our responsibilities under those standards are further described in the 'Auditor's responsibilities for the audit of the financial statements' section of our report. We are independent of the group and the Police and Crime Commissioner in accordance with the ethical requirements that are relevant to our audit of the financial statements in the UK, including the FRC's Ethical Standard, and we have fulfilled our other ethical responsibilities in accordance with these requirements. We believe that the audit evidence we have obtained is sufficient and appropriate to provide a basis for our opinion.

#### The impact of macro-economic uncertainties on our audit

Our audit of the financial statements requires us to obtain an understanding of all relevant uncertainties, including those arising as a consequence of the effects of macro-economic uncertainties such as Covid-19 and Brexit. All audits assess and challenge the reasonableness of estimates made by the Treasurer and the related disclosures and the appropriateness of the going concern basis of preparation of the financial statements. All of these depend on assessments of the future economic environment and the Police and Crime Commissioner and group's future operational arrangements.

Covid-19 and Brexit are amongst the most significant economic events currently faced by the UK, and at the date of this report their effects are subject to unprecedented levels of uncertainty, with the full range of possible outcomes and their impacts unknown. We applied a standardised firm-wide approach in response to these uncertainties when assessing the Police and Crime Commissioner and group's future operational arrangements. However, no audit should be expected to predict the unknowable factors or all possible future implications for an authority associated with these particular events.

#### Conclusions relating to going concern

We have nothing to report in respect of the following matters in relation to which the ISAs (UK) require us to report to you where:

- the Treasurer's use of the going concern basis of accounting in the preparation of the financial statements is not appropriate; or
- the Treasurer has not disclosed in the financial statements any identified material uncertainties that may cast significant doubt about the group's or the
  Police and Crime Commissioner's ability to continue to adopt the going concern basis of accounting for a period of at least twelve months from the
  date when the financial statements are authorised for issue.

In our evaluation of the Treasurer's conclusions, and in accordance with the expectation set out within the CIPFA/LASAAC code of practice on local authority accounting in the United Kingdom 2019/20 that the Police and Crime Commissioner's financial statements shall be prepared on a going concern basis, we considered the risks associated with the Police and Crime Commissioner's and group's operating activities, including effects arising from macro-economic uncertainties such as Covid-19 and Brexit. We analysed how those risks might affect the Police and Crime Commissioner's and group's financial resources or ability to continue operations over the period of at least twelve months from the date when the financial statements are authorised for issue. In accordance with the above, we have nothing to report in these respects.

However, as we cannot predict all future events or conditions and as subsequent events may result in outcomes that are inconsistent with judgements that were reasonable at the time they were made, the absence of reference to a material uncertainty in this auditor's report is not a guarantee that the Police and Crime Commissioner or group will continue in operation.

#### Emphasis of Matter – effects of Covid-19 on the valuation of land and buildings

We draw attention to Note 4 of the financial statements, which describes the effects of the Covid-19 pandemic on the valuation of the PCC's land and buildings as at 31 March 2020. As, disclosed in Note 4 to the financial statements, valuations are reported on the basis of 'material valuation uncertainty' as

#### The Group and Police and Crime Commissioner for West Mercia Statement of Accounts 2019/20

#### Financial Statements

per VPS 3 and VPGA 10 of the RICS Red Book Global. Consequently less certainty and a higher degree of caution should be attached to our valuations than would normally be the case. Our opinion is not modified in respect of this matter.

#### **Other information**

The Treasurer is responsible for the other information. The other information comprises the information included in the Statement of Accounts and the Annual Governance Statement, other than the Police and Crime Commissioner and group financial statements and our auditor's report thereon. Our opinion on the financial statements does not cover the other information and, except to the extent otherwise explicitly stated in our report, we do not express any form of assurance conclusion thereon.

In connection with our audit of the financial statements, our responsibility is to read the other information and, in doing so, consider whether the other information is materially inconsistent with the financial statements or our knowledge of the group and the Police and Crime Commissioner obtained in the audit or otherwise appears to be materially misstated. If we identify such material inconsistencies or apparent material misstatements, we are required to determine whether there is a material misstatement in the financial statements or a material misstatement of the other information. If, based on the work we have performed, we conclude that there is a material misstatement of this other information, we are required to report that fact.

We have nothing to report in this regard.

#### Other information we are required to report on by exception under the Code of Audit Practice

Under the Code of Audit Practice published by the National Audit Office on behalf of the Comptroller and Auditor General (the Code of Audit Practice) we are required to consider whether the Annual Governance Statement does not comply with the 'delivering good governance in Local Government Framework 2016 Edition' published by CIPFA and SOLACE or is misleading or inconsistent with the information of which we are aware from our audit. We are not required to consider whether the Annual Governance Statement addresses all risks and controls or that risks are satisfactorily addressed by internal controls.

We have nothing to report in this regard.

#### Opinion on other matter required by the Code of Audit Practice

In our opinion, based on the work undertaken in the course of the audit of the financial statements and our knowledge of the Police and Crime Commissioner gained through our work in relation to the Police and Crime Commissioner's arrangements for securing economy, efficiency and effectiveness in its use of resources, the other information published together with the financial statements in the Statement of Accounts and the Annual Governance Statement for the financial year for which the financial statements are prepared is consistent with the financial statements.

#### Matters on which we are required to report by exception

Under the Code of Audit Practice, we are required to report to you if:

- we issue a report in the public interest under section 24 of the Local Audit and Accountability Act 2014 in the course of, or at the conclusion of the audit; or
- we make a written recommendation to the Police and Crime Commissioner under section 24 of the Local Audit and Accountability Act 2014 in the course of, or at the conclusion of the audit; or
- we make an application to the court for a declaration that an item of account is contrary to law under Section 28 of the Local Audit and Accountability Act 2014 in the course of, or at the conclusion of the audit; or
- we issue an advisory notice under Section 29 of the Local Audit and Accountability Act 2014 in the course of, or at the conclusion of the audit; or
- we make an application for judicial review under Section 31 of the Local Audit and Accountability Act 2014, in the course of, or at the conclusion of the audit.

We have nothing to report in respect of the above matters.

#### Responsibilities of the Police and Crime Commissioner and the Treasurer for the financial statements

As explained more fully in the Statement of Responsibilities set out on page 41, the Police and Crime Commissioner is required to make arrangements for the proper administration of its financial affairs and to secure that one of its officers has the responsibility for the administration of those affairs. That officer is the Treasurer. The Treasurer is responsible for the preparation of the Statement of Accounts, which includes the financial statements, in accordance with proper practices as set out in the CIPFA/LASAAC code of practice on local authority accounting in the United Kingdom 2019/20, for being satisfied that they give a true and fair view, and for such internal control as the Treasurer determines is necessary to enable the preparation of financial statements that are free from material misstatement, whether due to fraud or error.

In preparing the financial statements, the Treasurer is responsible for assessing the group's and the Police and Crime Commissioner's ability to continue as a going concern, disclosing, as applicable, matters related to going concern and using the going concern basis of accounting unless there is an intention by government that the services provided by the group or the Police and Crime Commissioner will no longer be provided.

The Police and Crime Commissioner is Those Charged with Governance. Those charged with governance are responsible for overseeing the financial reporting process.

#### Auditor's responsibilities for the audit of the financial statements

Our objectives are to obtain reasonable assurance about whether the financial statements as a whole are free from material misstatement, whether due to fraud or error, and to issue an auditor's report that includes our opinion. Reasonable assurance is a high level of assurance, but is not a guarantee that an audit conducted in accordance with ISAs (UK) will always detect a material misstatement when it exists. Misstatements can arise from fraud or error and are considered material if, individually or in the aggregate, they could reasonably be expected to influence the economic decisions of users taken on the basis of these financial statements.

A further description of our responsibilities for the audit of the financial statements is located on the Financial Reporting Council's website at: <a href="http://www.frc.org.uk/auditorsresponsibilities">www.frc.org.uk/auditorsresponsibilities</a>. This description forms part of our auditor's report.

# Report on other legal and regulatory requirements - Conclusion on the Police and Crime Commissioner's arrangements for securing economy, efficiency and effectiveness in its use of resources

#### Conclusion

On the basis of our work, having regard to the guidance on the specified criterion issued by the Comptroller and Auditor General in April 2020, we are satisfied that the Police and Crime Commissioner put in place proper arrangements for securing economy, efficiency and effectiveness in its use of resources for the year ended 31 March 2020.

#### **Responsibilities of the Police and Crime Commissioner**

The Police and Crime Commissioner is responsible for putting in place proper arrangements for securing economy, efficiency and effectiveness in its use of resources, to ensure proper stewardship and governance, and to review regularly the adequacy and effectiveness of these arrangements.

## Auditor's responsibilities for the review of the Police and Crime Commissioner's arrangements for securing economy, efficiency and effectiveness in its use of resources

We are required under Section 20(1)(c) of the Local Audit and Accountability Act 2014 to be satisfied that the Police and Crime Commissioner has made proper arrangements for securing economy, efficiency and effectiveness in its use of resources. We are not required to consider, nor have we considered, whether all aspects of the Police and Crime Commissioner's arrangements for securing economy, efficiency and effectiveness in its use of resources are operating effectively.

We have undertaken our review in accordance with the Code of Audit Practice, having regard to the guidance on the specified criterion issued by the Comptroller and Auditor General in April 2020, as to whether in all significant respects the Police and Crime Commissioner had proper arrangements to ensure it took properly informed decisions and deployed resources to achieve planned and sustainable outcomes for taxpayers and local people. The Comptroller and Auditor General determined this criterion as that necessary for us to consider under the Code of Audit Practice in satisfying ourselves whether the Police and Crime Commissioner put in place proper arrangements for securing economy, efficiency and effectiveness in its use of resources for the year ended 31 March 2020.

We planned our work in accordance with the Code of Audit Practice. Based on our risk assessment, we undertook such work as we considered necessary to be satisfied that the Police and Crime Commissioner has put in place proper arrangements for securing economy, efficiency and effectiveness in its use of resources.

#### Report on other legal and regulatory requirements - Certificate

We certify that we have completed the audit of the financial statements of the Police and Crime Commissioner for West Mercia in accordance with the requirements of the Local Audit and Accountability Act 2014 and the Code of Audit Practice.

#### Use of our report

This report is made solely to the Police and Crime Commissioner, as a body, in accordance with Part 5 of the Local Audit and Accountability Act 2014 and as set out in paragraph 43 of the Statement of Responsibilities of Auditors and Audited Bodies published by Public Sector Audit Appointments Limited. Our audit work has been undertaken so that we might state to the Police and Crime Commissioner those matters we are required to state to the Police and Crime Commissioner in an auditor's report and for no other purpose. To the fullest extent permitted by law, we do not accept or assume responsibility to anyone other than the Police and Crime Commissioner as a body, for our audit work, for this report, or for the opinions we have formed.

Alex Walling

Alex Walling, Key Audit Partner for and on behalf of Grant Thornton UK LLP, Local Auditor Bristol

30 November 2020

# Comprehensive Income and Expenditure Statement (CIES) for the Group

This Statement shows the consolidated Group accounting cost and funding in the year of providing services presented in accordance with generally accepted accounting practices, rather than the amount to be funded from taxation. The Group raises taxation to cover expenditure in accordance with regulations; this is different from the accounting cost. The taxation position is shown both the Expenditure and Funding Analysis and in the MIRS.

2018/19 Gross Expenditure £000	2018/19 Gross Income £000	2018/19 Restated Net Expenditure £000		Notes	2019/20 Gross Expenditure £000	2019/20 Gross Income £000	2019/20 Net Expenditure £000			
355,843	(11,803)	344,040	Policing Services	1	276,534	(15,781)	260,753			
6,058	(1,568)	4,490	Police and Crime Commissioner	1	7,566	(1,697)	5,869			
2,587	(2,764)	(177)	Youth Justice Service	1	2,911	(2,695)	216			
364,488	(16,135)	348,353	Net Cost of Policing Services	1	287,011	(20,173)	266,838			
. <u></u>		702	Other operating expenditure – Loss on disposal of non- current assets ( <i>Note 25</i> )							1,117
		10,500	Other operating expenditure - Police (Note 29)	- Se	ttlement to Wa	irwickshire	0			
		66,922	Financing and investment net	t exp	penditure (Note	e 11)*	67,350			
		(250,607)	Taxation and non-specific gra	ant ir	ncome (Note 1	2)	(252,510)			
		172,857	Deficit on Provision of Serv	ices	\$		82,795			
		(929)	(Surplus) or deficit on revaluation of Property, Plant & Equipment Assets ( <i>Note 9 (i)</i> )				(419)			
		73,425	Re-measurement of the net d (Note 36)*	(200,301)						
		72,496	496 Other Comprehensive Income & Expenditure							
		245,353	Total Comprehensive Incom	(117,925)						

\* A Prior Period Adjustment has been made to 2018/19's figures to reflect a change in 2019/20 in respect of where Pensions Interest on Assets has been shown in the CIES. In 2018/19's CIES £7.223m of income has been moved from Re-measurement of the net defined benefit liability to Financing and investment net expenditure. Total Comprehensive Income & Expenditure remains unchanged.

# Comprehensive Income and Expenditure Statement (CIES) for the PCC

This Statement shows the accounting cost and funding in the year of providing services presented in accordance with generally accepted accounting practices, rather than the amount to be funded from taxation. The PCC raises taxation to cover expenditure in accordance with regulations; this is different from the accounting cost. The taxation position is shown in both the Expenditure and Funding Analysis and the MIRS. The CIES includes the intra-group transfer, whereby the PCC provides resources to meet the cost of day to day policing provided by the Chief Constable.

2018/19 Gross Expenditure	2018/19 Gross Income	2018/19 Restated Net Expenditure		Notes	2019/20 Gross Expenditure	2019/20 Gross Income	2019/20 Net Expenditure		
<b>£000</b> 11,579	<b>£000</b> (19,806)	<b>£000</b> (8,227)	Policing Services		<b>£000</b> 8,889	<b>£000</b> (23,069)	<b>£000</b> (14,180)		
6,058	(1,568)	4,490	Police and Crime		7,566	(1,697)	5,869		
		-,-50	Commissioner			(1,007)			
2,587	(2,764)	(177)	Youth Justice Service		2,911	(2,695)	216		
20,224	(24,138)	(3,914)	Cost of Policing Services	1	19,366	(27,461)	(8,095)		
222,763	0	222,763	Funding to the Chief Constable for financial resources consumed	10	243,601	0	243,601		
242,987	(24,138)	218,849	Net Cost of Policing Serv	ices	262,967	(27,461)	235,506		
		702	Other operating expenditur current assets (Note 25)	e – l	_oss on disposal	of non-	1,117		
		10,500	Other operating expenditur Warwickshire Police (Note		Settlement to		0		
		240	Financing and investment r	net e	expenditure (Note	e 11)*	428		
		(211,281)	Taxation and non-specific g	grant	t income <i>(Note 1</i>	2)	(221,435)		
		19,010	(Surplus) or Deficit on Pro	ovis	ion of Services		15,616		
		(929)	(Surplus) or deficit on revaluation of Property, Plant & Equipment Assets ( <i>Note 9 (i</i> ))		(419)				
		2,829	Re-measurement of the net (Note 36)*	972					
	1,900 Other Comprehensive Income & Expenditure						553		
		20,910	Total Comprehensive Inc	Total Comprehensive Income & Expenditure					

\* A Prior Period Adjustment has been made to 2018/19's figures to reflect a change in 2019/20 in respect of where Pensions Interest on Assets has been shown in the CIES. In 2018/19's CIES £0.280m of income has been moved from Re-measurement of the net defined benefit liability to Financing and investment net expenditure. Total Comprehensive Income & Expenditure remains unchanged.

## Movement in Reserves Statement (MIRS) for the Group

This statement shows the movement in the year on the different reserves held by the Group, analysed into Usable Reserves (ie those that can be applied to fund expenditure or reduce local taxation) and other reserves. The Surplus or (Deficit) on the Provision of Services line shows the true economic cost of providing the Group's services, more details of which are shown in the Comprehensive Income and Expenditure Statement. This is different to the statutory amounts charged to the General Fund Balance for council tax setting purposes. The Net (Increase)/Decrease before Transfers to Earmarked Reserves line shows the statutory General Fund Balance before any discretionary transfers to or from earmarked reserves are undertaken by the Group.

	Notes	Police Fund Balance	Earmarked Police Fund Reserves	Total Police Fund Reserves	Capital Receipts Reserve			Unusable Reserves	
		£000	£000	£000	£000£	£000	£000	£000	£000
Opening Balance at 1 April 2018		0	36,373	36,373	133	0	36,506	(2,464,818)	(2,428,312)
Movement in reserves during 2018/19									
Total Comprehensive Income and Expenditure *	1	(172,857)	0	(172,857)	0	0	(172,857)	(72,496)	(245,353)
Adjustments between accounting basis and funding basis under regulations *	7	160,934	0	160,934	(133)	0	160,801	(160,801)	0
Net Increase/(Decrease) before transfers to Earmarked Reserves		(11,923)	0	(11,923)	(133)	0	(12,056)	(233,397)	(245,353)
Transfers to/from Earmarked Reserves	8	11,923	(11,923)	0	0	0	0	0	0
Increase/(Decrease) in Year		0	(11,923)	(11,923)	(133)	0	(12,056)	(233,397)	(245,353)
Balance at 31 March 2019 Carried Forward		0	24,450	24,450	0	0	24,450	(2,698,115)	(2,673,665)
Movement in reserves during 2019/20									
Total Comprehensive Income and Expenditure	1	(82,795)	0	(82,795)	0	0	(82,795)	200,720	117,925
Adjustments between accounting basis and funding basis under regulations	7	73,335	0	73,335	0	0	73,335	(73,335)	0
Net Increase/(Decrease) before transfers to Earmarked Reserves		(9,460)	0	(9,460)	0	0	(9,460)	127,385	117,925
Transfers to/from Earmarked Reserves	8	9,460	(9,460)	0	0	0	0	0	0
Increase/(Decrease) in Year		0	(9,460)	(9,460)	0	0	(9,460)	127,385	117,925
Balance at 31 March 2020 Carried Forward * 2018/19's comparative figure		0	14,990	14,990	0	0			(2,555,740)

\* 2018/19's comparative figures have been restated to reflect the change in treatment of the Interest on Plan Assets as explained previously.

## Movement in Reserves Statement (MIRS) for the PCC

This statement shows the movement in the year on the different reserves held by the PCC, analysed into Usable Reserves (ie those that can be applied to fund expenditure or reduce local taxation) and other reserves. The Surplus or (Deficit) on the Provision of Services line shows the true economic cost of providing the PCC's services, more details of which are shown in the Comprehensive Income and Expenditure Statement. This is different to the statutory amounts charged to the General Fund Balance for council tax setting purposes. The Net (Increase)/Decrease before Transfers to Earmarked Reserves line shows the statutory General Fund Balance before any discretionary transfers to or from earmarked reserves are undertaken by the PCC.

	Notes	Police Fund Balance		Total Police Fund Reserves	Capital Receipts Reserve	Capital Grants Unapplied		Unusable Reserves	Total Group Reserves
Opening Release et 1 April		£000	£000	£000	£000	£000	£000	£000	£000
Opening Balance at 1 April 2018		0	36,373	36,373	133	0	36,506	45,507	82,013
Movement in reserves during 2018/19									
Total Comprehensive Income and Expenditure *	1	(19,010)	0	(19,010)	0	0	(19,010)	(1,900)	(20,910)
Adjustments between accounting basis and funding basis under regulations *	7	7,087	0	7,087	(133)	0	6,954	(6,954)	0
Net Increase before transfers to Earmarked Reserves		(11,923)	0	(11,923)	(133)	0	(12,056)	(8,854)	(20,910)
Transfers to/from Earmarked Reserves	8	11,923	(11,923)	0	0	0	0	0	0
Increase/(Decrease) in Year		0	(11,923)	(11,923)	(133)	0	(12,056)	(8,854)	(20,910)
Balance at 31 March 2019 Carried Forward		0	24,450	24,450	0	0	24,450	36,653	61,103
Movement in reserves during 2019/20									
Total Comprehensive Income and Expenditure	1	(15,616)	0	(15,616)	0	0	(15,616)	(553)	(16,169)
Adjustments between accounting basis and funding basis under regulations	7	6,156	0	6,156	0	0	6,156	(6,156)	0
Net Increase before transfers to Earmarked Reserves		(9,460)	0	(9,460)	0	0	(9,460)	(6,709)	(16,169)
Transfers to/from Earmarked Reserves	8	9,460	(9,460)	0	0	0	0	0	0
Increase/(Decrease) in Year		0	(9,460)	(9,460)	0	0	(9,460)	(6,709)	(16,169)
Balance at 31 March 2020 Carried Forward		0	14,990	14,990	0	0	14,990	29,944	44,934

\* 2018/19's comparative figures have been restated to reflect the change in treatment of the Interest on Plan Assets as explained previously.

## **Balance Sheets for the Group and the PCC**

The Balance Sheet shows the value as at the Balance Sheet date of the assets and liabilities recognised by the Group and the PCC. The net assets of the Group and the PCC (assets less liabilities) are matched by the reserves held by the Group and the PCC. Reserves are reported in two categories. The first category of reserves are usable reserves, i.e. those reserves that the Group and the PCC may use to provide services, subject to the need to maintain a prudent level of reserves and any statutory limitations on their use (for example, the Capital Receipts Reserve may only be used to fund capital expenditure or repay debt). The second category of reserves is those that the Group and the PCC are not able to use to provide services. This category of reserves includes reserves that hold unrealised gains and losses (for example, the Revaluation Reserve) where amounts would only become available to provide services if the assets are sold; and reserves that hold timing differences shown in the MIRS in the line 'Adjustments between accounting basis and funding basis under regulations'.

The PCC	The Group			The PCC	The Group
as at 31 March	as at 31 March		Notes	as at 31 March	as at 31 March
2019 £000	2019 £000		2	2020 £000	2020 £000
80,168	80,168	Property, Plant & Equipment	20	80,173	80,173
375	375	Investment Property	22	370	370
1,832	1,832	Intangible Assets	23	1,383	1,383
3,870	3,870	Long Term Debtors	24	3,620	3,620
86,245	86,245	Long Term Assets		85,546	85,546
542	542	Assets Held for Sale	25	0	0
15,131	29,817	Short Term Debtors and other current assets	26	10,233	21,400
4,048	4,048	Cash and Cash Equivalents	27	8,843	8,843
12,577	0	Intra-Group Debtor	10	781	0
32,298	34,407	Current Assets		19,857	30,243
(350)	(350)	Short Term Borrowing	30	(10,388)	(10,388)
(19,433)	(25,306)	Short Term Creditors	28	(17,124)	(31,618)
0	0	Provisions	29	0	(432)
(19,783)	(25,656)	Current Liabilities		(27,512)	(42,438)
0	0	Long Term Creditors	29	(4,500)	(4,500)
(10,500)	(10,500)	Provisions	29	0	0
(19,864)	(19,864)	Long Term Borrowing	30	(19,663)	(19,663)
(6,418)	(2,737,422)	Liability Relating to Defined Benefit Pension Schemes	36	(7,968)	(2,604,102)
(771)	(771)	Revenue Grants Receipts in Advance	13	(702)	(702)
(104)	(104)	Capital Grants Receipts in Advance	13	(124)	(124)
(37,657)	(2,768,661)	Long Term Liabilities		(32,957)	(2,629,091)
61,103	(2,673,665)	Net Assets / (Liabilities)		44,934	(2,555,740)
24,450	24,450	Usable Reserves	8	14,990	14,990
36,653	(2,698,115)	Unusable Reserves	9	29,944	(2,570,730)
61,103	(2,673,665)	Total Reserves		44,934	(2,555,740)

The unaudited Statement of Accounts were issued on 11th August 2020 and these audited Statement of Accounts were authorised for issue on 27 November 2020. Treasurer to the Police and Crime Commissioner for West Mercia

## **Cash Flow Statements for the Group and the PCC**

This statement shows the changes in cash and cash equivalents of the Group and the PCC during the reporting period. The statement shows how the PCC generates and uses cash and cash equivalents by classifying cash flows as operating, investing and financing activities. The amount of net cash flows arising from operating activities is a key indicator of the extent to which the operations of the PCC are funded by way of taxation and grant income or from the recipients of services provided by the PCC and Chief Constable. Investing activities represent the extent to which cash outflows have been made for resources, which are intended to contribute to future service delivery. Cash flows arising from financing activities are useful in predicting claims on future cash flows by providers of capital (i.e. borrowing) to the PCC.

The PCC 2018/19 Restated	The Group 2018/19 Restated		Notes	The PCC 2019/20 £000	The Group 2019/20 £000
£000 19,010	£000 172,857	Net (surplus) or deficit on the provision of services *	1	15,616	£000 82,795
(24,815)	(178,662)	Adjustments to net (surplus) or deficit on the provision of services for non-cash movements*	33	(20,247)	(87,426)
3,226	3,226	Adjustments for items included in the net (surplus) or deficit on the provision of services that are investing and financing activities	33	2,480	2,480
(2,579)	(2,579)	Net cash flows from Operating Activities		(2,151)	(2,151)
9,632	9,632	Investing Activities	34	7,211	7,211
(10,152)	(10,152)	Financing Activities	35	(9,855)	(9,855)
(3,099)	(3,099)	Net increase or decrease in cash and cash equivalents		(4,795)	(4,795)
(949)	(949)	Cash and cash equivalents at the beginning of the reporting period	27	(4,048)	(4,048)
(4,048)	(4,048)	Cash and cash equivalents at the end of the reporting period		(8,843)	(8,843)

\* A Prior Period Adjustment has been made to 2018/19's figures to reflect a change in 2019/20 in respect of where Pensions Interest on Assets has been shown in the CIES. In 2018/19's CIES £7.223m (£0.280m for the PCC) of income has been moved from Re-measurement of the net defined benefit liability to Financing and investment net expenditure.

## **Notes to the Financial Statements**

The following notes contain information which is in addition to that contained in the main financial statements, and is intended to provide a fuller explanation and description of specific figures to aid the reader's understanding of the Statement of Accounts.

## 1. Expenditure and Funding Analysis (EFA)

This Statement shows how annual expenditure is used and funded from resources (government grants and council tax) by PCCs in comparison with those resources consumed or earned by PCCs in accordance with generally accepted accounting practices. It also shows how this expenditure is allocated for decision making purposes between the PCC's service areas. Income and expenditure accounted for under generally accepted accounting practices is presented more fully in the CIES. 2018/19's comparative figures have been restated to reflect the change in treatment of the Pensions Interest on Assets as explained previously.

## The Group

	2019/20 Net Expenditure Chargeable to the Police Fund Balances £000	2019/20 Adjustments between the Funding and Accounting Basis £000	2019/20 Net Expenditure in the CIES £000
Policing	222,691	38,062	260,753
Police and Crime Commissioner	5,444	425	5,869
Youth Justice Service	216	0	216
Net Cost of Policing Services	228,351	38,487	266,838
Other income and expenditure	(218,891)	34,848	(176,744)
(Surplus) or deficit on provision of Services	9,460	73,335	82,795

Opening Police Fund at 31 March 2019	(24,450)
Less Deficit on Police Fund in Year	9,460
Closing Police Fund at 31 March 2020	(14,990)

	2018/19 Net Expenditure Chargeable to the Police Fund Balances £000	2018/19 Restated Adjustments between the Funding and Accounting Basis £000	2018/19 Net Expenditure in the CIES £000
Policing	204,548	139,492	344,040
Police and Crime Commissioner	3,825	665	4,490
Youth Justice Service	(177)	0	(177)
Net Cost of Policing Services	208,196	140,157	348,353
Other income and expenditure	(196,273)	20,777	(175,496)
(Surplus) or deficit on provision of Services	11,923	160,934	172,857

Closing Police Fund at 31 March 2019	(24,450)
Less Deficit on Police Fund in Year	11,923
Opening Police Fund at 31 March 2018	(36,373)

## The PCC

	2019/20 Net Expenditure Chargeable to the Police Fund Balances £000	2019/20 Adjustments between the Funding and Accounting Basis £000	2019/20 Net Expenditure in the CIES £000
Policing Services	(16,008)	1,828	(14,180)
Police and Crime Commissioner	5,444	425	5,869
Youth Justice Service	216	0	216
Net Cost of Policing Services	(10,348)	2,253	(8,095)
Funding to the Chief Constable for financial resources consumed	238,699	4,902	243,601
Other income and expenditure	(218,891)	(999)	(219,890)
(Surplus) or deficit on provision of Services	9,460	6,156	15,616

Opening Police Fund at 31 March 2019	(24,450)
Less Deficit on Police Fund in Year	9,460
Closing Police Fund at 31 March 2020	(14,990)

#### The Group and Police and Crime Commissioner for West Mercia Statement of Accounts 2019/20

#### Notes to the Financial Statements

	2018/19 Net Expenditure Chargeable to the Police Fund Balances £000	2018/19 Restated Adjustments between the Funding and Accounting Basis £000	2018/19 Net Expenditure in the CIES £000
Policing Services	(12,100)	3,873	(8,227)
Police and Crime Commissioner	3,825	665	4,490
Youth Justice Service	(177)	0	(177)
Net Cost of Policing Services	(8,452)	4,538	(3,914)
Funding to the Chief Constable for financial resources consumed	216,648	6,115	222,763
Other income and expenditure	(196,273)	(3,566)	(199,839)
(Surplus) or deficit on provision of Services	11,923	7,087	19,010

Opening Police Fund at 31 March 2018	(36,373)
Less Deficit on Police Fund in Year	11,923
Closing Police Fund at 31 March 2019	(24,450)

## 1(a) Note to the EFA

Adjustments between Funding and Accounting Basis

## The Group

2019/20									
Adjustments from Police Fund to arrive at the CIES amounts	Adjustments for Capital Purposes (note i)	Net Change for the Pensions Adjustments (note ii)	Financing and Investment Adjustments (note iii)	Other Adjustments (note iv)	Total Adjustments				
	£000£	£000£	£000	£000£	£000£				
Policing Services	7,000	30,556	(270)	776	38,062				
Police and Crime Commissioner	0	425	0	0	425				
Youth Justice Service	0	0	0	0	0				
Net Cost of Services	7,000	30,981	(270)	776	38,487				
Other income and expenditure from the Funding Analysis	(1,402)	36,000	270	(20)	34,848				
Difference between Police Fund surplus or deficit and CIES surplus or deficit	5,598	66,981	0	756	73,335				

2018/19									
Adjustments from Police Fund to arrive at the CIES amounts	Adjustments for Capital Purposes (note i)	Net Change for the Pensions Adjustments (note ii)	Financing and Investment Adjustments (note iii)	Other Adjustments (note iv)	Total Adjustments				
	£000£	000£	£000	000£	£000£				
Policing Services	10,160	129,190	(172)	314	139,492				
Police and Crime Commissioner	0	665	0	0	665				
Youth Justice Service	0	0	0	0	0				
Net Cost of Services	10,160	129,855	(172)	314	140,157				
Other income and expenditure from the Funding Analysis (restated)	(3,602)	24,416	172	(209)	20,777				
Difference between Police Fund surplus or deficit and CIES surplus or deficit	6,558	154,271	0	105	160,934				

## The PCC

2019/20									
Adjustments from Police Fund to arrive at the CIES amounts	Adjustments for Capital Purposes (note i)	Net Change for the Pensions Adjustments (note ii)	Financing and Investment Adjustments (note iii)	Other Adjustments (note iv)	Total Adjustments				
Dellates Orections	£000	£000	£000	£000	£000				
Policing Services	1,601	0	395	(168)	1,828				
Police and Crime Commissioner	0	425	0	0	425				
Youth Justice Service	0	0	0	0	0				
Net Cost of Services	1,601	425	395	(168)	2,253				
Funding to the Chief Constable	5,399	0	(665)	168	4,902				
Other income and expenditure from the Funding Analysis	(1,402)	153	270	(20)	(999)				
Difference between Police Fund surplus or deficit and CIES surplus or deficit	5,598	578	0	(20)	6,156				

2018/19									
Adjustments from Police Fund to arrive at the CIES amounts	Adjustments for Capital Purposes (note i)	Net Change for the Pensions Adjustments (note ii)	Financing and Investment Adjustments (note iii)	Other Adjustments (note iv)	Total Adjustments				
	£000	£000	£000	£000	£000				
Policing Services	3,576	0	297	0	3,873				
Police and Crime Commissioner	0	665	0	0	665				
Youth Justice Service	0	0	0	0	0				
Net Cost of Services	3,576	665	297	0	4,538				
Funding to the Chief Constable	6,584	0	(469)	0	6,115				
Other income and expenditure from the Funding Analysis (restated)	(3,601)	72	172	(209)	(3,566)				
Difference between Police Fund surplus or deficit and CIES surplus or deficit	6,559	737	0	(209)	7,087				

## Note (i) Adjustments for Capital Purposes

This column adds in depreciation and revaluation gains and losses in the services line. MRP and other revenue contributions to capital expenditure are deducted because they are not chargeable under generally accepted accounting practices.

Other income and expenditure is adjusted for capital disposals of assets with a transfer of the income on disposal and the amounts written off for those assets; an adjustment is also made to recognise capital grant income.

## Note (ii) Net Change for Pensions Adjustments

This column reflects the net change for the removal of pension contributions and the addition of IAS19 Employee Benefits pension related expenditure and income:

- For services this represents the removal of the employer pension contributions made by the Group as allowed by statute and the replacement with current service costs and past service costs;
- For Financing and investment income and expenditure the net interest on the defined benefit liability is charged to the CIES.

**Note (iii) Financing and Investment Income and Expenditure Adjustments** – this column adjusts for investment income and borrowing costs that are charged to the Police Fund but are not included in the Net Costs of Policing Services.

Note (iv) Other Adjustments – this column reflects variations in the amount chargeable for Council Tax under Statute and the Code; and timing differences relating to accruing for

compensated absences earned but not taken in the year (absorbed by the Accumulated Absences Account). Also included is £0.168m in respect of the training costs funded by the government from the Apprenticeship Levy.

## 1(b) Expenditure and Income Analysed by Nature

## The Group

2018/19 Restated £000		2019/20 £000
102,435	Police officers pay	116,464
64,460	Police staff pay	68,187
3,327	Police pensions	3,308
2,658	Other Employee Expenses	2,796
52,791	Pensions current cost of service	73,008
(30,755)	Cost of pensions based on cash flows	(36,469)
314	Accumulated absences	776
49,858	Other service expenditure	55,610
107,820	Non distributed costs	(5,558)
11,580	Depreciation, Amortisation, Revaluation Loss and REFCUS (see glossary)	8,889
469	Interest payable	664
63,741	Net interest on the net defined benefit liability (restated)	67,075
10,500	Settlement to Warwickshire Police	0
702	Loss on disposal of non-current assets	1,117
439,900	Total Expenditure	355,867
(10,173)	Fees, charges and other service income	(11,768)
(52)	Investment property income	(107)
(69)	Interest and investment income	(105)
(180)	Finance Lease income	(177)
(86,805)	Income from council tax	(96,462)
(169,764)	Government grants and contributions	(164,453)
(267,043)	Total Income	(273,072)
172,857	Deficit on the Provision of services	82,795

## The PCC

2018/19 Restated		2019/20
£000£		£000
2,994	Police staff pay	3,115
33	Other Employee Expenses	62
798	Pensions current cost of service	722
(366)	Cost of pensions based on cash flows	(495)
4,952	Other service expenditure	6,876
234	Non distributed costs	198
469	Interest payable	664
72	Net interest on the net defined benefit liability (restated)	153
10,500	Settlement to Warwickshire Police	0
702	Loss on disposal of non-current assets	1,117
3,576	Capital Charge between PCC and Chief Constable - net	1,601
222,763	Funding to the Chief Constable for financial resources consumed	243,601
243,151	Total Expenditure	257,614
(10,173)	Fees, charges and other service income	(11,768)
(52)	Investment property income	(107)
(69)	Interest and investment income	(105)
(180)	Finance Lease Income	(177)
(86,805)	Income from council tax	(96,462)
(130,438)	Government grants and contributions	(133,378)
(227,717)	Total Income	(241,997)
19,010	Deficit on the Provision of services	15,617

## 2. Accounting standards that have been issued but have not yet been adopted

The Code requires the Group to disclose information relating to the impact of an accounting change that will be required by a new standard that has been issued but not yet adopted by the Code for the relevant financial year. The standards are as follows:

- Amendments to IAS 28 Investments in Associates and Joint Ventures: Long-term Interests in Associates and Joint Ventures
- Annual Improvements to IFRS Standards 2015 2017 Cycle
- Amendments to IAS 19 Employee Benefits: Plan Amendment, Curtailment or Settlement.

None of the above are expected to have a material impact on the Accounts of the Group. The implementation of IFRS 16 – Leases for Public Sector Accounts has again been deferred, this time due to Covid-19, until 1 April 2021 so there is no requirement to consider this in the 2019/20 Accounts.

The Group and Police and Crime Commissioner for West Mercia Statement of Accounts 2019/20

Notes to the Financial Statements

#### 3. Critical judgements in applying accounting policies

The financial statements are prepared using the accounting policies set out in the earlier section; however the PCC is required to exercise judgement and make estimates and assumptions, based on a range of factors including experience or expert valuation, which affects the application of these policies and the value of transactions and balances reported in the financial statements. This is often the case where there are complex transactions or uncertainty about future events and/or figures are not readily available from another source. The estimates and assumptions are kept under review and revisions, where appropriate, are recognised in the period in which they are made. The critical judgements that have a material impact on the Accounts are as follows:

## PCC and Chief Constable group relationship

The Police Reform and Social Responsibility Act 2011 came into effect on 22 November 2012. creating two corporation soles: The Police and Crime Commissioner for West Mercia (PCC) and the Chief Constable of West Mercia Police (CC).

The allocation of transactions and balances between the PCC and the CC affects the values reported in the two entities' Accounts. The allocation of transactions and balances is a judgement in light of the legislation, accounting standards and the substance of the local arrangements that are in place rather than the legal form underpinning the arrangements. The treatment of the Group, consisting of the PCC and CC, and the Alliance which also includes the PCC and Chief Constable for Warwickshire has to be considered jointly.

The approach taken to the accounts is that:

- Revenue expenditure directly relating to those budgets delegated to the CC for the • provision of policing services is predominantly included within his Accounts;
- The CC's accounts have been charged with the expense associated with IAS19 pensions and accumulated staff absences as well as the fair value of non-current assets consumed during the year and the CC's Balance Sheet contains the net liabilities associated with these items offset by unusable reserves as required by the Code of Practice;
- An intra-group transfer has been made between the CC's and the PCC's CIES offsetting the above expenses:
- Within the Group accounts, where material, a distinction is made between the transactions and balances of the Group and the PCC;
- The Chief Constable's Balance Sheet contains employment-related debtors, creditors and provisions together with all material inventories.

## Alliance

The allocation of transactions and balances between partners within the Alliance also affects the values reported in the two entities' respective Accounts.

Judgements taken in the application of accounting policies and the allocation of transactions and balances in the Accounts in respect of the Alliance are consistent to those taken in regard to the Group (PCC and CC) and comply with the requirements of the Code. Integral to this judgement is the financial arrangements for the Alliance as set out in the Section 22 Agreement and the cost sharing model. The economic reality of the Alliance cost sharing model takes precedence over the Group in many respects and has been influential in

determining the treatment of transactions and balances in the Group Accounts in line with accounting policies and our interpretations of the Code.

A judgement, fundamental to the cost sharing model, was that costs and benefits relating to the Alliance were apportioned 69% to West Mercia and 31% to Warwickshire. This was arrived at by looking at various indicators including funding, demographics, work force profile, expenditure, crime volumes etc. and has been widely consulted on. As explained in the Narrative Report, the strategic alliance terminated with effect from 1 April 2020 and this judgement will no longer apply from that date. Two new S22a Collaborative Agreements have been agreed between the two forces for four services which will continued to be provided to or shared with Warwickshire during 2020/21. A revised cost sharing mechanism has also been agreed. The Police and Crime Commissioner and Chief Constable have also successfully negotiated an exit strategy and reached agreement on the reasonable termination costs that will be paid to Warwickshire. These costs were included in the audited 2018/19 Statement of Accounts for the Group and the Police and Crime Commissioner for West Mercia.

#### Post employment benefits (pension liability)

Estimation of the pension liability depends on a number of complex judgements and assumptions relating to the discount rate, the future value of the assets and liabilities of the Police Pension Schemes (PPS) and Local Government Pension Scheme (LGPS), the rate of increase in pay, changes in retirement ages and mortality rates. Two actuaries are engaged to provide the PCC and the Chief Constable with expert advice about the assumptions to be applied to the pension schemes.

The assumptions used to value the pension assets and liabilities are reviewed annually when the actuaries prepare the figures for inclusion in the Accounts. They will vary year on year based on experience and changes to the pension schemes e.g. scheme profiles and the most appropriate inflation index. A variance in the assumptions compared to reality can produce material changes to the assets and liabilities of the pension schemes. The actuary produces sensitivity analysis to show the impact of a plus or minus 1% variation in key assumptions. The impact of these changes is dampened by the fact that only employer contributions, the cost of ill health retirements and injury awards are charged against the General Fund. The impact on the employer's contributions is smoothed over time by the valuation of the schemes, which is undertaken every three years.

#### Cost of Service – Comprehensive Income and Expenditure Statement (CIES)

As explained in the Accounting Policies, income and expenditure is categorised into three segments: Policing Services, Police and Crime Commissioner and Youth Justice Services, as this is how the organisation monitors and manages its financial performance. Support service costs are reported as part of the services where they are monitored and managed.

The Net Cost of Policing Services has increased by £16.7m compared to 2018/19, mainly due to fluctuations between years relating to the valuations of property assets and pensions costs, as well as reflecting the greater use of reserves to fund expenditure in 2019/20, as explained in the Narrative Statement.

## The National Police Air Service (NPAS)

Following the transfer of all appropriate assets and liabilities from the Central Counties' Air Operations Unit (CCAOU) to NPAS on 3 October 2013, NPAS will make an annual payment over the remaining useful life of the aircraft rather than paying a cash lump sum for it. However, since the PCC no longer owns or controls the asset this annual payment is treated as a deferred capital receipt in line with the Code. The discount rate applied to future cash flows is based on Treasury rates contained in the Green Book and is a key judgment in this context.

## Funding

As explained in the Narrative Statement, there is a high degree of uncertainty around future funding from the Government received through the funding formula. This has been accommodated in the MTFP and is addressed through the requirement to make savings. At this time it is not perceived that this issue will impact further on the assets of the PCC; an asset rationalisation plan has been developed and assets that potentially could be disposed of have been identified, however, the implementation of the plan is still at any early stage and, although two properties were sold during 2019/20, no asset meets the criteria to be classified as an asset held for sale in the Accounts as at 31 March 2020. Further to this an annual impairment review is also carried out.

## Fair Value of Public Works Loan Board (PWLB) Loans

In previous years, the fair value of the PWLB Loans quoted in the Financial Instruments disclosure note (Note 31), has been the value provided by the PWLB, using redemption rates. However, under IFRS13 the methodology adopted by PWLB to calculate the fair value is not permissible. The Group have obtained a fair value calculation from its Treasury Advisers, Arlingclose using local authority bonds in issue as a basis for the calculation. The difference between the values is not material. Since Arlingclose's fair values have been calculated using observed market data, these have been classed by the Group as Level 2 of the fair value hierarchy.

## 4. Assumptions made about the future and other major sources of estimation and uncertainty

The Accounts contain estimated figures that are based on judgements and assumptions made by the PCC about the future or that are otherwise uncertain. However, because balances cannot be determined with certainty, actual results could be materially different from those that have been estimated. The items in the Group's Balance Sheet at 31 March 2020 for which there is a significant risk of material adjustment in the forthcoming financial year are as follows:

## Property, Plant and Equipment

The basis of estimating the value of assets is referred to in the previous section. Assets are depreciated over their Useful Economic Lives (UEL), which is determined by external valuers, based on judgements, which include assumptions about the level of repairs and maintenance that will be incurred on individual assets. These estimates are important for example, if the UEL is reduced, depreciation charged to the CIES would increase and the carrying value of the

asset would fall. It is estimated that the annual depreciation charge for buildings would increase by £0.030m for every year that useful lives were reduced.

The external valuers have stated in their valuation report that due to the Coronavirus outbreak and the ongoing impact that there is likely to be a significant shift in the property market and values. However, the valuers haven't adjusted their property valuations in the 2019/20 and have commented as follows:

"The consequence [of the impact of Covid-19]....is that whilst the valuations given now are reasonable the markets underpinning them are likely to change over the next 3 to 6 months in a downward trajectory and we are entering a period of uncertainty both in values and build costs.

Our valuations are therefore reported on the basis of 'material valuation uncertainty' as per VPS 3 and VPGA 10 of the RICS Red Book Global. Consequently less certainty and a higher degree of caution should be attached to our valuations than would normally be the case. Given the unknown future impact that COVID-19 might have on the real estate market we recommend that you keep the valuation of the properties under frequent review.

For the avoidance of doubt, the inclusion of the 'material valuation uncertainty' declaration above does not mean that the valuation cannot be relied upon. Rather, the phrase is used in order to be clear and transparent with all parties, in a professional manner that – in the current extraordinary circumstances – less certainty can be attached to the valuation than would otherwise be the case. The material uncertainty clause is a disclosure, not a disclaimer."

The Net Book Value of Property, Plant and Equipment as at 31 March 2020 is £80.2m (£80.2m as at 31 March 2019), new capital spend has been offset by reductions in asset valuations, disposals and depreciation.

## Post Employment Benefits (Pension Liability)

The basis of estimating the net liability to pay pension benefits to police officers and police staff is referred to in the previous section. This estimate depends on a number of complex judgements and assumptions around the discount rates used to calculate the pension liabilities. Any changes could have a material impact on the total liability of the pension funds. The actuaries provide illustrations of variations in assumptions to help the PCC and Chief Constable understand the potential impact of changes in mortality rates, retirement ages and expected returns on fund assets etc. The actuaries provide the Group with advice and illustrations of the potential impact of the changes in assumptions and these are set out at the end of Note 36.

#### Employee benefits

With the exception of leave built up through flexible working hours the majority of the hours required to calculate the accrued annual leave and toil are taken directly from the HR and Duty Management system. The flexi hours are calculated by extrapolating a sample of police staff. A cost is applied to the hours to calculate the employee benefit accrual using average salary cost per rank based on the data held in the payroll. This is the most significant estimate used to affect the accruals.

## Provisions

The Group and the PCC had one provision as at 31 March 2019, being the settlement to Warwickshire Police in respect of the termination of the alliance. As the value and timing of the payment of the settlement was agreed on 30 March 2020 this has now been moved from Provisions to Creditors (short-term and long-term as appropriate).

The Group and Chief Constable had a further provision as at 31 March 2020 relating to the costs of voluntary redundancies and early retirements on the grounds of voluntary redundancy, ill-health and injuries agreed during the 2019/20 financial year but falling into the following financial year. There is a high degree of certainty that the liabilities will materialise and that the amounts have been reliably estimated with a high degree of accuracy. The provision amounts to £0.432m and is held in the Chief Constable's balance sheet as it relates to employment matters; any changes in the assumptions used to estimate these will only have a minor impact on the Accounts.

Further information regarding the Provisions can be found in Note 29.

## 5. Material items of income and expenditure

The re-measurement of the net defined benefit liability in the Other Comprehensive Income and Expenditure section of the CIES is a gain of £207.6m, compared to a loss of £66.2m in 2018/19. The gain is due to relatively small change in the assumptions and rates used by the actuaries for calculating longevity, inflation and discounting scheme liabilities. Overall, the Pensions Liability held on the Balance Sheet, has reduced by £133.3m to £2,604.1m at 31 March 2020. Further information regarding the Pensions Liabilities can be found in Note 36.

## 6. Events after the Reporting Period

The Statement of Accounts were authorised for issue by the Treasurer to the PCC on 27 November 2020. Events taking place after this date are not reflected in the financial statements or notes.

In March 2020 Worcestershire County Council gave notice of its intention to exit the joint operation known as Place Partnership Limited (PPL) effective from 1<sup>st</sup> April 2021. This is a single asset management company co-owned by West Mercia Police, Warwickshire Police, Worcestershire County Council and Hereford & Worcester Fire Authority. The remaining partners are considering their response.

On 23 March 2020 the UK entered a state of 'lockdown' in response to the Coronavirus outbreak. West Mercia Police has continued the majority of its operations throughout the lockdown period providing personal protective equipment to its officers and staff and applying social distancing within its estate. The impact of Coronavirus, although more prolonged has been dealt with under the force's existing major incident protocols and is not expected to have any material impact on the force as a going concern.

On 16 July 2020 HM Treasury published their Public service pension schemes consultation: changes to the transitional arrangements to the 2015 Schemes, which contained the proposed remedy regarding McCloud/Sargeant. This resulted in GAD re-calculating the pension liability

for the PPS and a reduction of £26m in the liability has been shown in these Accounts compared to the unaudited Accounts. Further details can be found in Note 36.

## 7. Adjustments between accounting basis and funding basis under regulations

This note details the adjustments that are made to the total comprehensive income and expenditure recognised by the Group in the year in accordance with proper accounting practice to resources that are specified by statutory provisions as being available to the Group to meet future capital and revenue expenditure.

	Usable Reserves			
	Police Fund Balance	Capital Receipts Reserve	Capital Grants Unapplied	
2019/20	£000	£000	£000	
Adjustments to the Revenue Resources				
Amounts by which income and expenditure included in the CIES are different from revenue for the year calculated in accordance with statutory requirements:				
Pensions Costs (transferred to or from Pensions Reserve)	(66,981)	0	0	
Council tax (transfers to or from Collection Fund)	20	0	0	
Holiday pay (transferred to the Accumulated Absences Reserve)	(776)	0	0	
Reversal of entries included in the Surplus or Deficit on the Provision of Services in relation to capital expenditure (these items charged to the CAA)	(9,967)	0	0	
Total Adjustments to Revenue Resources	(77,704)	0	0	
Adjustments between Revenue and Capital Resources				
Transfer of non-current asset sale proceeds from revenue to the Capital Receipts Reserve	549	(549)	0	
Statutory provision for the repayment of debt (transfer from the CAA)	1,820	0	0	
Capital expenditure financed from revenue balances (transfer to the CAA)	69	0	0	
Total Adjustments between Revenue and Capital Resources	2,438	(549)	0	
Adjustments to Capital Resources				
Application of capital receipts to finance capital expenditure	0	692	0	
Application of capital grants to finance capital expenditure	1,931	0	0	
Cash payments in relation to deferred capital receipts	0	(143)	0	
Total Adjustments to Capital Resources	1,931	549	0	
Total Adjustments - Group	(73,335)	0	0	
Less: Chief Constable only adjustments				
Pensions Costs	66,403	0	0	
Holiday pay	776	0	0	
Total Adjustments – PCC	(6,156)	0	0	

#### The Group and Police and Crime Commissioner for West Mercia Statement of Accounts 2019/20

Notes to the Financial Statements

		s	
	Police Fund Balance	Capital Receipts Reserve	Capital Grants Unapplied
2018/19	£000	£000	£000
Adjustments to the Revenue Resources			
Amounts by which income and expenditure included in the CIES are different from revenue for the year calculated in accordance with statutory requirements:			
Pensions Costs (transferred to or from Pensions Reserve) *	(154,271)	0	0
Council tax (transfers to or from Collection Fund)	209	0	0
Holiday pay (transferred to the Accumulated Absences Reserve)	(314)	0	0
Reversal of entries included in the Surplus or Deficit on the Provision of Services in relation to capital expenditure (these items charged to the CAA)	(11,204)	0	0
Total Adjustments to Revenue Resources	(165,580)	0	0
Adjustments between Revenue and Capital Resources			
Transfer of non-current asset sale proceeds from revenue to the Capital Receipts Reserve	39	(39)	0
Statutory provision for the repayment of debt (transfer from the CAA)	1,295	0	0
Capital expenditure financed from revenue balances (transfer to the CAA)	125	0	0
Total Adjustments between Revenue and Capital Resources	1,459	(39)	0
Adjustments to Capital Resources			
Application of capital receipts to finance capital expenditure	0	315	0
Application of capital grants to finance capital expenditure	3,187	0	0
Cash payments in relation to deferred capital receipts	0	(143)	0
Total Adjustments to Capital Resources	3,187	172	0
Total Adjustments - Group	(160,934)	133	0
Less: Chief Constable only adjustments			
Pensions Costs *	153,533	0	0
Holiday pay	314	0	0
Total Adjustments - PCC	(7,087)	133	0

\* 2018/19's comparative figures have been restated to reflect the change in treatment of the Interest on Plan Assets as explained previously.

#### 8. Usable Reserves

The PCC holds all of the Group's reserves. This note sets out the amounts set aside from the Police Fund Balances into earmarked reserves to provide financing for future expenditure plans and the amounts used from earmarked reserves to meet Police Fund expenditure in 2018/19.

PCC and Group	Balance at 1 April 2018	Transfers out 2018/19	Transfers in 2018/19	Balance at 31 March 2019	Transfers out 2019/20	Transfers in 2019/20	Balance at 31 March 2020
Earmarked Reserves	£000£	£000	£000	000£	£000£	£000	£000£
Budget Reserve	(5,444)	4,721	(190)	(913)	913	0	0
Transformation	(2,002)	1,104	(1,861)	(2,759)	2,759	0	0
Investment in Infrastructure	(13,315)	12,551	(4,059)	(4,823)	4,823	(1,083)	(1,083)
CCTV Reserve and other PCC Initiatives	(880)	98	(485)	(1,267)	478	(746)	(1,535)
Asbestos	(400)	400	0	0	0	0	0
Collaboration	(300)	0	0	(300)	300	0	0
Demand Management	(500)	0	0	(500)	500	0	0
Income Risk	(500)	0	0	(500)	500	0	0
Legal & Insurance claims	(300)	0	0	(300)	143	(500)	(657)
Redundancy	(800)	400	0	(400)	400	0	0
Road Safety	(956)	49	(657)	(1,564)	75	(286)	(1,775)
YJS	(389)	29	(177)	(537)	216	(32)	(354)
General Reserve	(10,587)	0	0	(10,587)	1,000	0	(9,587)
Total Earmarked Reserves	(36,373)	19,352	(7,429)	(24,450)	12,107	(2,647)	(14,990)
Capital Receipts Reserve	(133)	316	(183)	0	692	(692)	0
Capital Grants Reserve	0	0	0	0	0	0	0
Total Usable Reserves	(36,506)	19,668	(7,612)	(24,450)	12,799	(3,339)	(14,990)

Capital receipts and capital grants have been used to fund capital expenditure in 2019/20. The purposes of the Earmarked Reserves are as follows:

- **Budget Reserve** to support the budget as required;
- **Investment in Infrastructure Reserve** is held to support delivery of the Capital Programme and has also been used to fund the settlement to Warwickshire Police in 2018/19;
- **CCTV Reserve and other PCC Initiatives Reserve** is held to support the delivery of certain PCC initiatives;
- Asbestos, Collaboration, Demand Management, Income, Legal & Insurance and Redundancy Reserves were created to address specific risks identified;
- **Road Safety Reserve** is the reserves held by the Safer Roads Partnership to be invested into road safety;
- **YJS** is the balance of the income and expenditure relating to the Youth Justice Service;
- **General Reserve** has been created to meet unexpected, unusual and one-off events.

### 9. Unusable reserves

The Pensions Reserve and Accumulated Absences Reserves are held by the Chief Constable and all other unusable reserves are held by the PCC. Unusable reserves are consolidated in the Group Accounts. The unusable reserves can be summarised as follows:

PCC 31 March 2019 £000	Group 31 March 2019 £000		PCC 31 March 2020 £000	Group 31 March 2020 £000
(9,831)	(9,831)	Revaluation Reserve	(10,094)	(10,094)
(28,151)	(28,151)	Capital Adjustment Account	(22,852)	(22,852)
(3,737)	(3,737)	Deferred Capital Receipts Reserve	(3,594)	(3,594)
(1,352)	(1,352)	Collection Fund Adjustment Account	(1,372)	(1,372)
6,418	2,737,422	Pension Reserve	7,968	2,604,102
0	3,764	Accumulated Absences Account	0	4,540
(36,653)	2,698,115	Total Group Unusable Reserves	(29,944)	2,570,730

## (i) Revaluation Reserve

The Revaluation Reserve contains the gains made by the Group arising from increases in the value of its PPE and Intangible Assets. The balance is reduced when assets with accumulated gains are:

- re-valued downwards or impaired and the gains are lost;
- used in the provision of services and the gains are consumed through depreciation; or
- disposed of and the gains are realised.

The Reserve contains only revaluation gains accumulated since 1 April 2007, the date that the Reserve was created. Accumulated gains arising before that date are consolidated into the balance on the Capital Adjustment Account.

2018/19			2019/20	
£000	£000		£000	£000
	(8,962)	Group and PCC Balance as at 1 April		(9,831)
(1,764)		Upward revaluation of assets	(1,530)	
835		Downward revaluation of assets and impairment losses not charged to the Surplus or Deficit on the Provision of Services	1,111	
	(929)	Surplus or deficit on revaluation of non-current assets not posted to the Surplus or Deficit on the Provision of Services (Other Comprehensive Income and Expenditure)		(419)
60		Difference between fair value depreciation and historical cost depreciation	70	
0		Accumulated gains on assets sold or scrapped	86	
	60	Amount written off to the Capital Adjustment Account		156
	(9,831)	Group and PCC Balance as at 31 March		(10,094)

## (ii) Capital Adjustment Account

The Capital Adjustment Account absorbs the timing differences arising from the different arrangements for accounting for the consumption of non-current assets and for financing the acquisition, construction or enhancement of those assets under statutory provisions. The Account is debited with the cost of acquisition, construction or enhancement as depreciation, impairment losses and amortisations are charged to the CIES (with reconciling postings from the Revaluation Reserve to convert fair value figures to an historical cost basis). The Account is credited with the amounts set aside by the PCC as finance for the costs of acquisition, construction and enhancement. The Account also contains revaluation gains accumulated on PPE before 1 April 2007, the date that the Revaluation Reserve was created to hold such gains.

2018/19			2019/20	
£000£	£000£		£000	£000£
	(34,373)	Group and PCC Balance as at 1 April		(28,151)
		Reversal of items relating to capital expenditure debited or credited to the CIES:		
7,113		Charges for depreciation and impairment of non-current assets	6,547	
3,525		Revaluation losses (gains) on PPE	1,584	
831		Amortisation of intangible assets	671	
741		Amounts of non-current assets written off on disposal as part of the gain/loss on disposal to the CIES	1,580	
51		Revenue expenditure funded from capital under statute	17	
(1,112)		Donated Assets	(593)	
	11,149	Net written out amount of the cost of non-current assets consumed in the year		9,806

	(28,151)	Group and PCC Balance as at 31 March		(22,852)
	(5)	Movements in the market value of Investment Properties debited or credited to the CIES		5
	(4,922)			(4,512)
(388)		Capital expenditure charged against the General Fund	(26)	
263		Capital expenditure funded from Reserves (2018/19 Note £341k reversal re Telematics (see Note 20) less use of reserves in year to fund capital £78k.)	(43)	
(1,295)		Statutory provision for the financing of capital investment charged against the General Fund	(1,820)	
0		Application of grants to capital financing from the Capital Grants Unapplied Account	0	
(3,187)		Capital grants and contributions credited to the CIES that have been applied to capital financing	(1,931)	
(315)		Use of the Capital Receipts Reserve to finance new capital expenditure	(692)	
		Capital financing applied in the year:		

#### (iii) Pensions Reserve

Payments for the cost of post employment benefits and the associated liability are shown in the Chief Constable's Accounts, except for the element that relates specifically to the PCC's employees. The Pensions Reserve absorbs the timing differences arising from the different arrangements for accounting for post employment benefits and for funding benefits in accordance with statutory provisions. The Group Accounts for post employment benefits in the CIES as the benefits are earned by employees accruing years of service, updating the liabilities recognised to reflect inflation, changing assumptions and investment returns on any resources set aside to meet the costs. However, statutory arrangements require benefits earned to be financed as the Group makes employers contributions to pension funds or eventually pays any pensions for which he is directly responsible. The debit balance on the Pensions Reserve therefore shows a substantial shortfall in the benefits earned by past and current employees and the resources the Group has set aside to meet them. The statutory arrangements will ensure that funding will have been set aside by the time the benefits are due to be paid and that the Group can continue to meet the liability in the Chief Constable's Accounts. The liability is made up as follows:

PCC 2018/19 Restated £000	Group 2018/19 Restated £000		PCC 2019/20 £000	Group 2019/20 £000
2,851	2,509,726	Balance as at 1 April	6,418	2,737,422
2,829	73,425	Re-measurement of the net defined benefit liability (Other Comprehensive Income and Expenditure) *	746	(200,301)
1,104	224,352	Reversal of items relating to retirement benefits debited or credited to the Surplus or Deficit on the Provision of Services in the CIES *	1,299	134,525
(366)	(70,081)	Employer's pensions contributions and direct payments to pensioners payable in the year	(495)	(67,544)
6,418	2,737,422	Balance as at 31 March	7,968	2,604,102

\* 2018/19's comparative figures have been restated to reflect the change in treatment of the Interest on Plan Assets as explained previously.

## (iv) Collection Fund Adjustment Account

The Collection Fund Adjustment Account manages the differences arising from the recognition of council tax income in the CIES as it falls due from council tax payers compared with the statutory arrangements for paying across amounts to the Police Fund from the Collection Fund.

2018/19 £000		2019/20 £000
(1,143)	Group and PCC Balance as at 1 April	(1,352)
(209)	Amount by which council tax income credited to the Comprehensive Income and Expenditure Statement is different from council tax income calculated for the year in accordance with statutory requirements	(20)
(1,352)	Group and PCC Balance as at 31 March	(1,372)

#### (v) Accumulated Absences Account

The cost of employment benefits and the associated Accumulated Absences liability is shown in the Chief Constable's Accounts. The Accumulated Absences Account absorbs the

differences that would otherwise arise on the Police Fund Balance from accruing for compensated absences earned but not taken in the year, e.g. time off in lieu carried forward at 31 March 2019. Statutory arrangements require that the impact on the Police Fund Balance is neutralised by transfers to or from the Account.

2018/19			2019/20	
£000	£000£		£000	£000
	3,450	Group and Chief Constable Balance as at 1 April		3,764
(3,450)		Cancellation of accrual made at the end of the preceding year	(3,764)	
3,764		Amount accrued at the end of the current year	4,540	
	314	Amount by which officer remuneration charged to the CIES on an accruals basis is different from remuneration chargeable in the year in accordance with statutory requirements		776
	3,764	Group and PCC Balance as at 31 March		4,540

## (vi) Deferred Capital Receipts Reserve

The Deferred Capital Receipts Reserve holds the gains recognised on the disposal of noncurrent assets but for which cash settlement has yet to take place. Under statutory arrangements, the Group does not treat these gains as usable for financing new capital expenditure until they are backed by cash receipts. When the deferred cash settlement eventually takes place, amounts are transferred to the Capital Receipts Reserve. The balance relates to the Finance Lease arrangement with Hereford & Worcester Fire Authority amounting to £3.446m (see Note 19 (i)) and to the disposal of the West Mercia Police share of the Central Counties' Air Operations Unit helicopter in the sum of £0.291m (Note 14).

2018/19 £000		2019/20 £000
(3,880)	Balance as at 1 April	(3,737)
143	Transfer to the Capital Receipts Reserve upon receipt of cash	143
(3,737)	Balance as at 31 March	(3,594)

## 10. Intra-Group funding arrangements between the PCC and the Chief Constable

The treatment of transactions and balances within the Group Accounts is set out in Note 3.

The Intra-Group funding arrangement is eliminated on consolidation of the Group Accounts, a treatment adopted for any transactions between the PCC and Chief Constable. The guarantee from the PCC in respect of the resources consumed by the Chief Constable in 2019/20 amounts to £243.6m (£222.8m in 2018/19). This is included within the Net Cost of Policing Services in the CIES, in line with current best practice for the preparation of Police Accounts.

The PCC's Balance Sheet includes an Intra-Group Debtor of £0.8m (£12.6m in 2018/19) being the net balance of funding not settled between the PCC and Chief Constable as at the 31 March; this relates mainly to the balance of Debtors and Creditors shown in each of the single-entity accounts as at this date.

The calculation of the Intra-Group funding is set out in the following table:

2018/19 Restated £000		2019/20 £000
352,267	Chief Constable's Cost of Services	274,933
63,669	Interest on the net defined benefit liability *	66,922
(39,326)	Home Office grant towards the cost of retirement	(31,075)
70,596	Re-measurement of the net defined benefit liability *	(201,273)
447,206	Resources consumed	109,507
	Items removed through the MIRS	
(224,129)	Movement in pensions liability	134,870
(314)	Movement in accumulated absences liability	(776)
222,763	Total resources consumed for the year by the Chief Constable and funded by the PCC	243,601

\* 2018/19's comparative figures have been restated to reflect the change in treatment of the Interest on Plan Assets as explained previously.

# 11. Financing and Investment Income and Expenditure

PCC Restated 2018/19 £000	Group Restated 2018/19 £000		PCC 2019/20 £000	Group 2019/20 £000
469	469	Interest payable	664	664
(69)	(69)	Interest receivable	(105)	(105)
(180)	(180)	Other interest receivable – Finance Lease income	(177)	(177)
(52)	(52)	Income and expenditure in relation to investment properties and changes in their fair value	(107)	(107)
168	168	Total	275	275
72	63,741	Net interest on the net defined benefit liability*	153	67,075
240	63,909	Total for the Group	428	67,350

\* A Prior Period Adjustment has been made to 2018/19's figures to reflect a change in 2019/20 in respect of where Pensions Interest on Assets has been shown in the CIES. Net interest on the net defined benefit liability in the table above now includes £7.223m of income in 2018/19 (PCC element: £0.28m) moved from Re-measurement of the net defined benefit liability.

# 12. Taxation and Non-Specific Grant Income

2018/19 £000	2018/19 £000		2019/20 £000	2019/20 £000
	(86,805)	Council tax precepts		(96,462)
(65,422)		Police Grant	(66,844)	
(42,780)		Ex-DCLG Formula Funding	(43,630)	
(9,200)		Local Council Tax Support Grant	(9,200)	
(2,775)		Council Tax Freeze Grant	(2,775)	

	(250,607)	Taxation and Non-Specific Grant Income – The Group		(252,510)
	(39,326)	Home Office grant towards the cost of retirement benefits		(31,075)
	(211,281)	Taxation and Non-Specific Grant Income - PCC		(221,435)
	(124,476)	Total Non-specific Grant Income		(124,973)
(3,569)		Capital Contributions	(1,778)	
(730)		Capital Grants	(746)	

## 13. Grant Income

The PCC and Group credited the following grants, contributions and donations to the CIES in 2018/19:

2018/19 £000		2019/20 £000
(211,281)	Credited to Taxation and Non Specific Grant Income - PCC, as per Note 12	(221,435)
(39,326)	Home Office Grant towards the cost of retirement benefits in Chief Constable Accounts	(31,075)
(250,607)	Credited to Taxation and Non Specific Grant Income - Group	(252,510)
	Credited to Services	
(2,369)	Speed Awareness Contributions	(2,224)
(1,463)	Victim Support Services	(1,470)
(1,196)	Youth Justice Board – Effective Practice Grant	(1,201)
(448)	DBS Vetting Service Fees	(418)
(174)	Proceeds of Crime Contributions	(296)
(96)	National Cyber Specialist Program	(151)
0	MOD Covenant Fund	(75)
(71)	Emergency Services Network	(66)
0	Police Care UK Mental Health	(54)
(12)	One Public Estate Grant	(50)
(44)	Communications Capabilities Development Programme	(47)
(56)	Protective Security Grant	(36)
(33)	AUP Armed Uplift	(28)
0	Other minor grants	(9)
(5,962)	Total Credited to Services – PCC and Group	(6,125)

The Group received a revenue grant in 2016/17 related to the introduction of the Emergency Services Network, the replacement of the national airwave radio system amounting to  $\pounds 0.841$ m. Although the grant initially related to the 2017/18 financial year, as there has only been minimal relevant spend relating to the Emergency Services Network since then ( $\pounds 0.071$ m in 2018/19 and  $\pounds 0.066$ m in 2019/20 shown above, plus  $\pounds 0.003$ m to fund related capital expenditure) the balance of  $\pounds 0.702$ m is still being recognised as a receipt in advance.

The Group has also received capital grants and contributions that have yet to be recognised as income as they have conditions attached to them that will require the monies to be returned to the provider if the conditions are not met. The balances at the year end are as follows:

31 March 2019		31 March 2020
£000		£000£
(104)	Telford & Wrekin Council for Safety Cameras	(104)
0	DfT Laser Scanners Grant for Forensic Collision Investigation	(20)
(104)	Total	(124)

## 14. Pooled budgets and joint operations

## Alliance with Warwickshire Police

West Mercia Police and Warwickshire Police operated in an 'alliance' that provided an opportunity for the two neighbouring forces to work closely together and to share resources and assets. Each PCC retained strategic control and their own sovereignty, finances, estates and identity and each Chief Constable retained operational independency. From 1 April 2019, Local Policing was "non-pooled" and operated independently for each Force during 2019/20. The alliance itself ceased on 1 April 2020.

The pooled costs resulting from the alliance policing model are set out in the following table. Relevant costs were shared across the entities in line with the cost sharing arrangements, West Mercia 69%, Warwickshire 31%. The governance arrangements and resulting treatment of transactions and balances is set out in Note 3.

2018/19 £000		2019/20 £000
(80,752)	Contribution from Warwickshire	(31,694)
(179,735)	Contribution from West Mercia	(70,556)
(260,487)	Total Funding provided to the Alliance	(102,250)
222,454	Pay and allowances	66,791
5,831	Transport costs	5,394
30,732	Supplies and Services	29,498
9,425	Third Party Payments	9,124
(7,955)	Income	(8,557)
260,487	Total Expenditure (pooled)	102,250

## Place Partnership Limited

Place Partnership Limited (PPL) is a single asset management company co-owned by West Mercia Police, Warwickshire Police, Worcestershire County Council and Hereford & Worcester Fire Authority that commenced business on 1 September 2015. Each party has equal shares and equal voting rights. PPL has been classified as a Joint Operation, because there is joint control and the activity of the arrangement is primarily to provide services to the parties within the parties' boundaries. With effect from 1 April 2019, Redditch Borough Council and Worcester City Council ceased to be shareholders of PPL; West Mercia's share of assets and liabilities (including pensions) was revised in 2019/20 to reflect this change. In 2019/20, the

operating costs for West Mercia Police were £8.197m (£8.095m in 2018/19) and this is reflected in the CIES. PPL has not been fully consolidated into West Mercia Police's Accounts as a Joint Operation, because there is no material difference to the costs already reflected.

As stated in Note 6, in March 2020 Worcestershire County Council gave notice of its intention to exit the joint operation known as Place Partnership Limited (PPL) effective from 1<sup>st</sup> April 2021. The remaining partners are considering their response.

West Mercia Police's share of PPL's Local Government Pension Scheme assets and liabilities as at 31 March 2020 have been incorporated into the Accounts and are shown separately in the tables in Note 36. The actuaries assessed both the total assets and total liabilities relating to PPL as £33.666m as at 31 March 2019 (West Mercia's share being 37.7%): a net liability of zero. In assessing this position the actuaries have taken into account the guarantee that is in place between the partners and PPL to ensure that PPL's pension position is fully funded at inception and at the year end.

## West Midlands Regional Organised Crime Unit

The West Midlands Regional Organised Crime Unit (WMROCU) is a collaboration between the police forces of Staffordshire, Warwickshire, West Midlands and West Mercia to fight organised crime across the region.

The aim of WMROCU is to reduce the impact and increase the disruption of serious and organised crime within the region and beyond. West Midlands Police acts as the lead force for this joint arrangement and provides the financial management service for this unit.

The unit is funded in part by force contributions and also by grants from the Home Office and the National Cyber Security Programme (NCSP). The revenue account for this unit covers all operating costs. The details are as follows:

2018/19		2019/20
£000		£000
(13,475)	Contribution from West Midlands Police	(14,026)
(3,789)	Contribution from West Mercia Police	(3,783)
(3,681)	Contribution from Staffordshire Police	(3,675)
(1,840)	Contribution from Warwickshire Police	(1,837)
(2,399)	WMROCU Grant	(2,399)
(270)	National Cyber Security Programme funding	(270)
(165)	Regional Asset Recovery Team grant	(166)
(532)	ROCU Reserves	(693)
(1,784)	PTF Grants	(1,134)
(625)	Additional Home Office funding (grant provided at year end in 2018/19) *	0
(28,560)	Total funding provided to the WMROCU	(27,983)
1,056	Regional Asset Recovery Team (RART)	995
165	RART – ACE team	196
645	Regional Cyber Crime Unit	637
315	Regional Fraud Team	288
927	Regional Prisons Intelligence Unit	922
943	UKPPS (protected persons)	8

Notes to the Financial Statements

56	Operational Security (OPSY)	61
46	Regional Government Agency Intelligence Network (GAIN)	50
1,181	Command Team	1,533
5,484	Regional Confidential Unit	5,527
716	TIDU – Technical Intelligence	624
180	Enabling Services	305
4,473	SOCU	4,628
7,850	Regional Surveillance Unit (FSU)	8,266
259	Threat Assessment Team (ROCTA)	122
474	Disruption Team	266
3,165	Other Regional Operations	3,555
625	Additional Contribution to Reserves *	0
28,560	Total Expenditure	27,983
0	Total Net Expenditure	0

\* The additional £0.625m Home Office grant was provided in March 2019 to be used in 2019/20. Therefore the grant has been shown as income in 2018/19 and then contributed to reserves. In 2019/20 the grant was released to ROCU for the provision of services.

# National Police Air Service (NPAS)

NPAS was set up by the Home Office with effect from 2 October 2012 with administration of the service being provided by the Chief Constable of West Yorkshire. NPAS does not constitute a jointly controlled operation and so the PCC only accounts for the expense of payments to NPAS amounting to £0.502m in 2019/20, (£0.388m in 2018/19) and not for a share of the assets or liabilities.

As part of the transfer arrangements, the PCC receives an annual payment from NPAS to reflect the value of the assets transferred from West Mercia on inception of NPAS. NPAS's liability to the PCC is shown in the PCC's balance sheet as a long term debtor of £0.052m and a short term debtor of £0.079m, representing the discounted value of future expected cash flows in 2019/20 and subsequent years. Future payments from NPAS will be offset against these debtors and an annual interest amount credited to the CIES.

# 15. Exit Packages

In order to make savings as part of the Medium Term Financial Plan it has been necessary to review how police services are delivered. As a result a number of exit packages have been approved during 2019/20.

Exit packages include charges by the LGPS in respect of benefits paid before normal retirement age. There were no compromise agreements covering the 2019/20 exit packages. Two of the employees will not leave the organisation until after 1 April 2020 and a provision of £0.149m has been set aside to meet these costs (see Note 29 below). The number of exit packages resulting from redundant posts with total cost per band is set out in the table:

Notes to the Financial Statements

Exit Package cost band (including	Number of E	xit Packages	Total cost of Exit Packages in each band			
special payments)	2018/19	2019/20	2018/19 £000	2019/20 £000		
£0 - £20,000	17	5	257	48		
£20,001 - £40,000	8	1	239	34		
£40,001 - £60,000	1	1	42	45		
£60,001 - £80,000	2	0	135	0		
£80,001 - £100,000	1	1	83	80		
£100,001 - £150,000	3	2	366	280		
£150,001 +	2	2	397	366		
Total	34	12	1,519	853		

# 16. Officers' Remuneration

Regulation 7(3) of the Accounts and Audit Regulations 2015 sets out the information to be disclosed to increase transparency and accountability in Local Government for reporting remuneration of senior employees and senior police officers. Remuneration includes all sums paid to or receivable by an employee and expense allowance chargeable to tax, including non-cash benefits in kind. The relevant remuneration information is as follows:

# Senior Officer and Relevant Police Officer Emoluments:

		Salary, Fees & Allowances	Bonuses	Expenses Allowances	Benefits in Kind (e.g. car allowance)	Other Payments (Police Officers only)	Exit Packages	Pension Contributions	Total
		3	3	3	3	3	3	3	£
Chief Constable - Mr	2019/20	151,317	0	0	8,569	4,281	0	46,908	211,075
A Bangham	2018/19	147,923	0	0	8,395	4,281	0	35,797	196,396
Doputy Chief	2019/20	72,284	0	0	3,000	2,150	0	22,408	99,842
Deputy Chief Constable 1 – Note 1	2018/19	122,031	0	0	7,241	3,685	0	29,532	162,489
Deputy Chief	2019/20	29,833	0	0	1,243	875	0	9,248	41,199
Constable 2 – Note 2	2018/19	0	0	0	0	0	0	0	0
Asst Chief Constable	2019/20	108,318	0	0	6,982	2,500	0	33,578	151,378
1 – Note 3	2018/19	105,259	0	0	7,150	2,635	0	25,473	140,517
								,	,
Asst Chief Constable	2019/20	106,788	0	0	7,378	4,281	0	33,104	151,551
2 – Note 4	2018/19	72,934	0	0	6,029	3,119	0	17,650	99,732
Asst Chief Constable	2019/20	91,180	0	0	1,239	0	0	27,466	119,885
3 – Note 5	2018/19	01,100	0	0	0	0	0	0	0
Asst Chief Constable 4 – Note 6	2019/20	86,161	0	0	1,239	0	0	25,620	113,020
	2018/19	0	0	0	0	0	0	0	0

### Notes to the Financial Statements

Director of Business Services – Note 7		2019/20	85,514	0	0	1,239	0	0	12,143	98,896
		2018/19	0	0	0	0	0	0	0	0
Head of C	ommercial	2019/20	40,573	0	0	0	0	0	5,761	46,334
Services –		2018/19	0	0	0	0	0	0	0	0
Police & C Commissio		2019/20	76,500	0	0	0	0	0	10,863	87,363
Note 4		2018/19	76,375	0	0	0	0	0	10,845	87,220
		2019/20	E1 000	0	0		0	0	7.040	E9 040
Deputy PC	C – Note 5	2019/20	51,000 49,223	0	0	0	0	0	7,242 6,991	58,242 56,214
			10,220	0	0				0,001	00,211
Chief Exec	cutive to the	2019/20	99,900	0	1,239	0	0	0	14,186	115,325
PCC		2018/19	99,900	0	1,239	0	0	0	14,186	115,325
_		2019/20	59,361	0	0	0	0	0	8,429	67,790
Treasurer to the PCC – Note 6		2018/19	54,311	0	0	0	0	0	7,712	62,023
Notes:									-	
1	Left the For	rce on 31 Oct	ober 2019.							
2	Commence	ed in post on (	6 January 20	20.						
3	Left the For	rce on 12 Ma	rch 2020.							
4	Commence	ed in post on a	3 July 2018;	acted up	to DCC	from 21 Octol	ber 2019 to 5	January 202	20.	
5	Acted up fr	om Chief Sup	erintendent	to ACC f	rom 21 C	ctober 2019 t	to 29 Decemb	er 2019		
6	Acting up fi	rom Chief Su	perintendent	to ACC	from 2 Ma	arch 2020.				
7	New post - March 2020		romoted fror	n 21 Oct	ober 201	9 to 20 Decer	mber 2019; pr	omoted per	manently fro	m 18
8	was in an a		nd was empl				ovember 2019 with the costs			
9	Warwickshi	The post of Treasurer to the Commissioner in the PCC's office was shared 50/50 between the West Mercia and Narwickshire PCCs up until 8 October 2019. The Treasurer is employed by West Mercia PCC: the whole salary for his post is shown in the table above.								
*	Assistant C	hief Officers	from Warwic	kshire Po	olice were	e pooled and	rom West Me the expenditu ief Constable	re was shar	ed between	the two

Senior police officers and police staff receiving more than £50,000 remuneration for the year (excluding employer's pension contributions) and including Senior Officers listed above were paid the following amounts:

Number of Employees			Number of Employees		
Group	PCC	Remuneration Band	Group	PCC	
2018/19	2018/19		2019/20	2019/20	
118	2	£50,000 - £54,999	140	2	
74	3	£55,000 - £59,999	115	2	
25	1	£60,000 - £64,999	27	0	

#### Notes to the Financial Statements

248	8	Total	324	6
1	0	£155,000 - £159,999	1	0
1	0	£125,000 - £129,999	0	0
0	0	£115,000 - £119,999	1	0
1	0	£110,000 - £114,999	1	0
0	0	£105,000 - £109,999	0	0
1	1	£100,000 - £104,999	1	1
0	0	£95,000 - £99,999	0	0
2	0	£90,000 - £94,999	1	0
0	0	£85,000 - £89,999	3	0
6	0	£80,000 - £84,999	7	0
4	1	£75,000 - £79,999	5	1
6	0	£70,000 - £74,999	9	0
9	0	£65,000 - £69,999	13	0

# 17. External Audit Costs

The Group has incurred £40,818 (£40,818 in 2018/19) in relation to the Statement of Accounts statutory audit provided by the Group's external auditors, Grant Thornton. The PCC's share of the audit fees is £26,380 (£26,380 in 2018/19) and the Chief Constable's share is £14,438 (£14,438 in 2018/19). A rebate of £1,750 was received from Public Sector Audit Appointments in respect of the Chief Constable's audit fees for 2018/19.

Grant Thornton provided no non-audit services during the year (nil in 2018/19).

# 18. Related Parties

The PCC and the Chief Constable are intrinsically related. The PCC empowers the Chief Constable through the scheme of consent and provides funding to meet expenditure incurred by the Chief Constable on behalf of the PCC. A full explanation of this relationship is set out in Note 3 to the Accounts.

The Group is required to disclose material transactions with related parties; bodies or individuals that have the potential to control or influence the Group or to be controlled or influenced by the Group. Disclosure of these transactions allows readers to assess the extent to which the Group might have been constrained in its ability to operate independently or might have secured the ability to limit another party's ability to bargain or deal freely with the Group.

Central government has significant influence over the general operations of the Group. It is responsible for providing the statutory framework within which the Group operates, provides the majority of its funding in the form of grants and prescribes the terms of many of the transactions that the Group has with other parties (e.g. council tax bills). Grants received from government are set out in Notes 12 and 13.

The PCC has direct control over the Group's finances, including making crime and disorder reduction grants and is responsible for setting the Police and Crime Plan. The Chief Constable

retains operational independence and operates within the budget set by the PCC, to deliver the aims and objectives set out in the Police and Crime Plan. Section 28 of the Police Reform and Social Responsibility Act 2011 requires that the local authorities covered by the police area must establish a Police and Crime Panel (PCP) for that area. The PCP scrutinises the decisions of the PCC, reviews the Police and Crime Plan and has a right of veto over the precept.

Worcestershire County Council administers the LGPS and provides payroll services to the Group. The administration of the police pension schemes is provided by XPS Pensions Group. The PCC and Chief Constable participate in various partnerships with a range of public bodies, the most significant of which was the Alliance under a Section 22 Agreement with Warwickshire Police, which ceased on 31 March 2020. Details of the transactions with other public bodies participating in joint arrangements are set out in Note 14 to the Accounts. The Alliance with Warwickshire Police involved a cross-charge in and cross-charge out in 2019/20 of £10.4m (£39.4m in 2018/19) and £19.1m (£48.6m in 2018/19) respectively as shown in the table below. The cross-charges are much lower in 2019/20 compared to 2018/19 mainly due to the "non-pooling" of Local Policing from 1 April 2019.

As explained in Note 14, Place Partnership Limited (PPL) is a single asset management company co-owned by West Mercia Police, Warwickshire Police, Worcestershire County Council and Hereford & Worcester Fire Authority that commenced business on 1 September 2015. Each party holds two shares of £1 each; the PCC and the Chief Constable each held one share of West Mercia Police's shares at the start of the year, with the Chief Constable's share transferring to the PCC on 6 December 2019. The PCC and Chief Constable receive no remuneration from PPL. The PCC's Chief Executive was a Director of PPL until 22 November 2019 and also received no benefit or remuneration. The Deputy PCC became a Director of PPL in April 2020.

The Deputy PCC is a County Councillor for Worcestershire and a District Councillor in Wyre Forest, and the PCC's sister is also a District Councillors in Wyre Forest. No personal benefit is obtained by them from these positions. In 2019/20, the Group incurred spend of £0.461m with Worcestershire County Council (rental, room hire, grants and other items of general expenditure) and £0.156m with Wyre Forest District Council (mainly business rates).

During 2017/18, the PCC submitted a business case to the Home Office proposing that the governance responsibilities for the functions of the Fire and Rescue Authority transfer to the PCC. The Home Secretary notified the PCC of the Home Office's decision to accept the proposal on 26th March 2018. However, the Home Secretary's decision was challenged by both Shropshire Fire and Rescue Authority and Hereford & Worcester Fire and Rescue Authority and was subject to Judicial Review. The Home Secretary's decision was upheld by the High Court on 29 July 2019 and the Court of Appeal refused permission to appeal. However, due to the passage of time since the original business case was first submitted, the Policing Minister has requested an updated business case and has stated that due to the timescales involved in considering this and implementing any necessary legislation, if approved by the Home Secretary, any transfer of responsibility would not take place until after the May 2021 PCC elections.

The following table shows the extent of the Force's expenditure and income with other local authorities, police forces and PPL.

#### Notes to the Financial Statements

	Expenditure	Income
	£000	£000£
Warwickshire Police Strategic Alliance S23 Agreement cross-charges	10,350	(19,105)
Local Authorities in the Policing Area	3,964	(1,659)
Other Local Authorities	138	(7)
Seconded Police Officers	0	(697)
Other Police Forces	7,104	(1,388)
Place Partnership Limited	8,197	0
Total	29,753	(22,856)

There are no other related party transactions for the PCC and Chief Constable other than those set out above, which require adjustment of or disclosure in the financial statements or the accompanying notes. All contracts have been entered into in compliance with the Scheme of Delegation and Financial and Contract Regulations 2018/19. The following table shows the five suppliers with which the Group incurred the greatest expenditure in 2019/20 (excluding PPL):

	Expenditure £000
West Midlands Police	4,981
Specialist Computer Centres PLC	3,307
Noonan Services Group	2,185
Outcome Delivery Network Limited	1,951
Care and Custody (Health) Limited	1,784

# 19. Leases

The cost of operating leases is shown in the Chief Constable's Accounts to reflect the day-today direction and control the Chief Constable exercises over the resources acquired. However the PCC holds ultimate responsibility for entering into lease arrangements.

# The Group as Lessee

The PCC occupies 24 premises (24 in 2018/19) on an operating lease basis. The lease payments due in future years are:

31 March 2019 £000		31 March 2020 £000
490	Not later than one year	559
1,781	Later than one year and not later than five years	1,924
2,377	Later than five years	2,023
4,648	Total PCC and Group	4,506

The amount paid in 2019/20 was £0.7m (£0.8m in 2018/19).

## The Group as Lessor

## (i) Finance Lease

The PCC entered into a partnership with Hereford and Worcester Fire Authority (H&WFA) to build a joint facility in Bromsgrove. The costs of the build were met fully by West Mercia PCC with H&WFA leasing its part of the building over an initial 30 year term, commencing with effect from 1 April 2014. This arrangement has been identified as a finance lease and has a remaining term of 24 years.

The PCC has a gross investment in the lease, made up of the minimum lease payments expected to be received over the remaining term and the residual value anticipated for H&WFA's part of the property when the lease comes to an end. The minimum lease payments comprise settlement of the long-term debtor for the interest in the property acquired by the lessee (see Note 24) and finance income that will be earned by the PCC in future years whilst the debtor remains outstanding. The gross investment is made up of the following amounts:

31 March 2019 £000		31 March 2020 £000
	Finance Lease debtor (net present value of minimum lease payments):	
63	Current	66
2,998	Non-current	2,932
2,939	Unearned finance income	2,762
385	Unguaranteed residual value of property	385
6,385	Gross investment in the lease	6,145

The gross investment in the lease and the minimum lease payments will be received over the following periods:

Gross Investment in the Lease 31 March 2019 £000	Minimum Lease Payments 31 March 2019 £000		Gross Investment in the Lease 31 March 2020 £000	Minimum Lease Payments 31 March 2020 £000
240	240	Not later than one year	240	240
960	960	Later than one year and not later than five years	960	960
5,185	4,800	Later than five years	4,945	4,560
6,385	6,000	Total PCC and Group	6,145	5,760

# (ii) Operating Leases

The PCC leases out property under operating leases for the following purposes:

- for the provision of community services such as the Community Hub in Evesham
- for the tenancy of Hindlip Farm (land only)

Notes to the Financial Statements

• for the provision of equipment on masts

The lease payments receivable in future years are:

31 March 2019 £000		31 March 2020 £000
121	Not later than one year	112
40	Later than one year and not later than five years	24
0	Later than five years	0
161	Total PCC and Group	136

The amount received in 2019/20 was £0.2m (£0.2m in 2018/19).

# 20. Property, Plant and Equipment (PPE)

The PCC holds all the Group's PPE. Assets are strategic in nature and are controlled by the PCC to achieve strategic outcomes.

Assets created under the alliance with the PCC for Warwickshire are jointly controlled and only the PCC's share is held in the Balance Sheet. Where the PCC's share of these assets was originally purchased by the PCC for Warwickshire, they have been donated by the latter to the PCC. The PCC has then made a REFCUS payment to the PCC for Warwickshire equivalent to the expenditure incurred. ICT Equipment Assets amounting to £0.017m (£0.048m in 2018/19) and no ICT Assets Under Construction (£0m in 2018/19) have been treated in this manner. Conversely, where the PCC for Warwickshire's share of these assets was originally purchased by the PCC for West Mercia, they have been donated to the PCC for Warwickshire. The PCC for Warwickshire has then made a grant payment to the PCC equivalent to the expenditure incurred. ICT Equipment Assets amounting to £0.379m (£0.531m in 2018/19) and ICT Assets Under Construction amounting to £0.783m (£0.164m in 2018/19) have been treated in this manner.

PCC and Group Movements in 2019/20	ଞ୍ଚ Land & ତ Buildings	000 <del>3</del> Vehicles	ଞ Plant, O Furniture & Equipment	e Surplus Assets	ຕ Assets ອິປທder Construction	Total PPE £000
Cost or valuation at 1 April 2019	58,869	12,330	20,402	1,825	9,275	102,701
Additions	954	2,153	1,634	0	3,571	8,312
Transfer from / (to) Assets under Construction	2,170	0	0	0	(2,170)	0
Transfer from / (to) Assets Held for Sale	356	0	0	0	0	356
Donated Assets (see Telephony note below)	0	0	17	0	576	593
Revaluation increases / (decreases) recognised in the Revaluation Reserve	(1,464)	0	0	250	0	(1,214)

The movements on the balances of the PPE assets are shown in the following tables:

Net book value at 31 March 2020	56,352	4,483	6,794	2,075	10,469	80,173
At 31 March 2020	(2,750)	(8,515)	(12,173)	0	0	(23,438)
De-recognition – other	0	0	2,647	0	0	2,647
De-recognition – donated	0	0	0	0	0	0
De-recognition – disposals	34	1,398	0	0	0	1,432
Transfer (from) / to Assets Held for Sale	0	0	0	0	0	0
Revaluation increases / (decreases) recognised in the Revaluation Reserve	1,633	0	0	0	0	1,633
Depreciation written out to the Surplus/Deficit on the Provision of Services	(1,254)	(1,884)	(3,409)	0	0	(6,547)
Depreciation written out to the Revaluation Reserve	(70)	0	0	0	0	(70)
Depreciation charge						
At 1 April 2019	(3,093)	(8,029)	(11,411)	0	0	(22,533)
Less Accumulated Depreciation and Impairment						
At 31 March 2020	59,102	12,998	18,967	2,075	10,469	103,611
De-recognition – other	0	0	(2,647)	0	0	(2,647)
De-recognition – donated	0	0	(439)	0	(783)	(1,222)
De-recognition – disposals	(199)	(1,485)	0	0	0	(1,684)
Revaluation increases / (decreases) recognised in the Surplus/Deficit on the Provision of Services	(1,584)	0	0	0	0	(1,584)

During 2019/20, Warwickshire PCC and Chief Constable took the decision not to proceed with the implementation of the Telephony system. This was a joint project with West Mercia PCC and Chief Constable and 31% of the total costs to 31 March 2019 had been donated from West Mercia to Warwickshire and were being shown in the Warwickshire PCC balance sheet as an Asset Under Construction, amounting to £0.576m. REFCUS payments from Warwickshire to West Mercia had been made to fund this expenditure. The Warwickshire portion of the Asset has now been donated back to West Mercia and is shown as a Donated Asset in the table above. The REFCUS payment is still a valid transaction as West Mercia are continuing with the implementation of the Telephony system.

PCC and Group Movements in 2018/19	ස් Land & ම Buildings	0003 Vehicles	ਲ Plant, 6 Furniture & Equipment	ອ Surplus Assets	ອ Basets Bunder Construction	Total PPE £000
Cost or valuation at 1 April 2018	69,711	12,267	21,150	1,855	5,840	110,823
Additions	4,662	1,113	1,892	0	3,340	11,007
Transfer from / (to) Assets under Construction	458	0	4	0	(462)	0
Transfer from / (to) Assets Held for Sale	(480)	0	0	(100)	0	(580)
Donated Assets (see Saab SAFE note below)	0	0	48	0	1,061	1,109
Revaluation increases / (decreases) recognised in the Revaluation Reserve	(11,956)	0	0	70	0	(11,886)
Revaluation increases / (decreases) recognised in the Surplus/Deficit on the Provision of Services	(3,526)	0	0	0	0	(3,526)
De-recognition – disposals	0	(1,050)		0	0	(1,050)
De-recognition – donated	0	0	(531)	0	(164)	(695)
De-recognition – other (see Telematics note below)	0	0	(2,161)	0	(340)	(2,501)
At 31 March 2019	58,869	12,330	20,402	1,825	9,275	102,701
Less Accumulated Depreciation and Impairment						
At 1 April 2018	(14,645)	(6,935)	(9,821)	0	0	(31,401)
Depreciation charge						
Depreciation written out to the Revaluation Reserve	(59)	0	0	0	0	(59)
Depreciation written out to the Surplus/Deficit on the Provision of Services	(1,241)	(2,121)	(3,751)	0	0	(7,113)
Revaluation increases / (decreases) recognised in the Revaluation Reserve	12,725	0	0	0	0	12,725
Transfer (from) / to Assets Held for Sale	127	0	0	0	0	127
De-recognition – disposals	0	1,027	0	0	0	1,027
De-recognition – donated	0	0	0	0	0	0
Be recegnition achaica				0	0	2,161
De-recognition – other	0	0	2,161	0	0	2,101
ů –	0 (3,093)	0 (8,029)	2,161 (11,411)	0	0	(22,533)
De-recognition – other						

During 2018/19, Warwickshire PCC and Chief Constable took the decision not to proceed with the implementation of the Saab SAFE system. This was a joint project with West Mercia PCC and Chief Constable and 31% of the total costs to 31 March 2018 had been donated from West

Mercia to Warwickshire and were being shown in the Warwickshire PCC balance sheet as an Asset Under Construction, amounting to £1.061m. REFCUS payments from Warwickshire to West Mercia had been made to fund this expenditure. The Warwickshire portion of the Asset has now been donated back to West Mercia and is shown as a Donated Asset in the table above. The REFCUS payment is still a valid transaction as West Mercia are continuing with the implementation of the Saab SAFE system.

During 2018/19, Warwickshire and West Mercia decided in the year not to proceed with the full implementation of the Telematics system. This was shown as an Asset Under Construction as at 31 March 2018, amounting to £0.340m and is shown as a de-recognition in the table above. This has now been written-off and all of the previous capital expenditure and capital financing entries (including the REFCUS and donated asset transactions amounting to £0.153m each) have been reversed in accordance with accounting guidance. This resulted in an additional charge to the CIES, reversed in the MIRS, and a corresponding increase in usable reserves.

## Revaluations

The PCC carries out a rolling programme that ensures that all Land and Buildings required to be measured at current value are revalued at least every five years, with desktop valuations being carried out more frequently where appropriate. Further information about the revaluations including the bases used is set out in Accounting Policy xviii. Values for PPE (excluding Surplus Assets) are set out below:

2018/19 PCC and Group		Land and buildings	Vehicles, Plant, Furniture & Equipment	Assets Under Construction	Total 2019/20 PCC and Group
000£		000£	£000	000£	£000£
10,388	Carried at historical cost	0	2,153	10,469	12,622
0	Carried at current value at 31 March 2020	34,860	9,124	0	43,984
27,540	Carried at current value at 31 March 2019	19,356	0	0	19,356
40,415	Carried at current value at 31 March 2018	2,136	0	0	2,136
0	Carried at current value at 31 March 2017	0	0	0	0
78,343	Total Valuations	56,352	11,277	10,469	78,098

Surplus Assets are defined as properties that are not being used to deliver services, but that do not meet the Code's criteria to be classified as either Investment Properties or an Assets Held for Sale. Surplus Assets are valued at fair value and the following table summarises the valuations of these assets, measured using significant observable inputs (Level 2 of the fair value hierarchy):

2018/19 PCC and Group		2019/20 PCC and Group
£000		£000
1,825	Carried at current value at 31 March 2020	2,075
0	Carried at current value at 31 March 2019	0
1,825	Total Valuations	2,075

# 21. Capital Expenditure and Capital Financing

The total amount of capital expenditure incurred in the year is shown in the table below together with the resources used to finance it. Where capital expenditure is to be financed in future years, by charges to revenue as assets are used by the Group, the expenditure results in an increase in the Capital Financing Requirement (CFR), a measure of the capital expenditure incurred historically by the Group that has yet to be financed.

2018/19		2019/20
£000 38,638	Opening Capital Financing Requirement – PCC and Group	£000 44,935
	Capital investment:	
11,007	Property, plant and equipment	8,312
656	Intangible assets	227
50	Revenue expenditure funded from capital under statute	17
	Sources of finance:	
(316)	Capital receipts	(692)
(3,340)	Government grants and other contributions	(1,931)
	Sums set aside from revenue:	
(416)	Direct revenue contributions	(26)
(49)	Contribution from Reserves	(42)
(1,295)	Minimum Revenue Provision	(1,820)
44,935	Closing Capital Financing Requirement – PCC and Group	48,980
	Explanation of movements in the year	
7,591	Increase in underlying need to borrow in respect of capital expenditure not financed by other means (and unsupported by government financial assistance)	5,865
(1,295)	Decrease in underlying need to borrow in respect of Minimum Revenue Provision for the year	(1,820)
6,296	Increase/(Decrease) in Capital Financing Requirement	4,045

# **Capital Commitments**

As at 31 March 2020, the Group had capital commitments of £4.4m (£3.3m as at 31 March 2019), relating mainly to spend on ICT projects that had been ordered during 2019/20 but had not been delivered as at 31 March 2020.

## 22. Investment Properties

Rental income of £0.112m from Evesham Customer Contact Centre has been accounted for in 2019/20 (£0.048m in 2018/19) in the Financing and Investment Income and Expenditure line in the CIES. The rental was re-negotiated with a new tenant with effect from 1 March 2019. There are no restrictions on the PCC's ability to realise the value inherent in its investment property or on the PCC's right to the remittance of income and the proceeds of disposal. The PCC has no contractual obligations to purchase, construct or develop investment property or undertake repairs, maintenance or enhancement. The following table summarises the movement in the fair value of investment properties over the year, measured using significant observable inputs (Level 2 of the fair value hierarchy):

2018/19 £000		2019/20 £000
370	Balance at start of the year – PCC and Group	375
5	Net gains/losses from fair value adjustments	(5)
375	Balance at end of the year – PCC and Group	370

## 23. Intangible Assets

Software is accounted for as intangible assets, to the extent that the software is not an integral part of a particular ICT system and accounted for as part of the hardware item in PPE. All software is given a finite useful life of 5 years. The carrying amount of software assets is amortised on a straight-line basis. The amortisation charge to revenue expenditure is absorbed as an overhead across all divisions of service. It is not possible to quantify exactly how much of the amortisation is attributable to each service heading. Amortisation costs are charged to the Net Cost of Services in the CIES.

Intangible assets created under the Alliance with the PCC for Warwickshire are jointly controlled and only the PCC's share is held in the Balance Sheet. Where the PCC's share of these assets was originally purchased by the PCC for Warwickshire, they have been donated by the latter to the PCC. The PCC has then made a REFCUS payment to the PCC for Warwickshire equivalent to the expenditure incurred. No Intangible Assets have been treated in this manner in 2019/20 (£0.002m in 2018/19). Conversely, where the PCC for Warwickshire's share of these assets was originally purchased by the PCC for Warwickshire been donated to the PCC for Warwickshire. The PCC for Warwickshire has then made a grant payment to the PCC equivalent to the expenditure incurred. Intangible Assets amounting to £0.006m (£0.176m in 2018/19) have been treated in this manner.

2018/19		2019/20
Software £000		Software £000
	Balance at start of year – PCC and Group	
4,471	Gross carrying amounts	4,443
(2,290)	Accumulated amortisation	(2,611)
2,181	Net carrying amount at start of year	1,832

The movement of Intangible Assets during the year is as follows:

Notes to the Financial Statements

656	Additions - purchased	227
0	Additions – transfer from Assets Under Construction	0
2	Donated Assets from Warwickshire PCC	0
(176)	Donated Assets to Warwickshire PCC	(5)
0	Disposals	0
(510)	De-recognition – other	(838)
(831)	Amortisation for the period	(671)
510	De-recognition depreciation – other	838
1,832	Net carrying amount at end of year	1,383
	Comprising:	
4,443	Gross carrying amount	3,827
(2,611)	Accumulated amortisation	(2,444)
1,832	Balance at end of the year – PCC and Group	1,383

# 24. Long-Term Debtors

This note shows money owed to the Group and PCC for funding and services provided on or before 31 March 2019 where the money will be received in excess of one year from this date. The balance mainly relates to NPAS's liability to the PCC in respect of the disposal of the helicopter as explained in Note 14 (£0.052m - with £0.078m being shown as a short-term debtor) and the net investment in the Finance Lease in respect of the partnership with Hereford and Worcester Fire Authority (H&WFA) to build a joint facility in Bromsgrove (£3.383m), as explained in Note 19 (i). These two items are matched by balances held as Deferred Capital Receipts. A pre-payment of 10 years' rental on leased premises at Pershore was made in 2017 and the balance relating to the 6 years from 2021/22 onwards is shown as a long-term debtor.

2018/19 £000		2019/20 £000
4,117	Balance at start of year	3,870
(29)	Pre-payment of rent for Pershore Police Station for 2020/21 moved to short term debtors	(29)
(164)	NPAS – Helicopter (£81k - 2018/19 capital receipt; £78k moved to short term debtors in respect of 2020/21 receipt)	(158)
(60)	Settlements relating to the Finance Lease	(63)
6	Other minor additions / (repayments)	0
3,870	Total	3,620

# 25. Assets Held for Sale

Through the Asset Rationalisation Programme the PCC is actively reducing the extent of land and buildings held for operational purposes. Where the characteristics of an asset matches those set of for asset held for sale in the Code, it is necessary to show assets held for sale separately and ensure the carrying value is estimated in accordance with accounting policy. Further details of the basis for valuation of these assets is set out in Accounting Policy xviii. There are no assets that meet the strict definition of Assets Held for Sale as at 31 March 2020,

due to the sale of Peterchurch Police Station and the transfer back to Operational Assets of Bridgnorth Police Station (2 as at 31 March 2019).

2018/19 £000		2019/20 £000
0	Balance outstanding at start of year	542
	Assets newly classified as held for sale:-	
453	Property, Plant and Equipment	0
89	Revaluation increases recognised in the Revaluation Reserve	0
0	Re-categorisation to Operational Assets	(356)
0	Assets sold	(186)
542	Total	0

The loss of  $\pounds$ 1.117m on disposal of non-current assets shown in the CIES consists of the assets donated to Warwickshire PCC of  $\pounds$ 1.228m plus the loss on disposal of vehicles  $\pounds$ 0.047m, the profit on the sale of Whitchurch Police Station of  $\pounds$ 0.158m.

## 26. Debtors and other current assets

This note shows money owed to the Group and PCC for funding and services provided on or before 31 March 2020 where the money has not been received by this date. Further information regarding Debtors is shown in Notes 30 and 31 – Financial Instruments. Inventories amounting to  $\pounds 0.387m$  ( $\pounds 0.532m$  in 2018/19) are now shown as part of prepayments.

31 March 2019 £000		31 March 2020 £000
1,768	Trade Receivables	913
3,252	Prepayments	1,675
24,797	Other Receivables	18,812
29,817	Group Debtors	21,400
(532)	Less Chief Constable Debtors: Prepayments	(388)
(14,154)	Less Chief Constable Debtors: Other receivables	(10,779)
15,131	PCC Debtors	10,233

# 27. Cash and Cash Equivalents

The balance of the PCC's cash and cash equivalents is made up of the following elements:

31 March 2019 £000		31 March 2020 £000
24	Cash held by the Group	26
492	Bank current accounts	2,816
3,532	Short term deposits	6,001
4,048	Total Group and PCC	8,843

## 28. Creditors

This note shows money owed by the Group and PCC for goods and services purchased and received on or before 31 March 2020 where the money has not been paid by this date. Further information regarding Creditors is shown in Note 30 – Financial Instruments.

31 March 2018 £000		31 March 2019 £000
(4,850)	Trade Payables	(3,786)
(20,456)	Other Payables	(27,832)
(25,306)	Group Creditors	(31,618)
5,873	Less Chief Constable Creditors	14,494
(19,433)	PCC Creditors	(17,124)

# 29. Provisions and Contingent Liabilities

# **Termination Benefits**

This provision was established to meet the costs of voluntary redundancies and early retirements on the grounds of voluntary redundancy, ill-health and injuries agreed during the 2019/20 financial year but falling into the following financial year.

	Termination Benefits £000
Balance at 1 April 2019	0
Additional provisions made in 2019/20	432
Amounts used in 2019/20	0
Balance at 31 March 2020 for the Group and Chief Constable	432

No additional provisions were charged to the CIES in 2019/20 in respect of events or decisions which are likely to give rise to payments in the future.

# Alliance Cessation – Provision

West Mercia Chief Constable and PCC served notice on Warwickshire Chief Constable and PCC on 8 October 2019 that the alliance in its current form would cease. The alliance agreement states that the party serving notice will be liable for all reasonable costs and liabilities arising from the implementation of the exit strategy. A settlement was agreed between the two forces on 30<sup>th</sup> March 2020 at a net cost of £10.5m. This was recognised as a provision in the Group and the PCC's Accounts in 2018/19 as the liability became due once notice was served. Although there was uncertainty around the actual amount payable as at 31 March 2019, thus resulting in the creation of the provision, this was subsequently agreed at the end of March 2020 and the settlement has now been shown as a creditor in the 2019/20 Accounts. The settlement will be paid to Warwickshire in three instalments, with the first instalment of £6m being paid in April 2020 and thus being included in short-term Creditors on the Balance Sheet.

The remaining £4.5m will be paid during 2021/22 and is therefore shown as a long-term Creditor on the Balance Sheet.

## **30.** Financial Instruments

## **Categories of Financial Instruments**

The PCC holds simple financial instruments (investments (cash) and borrowings), which is reflected in the scope of this Note to the Accounts. A new temporary loan amounting to £10m was taken out with Greater Manchester Pension Fund during the year and will be repaid in July 2020. Two additional loans totalling £0.107m were also taken out with Salix Finance, which is a government scheme providing interest-free loans to the public sector to improve energy efficiency and reduce carbon emissions.

The following categories of financial instruments are carried in the Balance Sheet:

	Long Term		Current	
Financial Assets	Investments	Debtors	Investments / Cash	Debtors
As at 31 March 2020	£000£	£000	£000£	000£
Fair value through profit or loss	0	0	0	0
Amortised cost (previously loans and receivables)	0	11	8,843	15,673
Fair value through other comprehensive income	0	0	0	0
	·			
Fair value through other comprehensive income	0	0	0	

Debtors that are not financial instruments (taxes<br/>and payments in advance)017405,727

	Long	Term	Current	
Financial Assets	Investments	Debtors	Investments / Cash	Debtors
As at 31 March 2019	£000£	£000	£000	£000£
Fair value through profit or loss	0	0	0	0
Amortised cost (previously loans and receivables)	0	11	4,048	22,913
Fair value through other comprehensive income	0	0	0	0

Debtors that are not financial instruments (taxes and payments in advance)	0	203	0	6,904
	Long Term		Current	
Financial Liabilities	Borrowings	Creditors	Borrowings	Creditors
	£000	£000	£000	£000£
As at 31 March 2020				
Fair value through profit or loss	0	0	0	0
Amortised cost	19,663	0	10,389	24,659

Creditors that are not financial instruments (taxes, National Insurance and prepayments)	0	0	0	6.959	
--	---	---	---	-------	--

Notes to the Financial Statements

	Long Term		Current	
Financial Liabilities	Borrowings £000	Creditors £000	Borrowings £000	Creditors £000
As at 31 March 2019				
Fair value through profit or loss	0	0	0	0
Amortised cost	19,864	0	350	19,359

Creditors that are not financial instruments (taxes, National Insurance and prepayments)	0	0	0	5,947
--	---	---	---	-------

## Income, Expense, Gains and Losses

The interest received on Financial Assets (investments) and interest paid on Financial Liabilities (borrowings) are as follows:

	Surplus or Deficit on the Provision of Services	Other Comprehensive Income and Expenditure
0010/00	£000	£000
2019/20		
Interest Revenue: financial assets measured at amortised cost	(105)	0
Interest Expense Payable	664	0
2018/19		
Interest Revenue: financial assets measured at amortised cost	(69)	0
Interest Expense Payable	469	0

# Fair Value of Assets and Liabilities

Financial liabilities, financial assets represented by loans and receivables and long-term debtors and creditors are carried in the Balance Sheet at amortised cost. Their fair value can be assessed by calculating the present value of the cash flows that will take place over the remaining term of the instruments, using the following assumptions (other significant observable inputs – Level 2 of the fair value hierarchy):

- estimated interest rates at 31 March 2020 of 0.26% for loans from the Public Works Loans Board (PWLB);
- where an instrument will mature in the next 12 months the carrying amount is assumed to approximate to fair value;
- discount rates of between 1.51% and 2.17% for Arlingclose's calculation of fair value of PWLB loans, based on local authority bonds in issue;
- no early repayment or impairment is recognised;
- where an instrument will mature in the next 12 months the carrying amount is assumed to approximate to fair value;
- as the Salix loan is interest free the carrying amount is equal to the fair value amount;
- the fair value of trade and other receivables is taken to be the invoiced or billed amount (equal to the carrying amount shown in the table above).

The fair values calculated are as follows:

Notes to the Financial Statements

PCC and Group	31 March 2020		31 March 2019	
	Carrying amount	Fair Value	Carrying amount	Fair Value
	£000	000£	£000£	£000£
Financial Liabilities - PWLB	19,823	24,715	20,072	24,624
Financial Liabilities – Short- term, temporary borrowing	10,016	10,000	0	0
Financial Liabilities – Salix	213	213	142	142
Total Borrowing	30,052	34,928	20,214	24,766

The fair value of the liabilities is higher than the carrying amount because the Group's portfolio of loans includes two fixed rate loans where the interest rate payable is significantly higher than the prevailing rates at the Balance Sheet date. This shows a notional future gain (based on economic conditions at 31 March 2020) arising from a commitment to pay interest to lenders at a different rate from current market rates. A calculation of the fair value amount is supplied by the PWLB, using redemption rates, however, IFRS13 requires a different basis to be used and the fair value figures in the table have been calculated by the PCC's Treasury Advisers, Arlingclose, using the basis above. The PWLB calculations were £30.425m (£27.839m as at 31 March 2019).

# 31. Nature and Extent of Risks Arising From Financial Instruments

The Group's activities expose it to a variety of financial risks, principally:

- **Credit risk:** The possibility that other parties might fail to pay amounts due to the Group;
- **Liquidity risk:** The possibility that the Group might not have funds available to meet our commitments to make payments;
- **Market risk:** The possibility that financial loss might arise as a result of changes in such measures as interest rates and stock market movements (the Group does not hold any share equity).

The Group has adopted CIPFA's Treasury Management in Public Services Code of Practice and set treasury management indicators to control financial instrument risks in accordance with CIPFA's Prudential Code. The Group's overall risk management programme focuses on the unpredictability of financial markets and seeks to minimise potential adverse effects on the resources available to fund police services. Risk management is carried out by a Treasury Management Team, under policies approved by the PCC in the annual Treasury Management Strategy. The PCC provides written principles for overall risk management, as well as written policies covering specific areas, such as interest rate risk, credit risk and the investment of surplus cash. The Treasury Management Strategy can be found on the PCC's website.

# **Credit Risk**

The overriding aim of the Group is to maintain the security of its capital and liquidity of its investments over the requirement for an investment return. The Group will also aim to achieve the optimum return on its investments, commensurate with proper levels of security and liquidity. The risk appetite of the Group is extremely low in order to give overriding and absolute priority to the security of its investments. The borrowing of monies purely to invest or lend on and make a return is unlawful and the Group does not engage in such activity.

The principal risks are minimised by the Annual Investment Strategy, which forms part of the overall Treasury Management Strategy. It is a requirement that cash balances are invested with banks and building societies with strong short-term credit rating, other local authorities and the UK Government Debt Management Office. However, in continuance of the caution, which was adopted following turbulent financial markets in 2008/09, the Group limited its list of borrowers to the Bank of England and other local authorities in 2019/20.

The Group has stipulated the minimum acceptable credit quality of counterparties for inclusion on the counterparty or lending list. The 'creditworthiness methodology' used to create the counterparty list takes account of the ratings and observations published by three ratings agencies, Fitch, Moodys and Standard and Poors.

It is recognised that ratings or the ratings of any one agency should not be given undue weighting or be the sole determinant of the quality of an institution and that it is important to continually assess and monitor the financial sector and economic and political environments in which the institutions operate. The assessment will also take account of information that reflects the opinion of the markets and overlay that information on top of the credit ratings. Other information sources used will include the financial press and share price in order to establish the most robust scrutiny process on the suitability of potential investment counterparties. The aim of the strategy is to generate a list of highly creditworthy counterparties, which will allow investments to spread rather than be concentrated with a limited range of institutions. The creditworthiness of institutions is monitored on an on-going basis. Should an institution no longer meet the minimum criteria and be deemed no longer appropriate to invest with then investments will be moved immediately.

At 31 March 2020 the short- term investment (cash) balances were as follows:

2018/19 £000		2019/20 £000
4,048	- On call (available immediately) (variable rate)	5,342
0	- Repayable in 1 month (fixed rates)	3,501
0	- Repayable in 2 months (fixed rates)	0
4,048	Total PCC and Group	8,843

It is not unheard of for local authorities and public bodies to hold investments that subsequently the financial institution fails to repay. However, there has been no experience of default on investment of these cash balances and there is no reason to suspect that there will be in the future.

Where it is appropriate to do so customers are assessed, taking into account their financial position, past experience and other factors, with individual credit limits being set in accordance with internal ratings with parameters set by the Group. However, the vast majority of transactions do not justify this approach.

Receipts from customers for sales of services and recoupable costs from other public bodies are a relatively small part of the Group's income ( $\pounds$ 11.9m in 2019/20). A very small number of old invoices amounting to  $\pounds$ 9.5k were written off in 2019/20.

The Group generally allows a 30 day standard credit term for customers such that £0.542m of the £0.956m balance outstanding from customers at 31 March 2020 was past the point of 30

days from the date of invoice; this has increased from 2018/19. This past due amount can be analysed as follows:

31 March 2019 £000		31 March 2020 £000
135	Less than 3 months	154
100	3 to 6 months	128
26	6 to 12 months	158
20	Over 12 months	102
281		542

The following table summarises the potential maximum exposure at the year end to credit risks other than treasury investments and cash-equivalent investments.

	%	£000
Balance of debtors ledger at 31 March 2020		956
Historical experience of default	0.3	
Historical experience adjusted for market conditions at 31 March 2020	0.4	
Estimated maximum exposure to default at 31 March 2020		41
Estimated maximum exposure to default at 31 March 2019		35

# Liquidity Risk

The Group has a cash flow management system that seeks to ensure that cash is available as needed. If unexpected movements happen the Group has ready access to borrowings from the PWLB. There is no significant risk that it will be unable to raise finance to meet its commitments under financial instruments. There is a degree of risk that borrowing will need to be undertaken at a time of unfavourable interest rates, therefore, the position is monitored closely.

Borrowing limits for the Group are set in the Prudential Indicators prepared as a requirement of the CIPFA Prudential Code. Maximum borrowing limits for 2019/20 were set at £75m, due to the high level of the capital programme in the Medium Term Financial Strategy. During the 2018/19 year, the Group raised its first loans since 2007/08 amounting to £10.142m, as set out in Note 30. Further long-term external borrowing will also be required during 2020/21 to replace the £10m temporary short-term loan that matures in July 2020 and to fund the capital programme. The maturity analysis of its financial liabilities is:

31 March 2019 £000		31 March 2020 £000
350	Less than one year – Short-term Borrowing (includes accrued interest of $\pounds 0.089m$ at 31 March 2019 ( $\pounds 0.072$ at 31 March 2019))	10,389
279	Between one and two years	300
5,835	Between two and five years	5,863
3,750	Between five and twenty years	3,500
10,000	Over 20 years	10,000
20,214	Total Borrowing for the Group / PCC	30,052

All trade and other payables are due to be paid in less than one year.

## Market Risk

The Group holds fixed rate short-term investments. Over time, in line with changes to interest rates generally, there has been a significant reduction in interest rates and therefore a fall in overall investment returns. A reduction in interest rates has the following effect on investments:

- Investments at variable rates the interest income credited to the Surplus or Deficit on the Provision of Services (CIES) will fall;
- Investments at fixed rates the fair value of assets will rise.

An increase in interest rates will have the opposite effect. Generally the nature of short-term investments indicates that any difference between the actual value and fair value of the investment would be marginal.

The Group holds fixed rate loans, which eliminates the risk of interest rate movement on borrowing. Borrowings are not carried at fair value, so nominal gains or losses on fixed rate borrowings would not impact on the Surplus or Deficit on the Provision of Services or Other Comprehensive Income and Expenditure.

The approach to borrowing for capital projects is to delay borrowing and to temporarily use working capital balances. The present relative rates of interest for borrowing and lending mean that it is advantageous to delay long-term borrowing whilst the overall cash flow is positive. Capital expenditure temporarily funded from working capital up to 31 March 2020 was  $\pounds19.018m$  ( $\pounds24.793m$  at 31 March 2019) this has reduced by  $\pounds6.0m$ , due to the  $\pounds10m$  of new external borrowing being partly offset by the increase in the Capital Financing Requirement of  $\pounds4.0m$ .

Working capital balances as at 31 March 2020 are again at their lowest possible level and some of the capital expenditure in 2020/21 will require external borrowing during the year. There is a risk that rates may be adverse when and if this borrowing takes place. Monitoring medium and long-term borrowing costs versus the opportunity costs of not investing working capital mitigates this risk. The Treasury Management team has an active strategy for assessing interest rates exposure that feeds into setting the Medium Term Financial Plan and annual budget and is used to update the budget quarterly during the year. The working capital position and the potential timing of external borrowing are being monitored closely by the Treasury Management team in consultation with the Treasurer and the external Treasury advisers, Arlingclose.

It is calculated that if interest rates had been 1% higher for 2019/20 with all other variables held constant, the financial effect would be:

	£000£
Increase in interest payable on fixed rate borrowings	198
Increase in interest receivable on fixed rate short term investments	(173)
Impact on Surplus or Deficit on then Provision of Services	25

The impact of a 1% fall in interest rates would be as above but with the movements being reversed.

## 32. Proceeds of Crime

The Act gives powers to the Police and Customs to seize cash derived from, or intended for use in crime, and to secure its forfeiture in civil magistrates' court proceedings. The PCC is currently holding cash totalling £0.918m.

# 33. Cash Flow Statement – Operating Activities

The cash flows for operating activities include the following items:-

2018/19 £000		2019/20 £000
52	Interest received	87
(459)	Interest paid	(647)
(407)	Total – Group and PCC	(560)

The surplus/deficit on the provision of services has been adjusted for the following non-cash movements:-

PCC 2018/19 £000	Group 2018/19 £000		PCC 2019/20 £000	Group 2019/20 £000
(7,173)	(7,173)	Depreciation	(6,617)	(6,617)
(3,525)	(3,525)	(Downward)/Upward valuations	(1,584)	(1,584)
(831)	(831)	Amortisation of intangible assets	(671)	(671)
(1,273)	166	(Increase)/decrease in revenue creditors	(2,511)	(11,132)
50	(1,895)	Increase/(decrease) in revenue debtors	(5,319)	(8,694)
0	(2)	Increase/(decrease) in inventories	0	(144)
(89)	0	Movement in Intra-Group Funding	(11,796)	0
(738)	(154,271)	Movement in pension liability *	(578)	(66,981)
(10,500)	(10,395)	Movement in provisions	10,500	10,068
5	5	Movement in value of Investment Properties	(5)	(5)
(741)	(741)	Carrying amount of non-current assets sold	(1,666)	(1,666)
(24,815)	(178,662)	Total – Group and PCC	(20,247)	(87,426)

\* 2018/19's comparative figures have been restated to reflect the change in treatment of the Interest on Plan Assets as explained previously.

The surplus/deficit on the provision of services has been adjusted for the following items that are investing and financing activities:-

2018/19 £000		2019/20 £000
39	Proceeds from the sale of property, plant and equipment	549
3,187	Capital Grants	1,931
3,226	Total – Group and PCC	2,480

# 34. Cash Flow Statement – Investing Activities

2018/19 £000		2019/20 £000
11,703	Purchase of property, plant and equipment and intangible assets	9,500
(39)	Proceeds from the sale of property, plant and equipment	(549)
(2,032)	Other receipts from investing activities	(1,740)
9,632	Total – Group and PCC	7,211

# 35. Cash Flow Statement – Financing Activities

2018/19 £000		2019/20 £000
(10,152)	Cash receipts of short- and long-term borrowing	(9,855)
(10,152)	Total – Group and PCC	(9,855)

# 36. Defined Benefit Pension Schemes

The costs and liabilities associated with retirement benefits are primarily recorded in the Chief Constable's Accounts. However, with effect from 1 April 2016, the PCC became responsible for the Youth Justice Service (YJS) in the West Mercia area. Following the transfer of the YJS staff to the employment of the PCC, the net pensions liability for the PCC single entity became material and is now disclosed in the PCC's Financial Statements. The notes below show the PCC's element of the pensions assets and liabilities in a separate column.

# **Participation in Pension Schemes**

As part of the terms and conditions of employment for police officers and other employees the Group makes contributions towards the cost of post-employment benefits (pensions). Although these benefits will not actually be payable until employees retire, the Group has a commitment to make the payments that need to be disclosed at the time that the employees earn their future entitlement, no matter when the actual financial cost is incurred.

The Group participates in two defined benefit pension schemes:

- the Local Government Pension Scheme (LGPS), for police staff and PCSOs, administered locally by Worcestershire County Council. This is a funded, defined benefit scheme, meaning that the Chief Constable and the employees pay contributions into a fund, calculated at a level intended to balance the pensions liabilities with investment assets. With effect from 1 April 2014, the LGPS became a career average (CARE) scheme rather than a final salary scheme.
  - the Police Pension Scheme 1987 (OPPS), the New Police Pension Scheme 2006 (NPPS) and the Police Pension Scheme 2015 (PPS) are administered by XPS Pensions Group. These are unfunded defined benefit final salary schemes, meaning that there are no investment assets built up to meet the pensions liabilities, and cash has to be generated to meet the actual pensions payments as they eventually fall due. The disclosures for the various Police Pension Schemes, including the Injury Awards

Scheme, are consolidated in the notes below, as the rules of the schemes are not materially different. The income and expenditure incurred by the police pension schemes and how they are funded is summarised in the section covering the Police Pension Fund Account.

The pension schemes above provide members with index-linked benefits, which are determined predominantly by the individual's pensionable salary and length of service. As part of the government's pension reforms, these schemes are undergoing significant changes in how they are funded and the benefits they offer. However, the purpose of this note is to explain the financial impact, in accordance with the Code, of the pension schemes on the Accounts. Details of how the police pension schemes operate can be found on the Home Office website and details of how the LGPS operates can be found on the Worcestershire County Council website.

As explained in Note 14, West Mercia's 37.7% share of PPL's LGPS assets and liabilities as at 31 March 2020 (34.4% as at 31 March 2019) have been incorporated into the Accounts and are shown separately in the tables below. The actuaries assessed both the total assets and total liabilities relating to PPL as £33.666m as at 31 March 2020 (£33.988m as at 31 March 2019): a net liability of zero.

Discretionary post-retirement benefits on early retirement are an unfunded benefit arrangement, under which liabilities are recognised when awards are made. There are no scheme assets built up to meet these pension liabilities.

# McCloud / Sargeant Ruling - Police Pension Scheme 2015 (CARE scheme) Legal Challenge

# Legal Cases

The Chief Constable, along with other Chief Constables and the Home Office, currently has a number of claims in respect of unlawful discrimination arising from transitional provisions in the Police Pension Regulations 2015. These claims against the Police pension scheme (the Aarons case) had previously been stayed behind the McCloud / Sargeant judgement, but have now been lifted and a case management hearing was held on 25 October 2019. The resulting Order of 28 October 2019 included an interim declaration that the claimants are entitled to be treated as if they had been given full transitional protection and had remained in their existing scheme after 1 April 2015. This interim declaration applies to claimants only. However, the Government made clear that non-claimants who are in the same position as claimants will be treated fairly to ensure they do not lose out. This was re-iterated in the Written Ministerial Statement on 25 March 2020.

The Policing Minister has indicated that the remedy period will not end before 2022. The Treasury has commenced consultation on proposals to implement a remedy.

## Impact on pension liability

Allowing for all members to remain in their existing scheme as at 1 April 2015 would lead to an increase in the Police Pension Scheme liabilities. GAD initially estimated the potential increase in scheme liabilities for the force to be approximately £106m of

pensions scheme liabilities. This increase was reflected in the IAS 19 disclosure as a past service cost in the 2018/19 accounts.

However, on 16 July 2020 HM Treasury published their Public service pension schemes consultation: changes to the transitional arrangements to the 2015 Schemes, which contained the proposed remedy regarding the McCloud/Sargeant remedy.

Included in this proposal are details of which members are eligible for remedy. In particular, those who were members of a public sector pension scheme on or before 31 March 2012 and on or after 1 April 2015 will be in scope to choose between their 2015 Scheme or legacy scheme benefits for the period April 2015 to April 2022.

The approach used by GAD when calculating the past service cost in respect of McCloud/Sargeant in the 2018/19 disclosures and the current service cost in respect of McCloud/Sargeant in the 2019/20 disclosures was to assume that all members who were in service on 1 April 2015 would be eligible. At the point of producing the information for the disclosures, details of the case and the potential form of the eventual remedy were still unclear, and it was necessary to make assumptions for many of the details. Therefore, when compared to the eligibility set out in HMT's consultation document, GAD's approach overstated the potential McCloud/Sargeant liability.

The actual impact depends on the local membership data profile (the proportion of 2006 Scheme members who joined between April 2012 and March 2015), however, GAD have estimated that broadly 1/3 of 2006 members will not be eligible for remedy (assuming a constant rate of new joiners over the nine years between 2006 and 2015). Additionally, members who joined after 31 March 2015 will not be eligible for remedy. GAD estimated that the average impact on the initial 2019/20 accounting disclosures would be a reduction in overall 2019/20 accounting liability by broadly 1%. GAD re-calculated the 2019/20 disclosures in August 2020 and issued revised figures to the force after the draft Accounts were produced. The revised figures have now been incorporated into the Accounts, and result in a £26m reduction in the pensions liability compared to the draft Accounts issued previously.

The actual impact of the increase in scheme liabilities arising from the McCloud / Sargeant judgement will be measured through the pension valuation process, which determines employer and employee contribution rates. The next Police Pension valuation is due to be reported in 2023/24, although this timetable is subject to change.

The impact of an increase in annual pension payments arising from McCloud / Sargeant is determined through the Police Pension Fund Regulations 2007. These require a police authority to maintain a police pension fund into which officer and employer contributions are paid and out of which pension payments to retired officers are made. If the police pension fund does not have sufficient funds to meet the cost of pensions in year the amount required to meet the deficit is then paid by the Secretary of State to the police authority in the form of a central government top-up grant.

## **Compensation Claims**

The employment tribunal has agreed a process for the consideration of compensation claims between April 2020 and January 2021. The basis of claims from claimants was presented in April 2020 and the identity and banding of claims proposed by claimants in June 2020 for non-pecuniary claims. Pecuniary claims are due in September 2020. As at 31 March 2020, it is not possible to estimate the extent or likelihood of these claims being successful, and therefore no liability in respect of compensation claims is recognised in these accounts.

## Transactions relating to post-employment benefits

The cost of retirement benefits is reported in the Cost of Services when they are earned by police officers, police staff and PCSOs, rather than when the benefits are eventually paid as pensions. However, the charge against council tax is based on the cash payable in the year, so the real cost of retirement benefits is reversed out of the Police Fund via the Group MIRS. The following transactions have been made in the Group CIES and the Police Fund via the MIRS during the year:

2019/20	LGPS (CC element) £000	LGPS (PCC ele- ment) £000	LGPS (PPL ele- ment) £000	Police Pension Schemes £000	Group Total £000
CIES					
Cost of Services:					
- current service costs	14,724	722	372	57,190	73,008
- past service costs and gain/loss from settlements	3,523	198	211	(9,490)	(6.186)
Financing and Investment Income and Expenditure					
- net interest expense	3,515	153	(3)	63,410	67,075
Total Post Employment Benefit charged to the surplus or deficit on the Provision of Services	21,762	1,073	580	111,110	134,525
Other Post-Employment Benefits charged to the CIES					
Re-measurement of the net defined benefit liability and return on plan assets	20,679	972	(370)	(221,582)	(200,301)
Total Post Employment Benefit charged to the CIES	42,441	2,045	210	(110,472)	(65,776)
MIRS					
Reversal of net charges made to the Surplus or Deficit on the Provision of Services for post-employment benefits in accordance with the Code.	(28,510)	(1,299)	(905)	(111,110)	(141,824)
Actual amount charged against the Police Fund Balance for pensions in the year					
<ul> <li>employers' contributions payable to the scheme</li> </ul>	10,292	495	210	53,867	64,864
<ul> <li>benefits paid direct to beneficiaries</li> </ul>	0	0	0	2,680	2,680

Notes to the Financial Statements

2018/19 - Restated	LGPS (CC element) £000	LGPS (PCC ele- ment) £000	LGPS (PPL ele- ment) £000	Police Pension Schemes £000	Group Total £000
CIES					
Cost of Services:					
<ul> <li>current service costs</li> </ul>	13,339	798	374	38,280	52,791
<ul> <li>past service costs and gain/loss from settlements</li> </ul>	6,456	234	0	101,130	107,820
Financing and Investment Income and Expenditure					
<ul> <li>net interest expense *</li> </ul>	3,332	72	(3)	60,340	63,741
Total Post Employment Benefit charged to the surplus or deficit on the Provision of Services *	23,127	1,104	371	199,750	224,352
Other Post-Employment Benefits charged to the CIES					
Re-measurement of the net defined benefit liability and return on plan assets *	4,672	2,829	(140)	66,064	73,425
Total Post Employment Benefit charged to the CIES	27,799	3,933	231	265,814	297,777
MIRS					
Reversal of net charges made to the Surplus or Deficit on the Provision of Services for post-employment benefits in accordance with the Code.	(29,786)	(1,384)	(655)	(199,750)	(231,575)
Actual amount charged against the Police Fund Balance for pensions in the year					
- employers' contributions payable to the scheme	10,900	366	231	56,084	67,581
<ul> <li>benefits paid direct to beneficiaries</li> </ul>	0	0	0	2,500	2,500

\* 2018/19's comparative figures have been restated to reflect the change in treatment of the Interest on Plan Assets as explained previously.

# Pensions assets and liabilities recognised in the balance sheets for the PCC and the group

The amount included in the Balance Sheet arising from the group's obligation in respect of its defined benefit plans is as follows:

2019/20	LGPS (CC element) £000	LGPS (PCC element) £000	LGPS (PPL element) £000	Police Pension Schemes £000	Group Total £000
Present value of the defined benefit obligation	(435,089)	(16,685)	(12,692)	(2,416,641)	(2,881,107)
Fair value of plan assets	255,597	8,717	12,692	0	277,006
Net liabilities arising from the defined benefit obligation	(179,492)	(7,968)	0	(2,416,641)	(2,604,101)

Notes to the Financial Statements

2018/19	LGPS (CC element) £000	LGPS (PCC element) £000	LGPS (PPL element) £000	Police Pension Schemes £000	Group Total £000
Present value of the defined benefit obligation	(412,888)	(15,164)	(11,658)	(2,583,660)	(3,023,370)
Fair value of plan assets	265,545	8,746	11,658	0	285,949
Net liabilities arising from the defined benefit obligation	(147,343)	(6,418)	0	(2,583,660)	(2,737,421)

# Reconciliation of present value of the scheme liabilities (defined benefit obligation) for the PCC and the group

2019/20	LGPS (CC element) £000	LGPS (PCC element) £000	LGPS (PPL element) £000	Police Pension Schemes £000	Group Total £000
Opening balance at 1 April	(412,888)	(15,164)	(11,658)	(2,583,660)	(3,023,370)
Current service cost	(14,724)	(722)	(372)	(57,190)	(73,008)
Interest cost	(10,263)	(379)	(322)	(63,410)	(74,374)
Contributions by scheme participants	(3,094)	(162)	(82)	(9,860)	(13,198)
Re-measurement of liabilities	1,586	(319)	859	220,739	222,865
Additional share of PPL liability (see note above)	0	0	(1,156)	0	(1,156)
Benefits paid	7,817	259	250	67,250	75,576
Past service costs	(2,895)	(198)	(211)	9,490	6,186
Curtailments	(628)	0	0	0	(628)
Closing balance 31 March	(435,089)	(16,685)	(12,692)	(2,416,641)	(2,881,107)
2018/19	LGPS (CC element) £000	LGPS (PCC element) £000	LGPS (PPL ele- ment) £000	Police Pension Schemes £000	Group Total £000
Opening balance at 1 April	(373,150)	(12,963)	(10,470)	(2,376,430)	(2,773,013)
Current service cost	(13,339)	(798)	(374)	(38,280)	(52,791)
Interest cost	(9,991)	(352)	(281)	(60,340)	(70,964)
Interest cost Contributions by scheme participants	(9,991) (2,925)	(352) (166)	(281) (87)	(60,340) (9,310)	(70,964) (12,488)
	. ,		. ,	. ,	· · · /
Contributions by scheme participants	(2,925)	(166)	(87)	(9,310)	(12,488)
Contributions by scheme participants Re-measurement of liabilities	(2,925)	(166)	(87) (674)	(9,310) (66,520)	(12,488) (84,083)
Contributions by scheme participants Re-measurement of liabilities Benefits paid	(2,925) (16,182) 9,155	(166) (707) 56	(87) (674) 228	(9,310) (66,520) 68,350	(12,488) (84,083) 77,789

Reconciliation of the movements in the fair value of the scheme assets for the PCC and	
the group	

Reconciliation of fair value of the scheme assets (LGPS)	CC element 2018/19 £000	PCC element 2018/19 £000	PPL element 2018/19 £000	Group Total 2018/19 £000	CC element 2019/20 £000	PCC element 2019/20 £000	PPL element 2019/20 £000	Group Total 2019/20 £000
Opening balance at 1 April	242,706	10,112	10,470	263,288	265,545	8,746	11,658	285,949
Interest income	6,659	280	284	7,223	6,748	226	325	7,299
Re-measurement gain/loss: The return on plan assets, excluding the amount included in the net interest expense	11,683	(2,113)	819	10,389	(22,077)	(644)	(484)	(23,205)
Administration expenses	(173)	(9)	(5)	(187)	(188)	(9)	(5)	(202)
Contributions by employer	10,900	366	231	11,497	10,292	495	210	10,997
Contributions from employees into the scheme	2,925	166	87	3,178	3,094	162	82	3,338
Additional share of PPL assets (see note above)	0	0	0	0	0	0	1,156	1,156
Benefits paid	(9,155)	(56)	(228)	(9,439)	(7,817)	(259)	(250)	(8,326)
Closing balance 31 March	265,545	8,746	11,658	285,949	255,597	8,717	12,692	277,006

The expected return on scheme assets is determined by considering the expected returns available on the assets underlying the current investment policy. Expected yields on fixed interest investments are based on gross redemption yields as at the Balance Sheet date. Expected returns on equity investments reflect long-term real rates of return experienced in the respective markets. The Police Pension Scheme has no assets to cover its liabilities.

The liabilities show the underlying commitments that the PCC, the Chief Constable and the Group has in the long run to pay post employment retirement benefits. However, statutory arrangements for funding the deficit mean that the financial position of the PCC, the Chief Constable and the Group remains healthy. The deficit on the LGPS will be made good by increased contributions over the remaining working life of employees, (i.e. before payments fall due) as assessed by the scheme actuary. Finance is only required to be raised to cover police pensions when the pensions are actually paid.

The total contributions expected to be made to the LGPS by the Group in the year to 31 March 2021 is £11.2m. Expected contributions for the Police Pension Schemes by the Chief Constable in the year to 31 March 2021 are £24.9m.

# Reconciliation of the re-measurement of the net defined benefit liabilities for the PCC and the group

The analysis of the re-measurement of the net defined benefit liabilities for 2018/19 is shown in the table below. The two actuaries concerned have different approaches in providing their respective analyses and the table below is therefore a composite analysis. 2018/19's comparative figures have been restated to reflect the change in treatment of the Interest on Plan Assets as explained previously.

2019/20	LGPS (CC element) 2019/20 £000	LGPS (PCC element) 2019/20 £000	LGPS (PPL element) 2019/20 £000	Police Pension Schemes £000	Group Total £000
Changes in financial assumptions	147	363	0	(93,792)	(93,704)
Changes in demographic assumptions	0	0	(422)	(76,910)	(76,910)
Re-measurement of assets	22,265	653	489	0	23,407
Experience gains and losses	(1,733)	(44)	(437)	(50,880)	(53,094)
Total re-measurement	20,679	972	(370)	(221,582)	(200,301)
	LGPS (CC element)	LGPS (PCC element)	LGPS (PPL element)	Police Pension	Group
2018/19 - Restated	2018/19 £000	2018/19 £000	2018/19 £000	Schemes £000	Total £000
2018/19 - Restated Changes in financial assumptions					
	£000	£000£	£000	£000	£000
Changes in financial assumptions Changes in demographic	<b>£000</b> 28,032	<b>£000</b> 1,159	<b>£000</b> 674	<b>£000</b> 71,824	<b>£000</b> 101,689
Changes in financial assumptions Changes in demographic assumptions	<b>£000</b> 28,032 (11,850)	<b>£000</b> 1,159 (452)	<b>£000</b> 674 0	<b>£000</b> 71,824 0	<b>£000</b> 101,689 (12,302)

# LGPS Assets

The LGPS assets consist of the following categories, by proportion of the total assets held:

# Group

	Total 31 March 2019 £000	Split of Assets between Investment categories %	Total 31 March 2020 £000	Split of Assets between Investment categories %
Equities	192,720	72	186,608	71
Government Bonds	21,710	8	19,296	7
Other Bonds	13,134	5	13,215	5
Property	16,884	6	15,330	6

Notes to the Financial Statements

Alternatives–UK Infrastructure	17,422	7	28,281	10
Cash-Liquidity	6,164	2	1,584	1
Total Assets	268,034	100	264,314	100

# PCC

	Total 31 March 2019 £000	Split of Assets between Investment categories %	Total 31 March 2020 £000	Split of Assets between Investment categories %
Equities	7,924	72	6,155	71
Government Bonds	892	8	637	7
Other Bonds	540	5	436	5
Property	693	6	505	6
Alternatives–UK Infrastructure	716	7	933	10
Cash-Liquidity	253	2	51	1
Total Assets	11,018	100	8,717	100

# Basis for estimating assets and liabilities

Liabilities have been assessed on an actuarial basis using the projected unit actuarial method, an estimate of the pensions that will be payable in future years dependent on assumptions about mortality rates, salary levels, etc.

The assets and liabilities of the LGPS which is administered by Worcestershire County Council (County Council Fund) have been assessed by Mercer Ltd, an independent firm of actuaries, estimates for the County Council Fund being based on the latest full valuation of the scheme as at 31 March 2019, rolled forward to 31 March 2020. The liabilities for the Police Pension Schemes have been assessed by the Government Actuary's Department. The principal assumptions used by the actuaries have been:

201	8/19		2019/20	
LGPS	Police Pension Schemes		LGPS	Police Pension Schemes
		Mortality assumptions		
		Longevity at 65 for current pensioners:		
22.8 years	22.7 years	Men	22.6 years	21.9 years
25.8 years	24.3 years	Women	25.0 years	23.6 years
		Longevity at 65 for future pensioners:		
25.1 years	24.6 years	Men	24.2 years	24.6 years
28.2 years	26.2 years	Women	27.0 years	26.2 years
2.2%	2.35%	Rate of CPI inflation	2.1%	2.0%
3.7%	4.35%	Rate of increase in salaries (long-term)	3.6%	4.0%

#### Notes to the Financial Statements

n/a	1.0%	Rate of increase in salaries (short-term)	n/a	1.0%	
2.3%	2.35%	Rate of increase in pensions	2.2%	2.0%	
2.5%	2.45%	Rate for discounting scheme liabilities	2.4%	2.25%	
50%	100%	Take-up of option to convert annual pension into retirement lump sum	50%	100%	

Life expectancy is based on the Self Administered Pensions Scheme (SAPS) year of birth tables adjusted for specific characteristics of the membership of the two schemes.

The estimation of the defined benefit obligations is sensitive to the actuarial assumptions set out in the table above. The sensitivity analyses below have been determined based on reasonably possible changes of the assumptions occurring at the end of the reporting period and assumes for each change that the assumption analysed changes while all the other assumptions remain constant.

The assumptions in longevity, for example, assume that life expectancy increases or decreases for men and women. In practice this is unlikely to occur, and changes in some of the assumptions may be interrelated. The estimations in the sensitivity analysis have followed the accounting policies for the scheme, i.e. on an actuarial basis using the projected unit credit method. The methods and types of assumptions used in preparing the sensitivity analysis below did not change from those used in the previous period.

	Impact on the Defined Benefit Obligation in the Scheme		
	Increase in assumption	Decrease in assumption	
	£000	£000	
Longevity (increase or decrease in 1 year)	270,633	(270,633)	
Rate of inflation (increase or decrease by 1%) – Police staff only	196,417	(196,417)	
Rate of increase in salaries (increase or decrease by 1%)	240,908	(240,908)	
Rate of increase in pensions (increase or decrease by 1%) – PPS only	378,000	(378,000)	
Rate for discounting scheme liabilities (increase or decrease by 1%)	(295,327)	295,327	

### Group

PCC

	Impact on the Defined Benefit Obligation in the Scheme		
	Increase in assumption £000	Decrease in assumption £000	
Longevity (increase or decrease in 1 year)	8,393	(8,393)	
Rate of inflation (increase or decrease by 1%) – Police staff only	8,331	(8,331)	
Rate of increase in salaries (increase or decrease by 1%)	8,056	(8,056)	
Rate for discounting scheme liabilities (increase or decrease by 1%)	7,612	(7,612)	

Supplementary Financial Statement

## **Police Pension Fund Account**

The Chief Constable administers the Police Pension Fund Account (the Account) on behalf of the PCC; amounts debited and credited to the Account are specified by legislation, the Police Pension Fund Regulations 2007 [Statutory Instrument 2007 No 1932], (the Regulations). In relation to the Account the use of the word 'Fund' should not be taken to mean the Police Pension Scheme is a funded scheme, as there are no assets or investments associated with the Account to provide for future benefits. Instead the purpose of the Account is to provide a basis for demonstrating the balance of cash based transactions taking place over the year and for identifying the arrangements needed to balance the account for that year.

2018/19			2019/20	
£000	£000		£000	£000
		Contributions Receivable		
		From employer		
(14,795)		- Normal at 31% of pensionable pay (21.3% in 2018/19 - see below)	(22,822)	
(797)		- III Health Capital Sum Income	(476)	
(9,315)		From members (serving police officers)	(9,865)	
	(24,907)			(33,163)
	(133)	Individual Transfers In from other schemes		(379)
		Benefits Payable		
52,096		Pensions	54,257	
14,274		Commutations and Lump Sum retirement benefits	10,264	
0		Lump sum death benefits	90	
	66,370			64,611
		Payments to and on account of leavers		
6		Refunds of contributions	6	
3		Individual transfers out to other schemes	0	
	9			6
(41,33	41,339	Sub-total for the year before transfer from the Group of amount equal to the deficit		31,075
	(41,339)	Additional funding payable by the Group to meet deficit for the year		(31,075
	0	Net Amount Payable / Receivable for the year		0
	2,013	Adjustment of 2.9% to the cashflow in 2018/19 due to a reduction in the employer contribution rate from 24.2% to 21.3% that is reflected in a reduction in the Home Office Pensions Top Up funding		n/a
	(39,326)	Actual Home Office Top Up funding		(31,075

Supplementary Financial Statement

## Notes to the Police Pension Fund Account

The principles contained in the Regulations, which have been adopted in preparing the Account are as follows:

- 1. The Account collects the costs and income relating to retired police officers that are in receipt of pensions and income associated with serving police officers that are members of the Police Pension Scheme 1987 (OPPS), the New Police Pension Scheme 2006 (NPPS) or the Police Pension Scheme 2015 (PPS). There are certain exceptions to this arrangement, such as pensions payable under the Police Injury Pension Regulations, which are charged directly to the Cost of Services in the CIES;
- 2. The Account is prepared on an accruals basis with the exception of accounting for lump sum transfer values to and from other pension schemes. Due to the unpredictable nature of transfer values they have been attributed to or transferred from the Account on a payment and receipts basis;
- 3. The annual cost of police pensions is met, in part, by contributions from the employer and serving police officers and other minor sources of income. Under the Police Pension Fund Regulations 2007, if the Account is in deficit an amount equal to the deficit is transferred from the Police Fund to meet the deficit; the cost to the Police Fund is subsequently reimbursed by the Home Office by way of the Pensions Top Up. Conversely, if the Account was to be in surplus, this would be transferred to the Police Fund and subsequently paid over to the Home Office;
- 4. The amounts due from the Home Office in respect of the shortfall on the Account is the responsibility of the Chief Constable and has therefore been included in the Chief Constable's (and the Group's) Balance Sheet;
- 5. This Account does not take account of long-term liabilities to pay future pension benefits after the year end, details of the Group's pension liability can be found in Note 36;
- 6. Employers' contributions, which are set by the Home Office subject to the Government Actuary's Department triennial valuation, are calculated at 31% of police officer pensionable pay from 1 April 2019 (21.3% in 2018/19). However, prior to 1 April 2019, the difference between the old employer contribution rate of 24.2% and the new rate was retained by the Exchequer, reducing Pensions Top Up as shown at the foot of the Pension Fund Account. In 2018/19 the force therefore budgeted as though there were an employer contribution rate of 24.2%;
- 7. Police officer contributions are deducted from officer salaries. The contribution rates were increased on 1 April 2012 to reflect the agreement reached between the Home Secretary and the Police Negotiating Board. Contribution rates range between 11.00% and 15.05% dependent on the range the police officer's salary falls into and whether the officer is a member of the OPPS, NPPS or PPS;
- 8. There are no related party transactions to the Account.

## **Glossary of Terms**

Accounts and Audit (England) Regulations 2015 – The regulations that govern the preparation, approval and audit of statements of accounts and other accounting statements prepared in respect of the year ending 31 March 2016 onwards.

**Accounting Policies** – The specific principles, bases, conventions, rules and practices applied by an entity in preparing and presenting the Statement of Accounts.

**Accrual** – The recognition, in the correct accounting period, of income and expenditure as it is earned and incurred, rather than as cash is received or paid.

Actuarial Gains and Losses – For a defined benefit scheme, the changes in actuarial deficits or surpluses that arise because events have not coincided with the actuarial assumptions made for the last valuation (experience gains or losses) or the actuarial assumptions have changed.

Accumulated Absences Account – This account holds the liability value of accumulated accrued absences (annual leave, time owing in lieu etc) that are due to employees at the end of the financial year.

**Actuarial Valuation** – A valuation of assets held, an estimate of the present value of benefits to be paid and an estimate of required future contributions, by an actuary, on behalf of a pension fund.

**Amortisation** – The expensing of the acquisition cost minus the residual value of intangible assets in a systematic manner over their estimated useful economic lives.

**Amortised Cost** – The carrying amount of some financial assets and liabilities in the Balance Sheet will be written down or up via the Comprehensive Income and Expenditure Statement over the term of the instrument.

Appropriations – Amounts transferred to or from revenue or capital reserves.

**Asset** – An item owned by the PCC, which has a value, for example, land and buildings, vehicles, equipment and cash. These can be held over the long (non-current) or short (current) term.

**Billing Authority** – A local authority that, by statute, collects the council tax and national nondomestic rates and manages the Collection Fund

**Budget** – A statement of the PCC's Policing Plan in financial terms for a specific financial year, which starts on 1 April and ends on 31 March. A budget is prepared and approved by the PCC before the start of each financial year.

**Capital Adjustment Account** – An account that manages the timing differences between the amounts that have been set aside for capital expenditure, which are not aligned with the charges made for assets such as depreciation, revaluation and impairment, along with the amortisation of intangible assets.

**Capital Expenditure** – Expenditure on new assets or on the enhancement of existing assets so as to prolong their life or enhance market value.

Capital Financing Charges – The repayment of loans and interest for capital projects.

**Capital Grant** – A grant from central government used to finance specific schemes in the capital programme.

**Capital Programme** – The plan of capital projects and future spending on purchasing land, buildings, vehicles, IT and equipment.

**Capital Receipts** – The proceeds from the sale of an asset, which may be used to finance capital expenditure or to repay outstanding loan debt.

Cash – Cash in hand and held at the bank in on-demand deposits.

**Cash Equivalents** – Short-term, highly liquid investments that are readily convertible to known amounts of cash and which are subject to an insignificant risk of changes in value.

**Cash Flows** – Inflows and outflows of cash and cash equivalents.

**Chief Constable** – Chief Constable is the rank used by the chief police officer of a territorial police force, who has overall responsibility for the day to day operational direction and control of the Force. The Chief Constable has ultimate statutory responsibility for maintaining the Queen's peace.

**CIPFA** – The Chartered Institute of Public Finance and Accountancy is the body that oversees financial standards and financial reporting in public organisations. It is also the professional body for accountants working in the public services.

**Code of Practice on Local Authority Accounting in the United Kingdom (The Code)** – The Code is based on approved accounting standards issued by the International Accounting Standards Board and interpretations of the International Financial Reporting Standards Committee, except where these are inconsistent with specific statutory requirements. The Code specifies the principles and practices, sets out the accounting requirements for local authorities and is based on International Financial Reporting Standards (IFRS).

**Collection Fund Adjustment Account** – The account that manages the differences arising from the recognition of council tax income as it falls due from taxpayers compared to the statutory arrangements for receiving amounts from the billing authorities.

**Comprehensive Income and Expenditure Statement** - The total of income less expenditure, including other comprehensive income and expenditure items, presented in the CIES and prepared in accordance with IFRS as set out in the Code.

**Contingency** – A sum of money set aside to meet unforeseen expenditure or a liability.

**Corporation Sole** – this a legal entity consisting of a single incorporated office, occupied by a sole person. This allows corporations to pass from one office holder to the next successor-in-office, giving the positions legal continuity with subsequent office holders having identical powers to their predecessors.

**Council Tax** – The local tax levied on householders, based on the relative market values of property, which helps to fund local services including the police.

**Creditors** – Individuals or organisations to which the Police and Crime Commissioner owes money at the end of the financial year.

**Current Assets** – These are assets which can either be converted to cash or used to pay current liabilities within 12 months. Typical current assets include cash, cash equivalents, short-term investments, debtors and stock.

**Current Liabilities** – These are liabilities that are to be settled within 12 months. Typical current liabilities include creditors and loan payments due within 12 months.

**Current Service Costs (Pensions)** – The increase in the present value of a defined benefit scheme's liabilities expected to arise from the employees' service in the current period.

**Curtailment Costs** – Costs that arise when many employees transfer out of the pension scheme at the same time, such as when an organisation transfers its members to another scheme. The cost represents the value of the pensions rights accrued by the transferring staff.

**Debtors** – Individuals or organisations who owe the PCC money at the end of the financial year.

**Defined Benefit Scheme** – A pension scheme which defines the benefits paid to individuals independently of the contributions payable and the benefits are not directly related to the investments of the scheme.

**Depreciation** – An annual charge to reflect the extent to which an asset has been worn or consumed during the financial year, which is charged to the Comprehensive Income and Expenditure Statement.

**Disclosure** – Information that must be shown in the accounts under the CIPFA Code of Practice.

**Discretionary Benefits** – Retirement benefits which the employer has no legal, contractual or constructive obligation to award and which are awarded under the PCC's discretionary powers.

**Earmarked Reserves** – Monies set aside that are intended to be used for a specific purpose and held in the Balance Sheet.

**Exit Packages** – Payments such as redundancy payments, either voluntary or compulsory, or early retirement payments made to employees leaving the Group before their due retirement dates.

**Fair Value** – The amount for which an asset could be exchanged, or a liability settled, between knowledgeable, willing parties in an arm's length transaction.

**Financial Instruments** – The borrowings and investments disclosed in the Balance Sheet, consisting of loans and investments.

**Finance Leases and Operating Leases** – A Finance lease transfers all of the risks and rewards of ownership of a non-current asset to the lessee. If these leases are used, the assets acquired have to be included within the non-current assets in the balance sheet at the market value of the asset involved. With an operating lease, the ownership of the asset remains with the leasing company and an annual rent is charged to the revenue account.

**Financial Reporting Standards (FRS)** – Recommendations on the treatment of certain items within the accounts.

**Financing Activities** – Activities that result in changes in the size and composition of the principal, received from or repaid to external providers of finance.

**Financial Management Code of Practice for the Police Services of England and Wales 2012** – The Financial Management Code of Practice provides clarity around the financial governance arrangements within the police service in England and Wales, and reflects the fact that the police service has a key statutory duty to secure value for money in the use of public funds.

Financial Year – The period of twelve months for the accounts, from 1 April to 31 March.

**General Fund** – The main account in to which income is received into and expenditure is paid from.

**General Reserves** – Funds set aside to be used in the future.

**Government Grants** – Assistance by government and inter-government agencies and similar bodies, whether local, national or international, in the form of cash or transfers of assets to the PCC in return for past or future compliance with certain conditions relating to the activities of the PCC.

**Gross Spending** – The costs of providing services before allowing for government grants and other income.

**Group Accounts** – The financial statements that combine the accounts for the PCC and the Chief Constable, that show the performance of the Group as if it was a single entity.

**Home Office Grant (Pensions)** – If there is insufficient money in the Pension Fund Account to meet all expenditure commitments in any particular year, the Home Office will fund the deficit by way of a grant.

**Impairment** – The amount by which the recoverable value of an asset falls below its carrying (or book) value.

Intangible Asset – A non-physical non-current asset, e.g. computer software.

**Interest Income** – The money earned from investing activities, typically the investment of surplus cash.

**International Accounting Standards Board (IASB)** – This is the independent, accounting standard-setting body, which is responsible for developing International Financial Reporting Standards and promoting the use and application of these standards.

**International Financial Reporting Standards (IFRS) & International Accounting Standards (IAS)** – The accounting rules and principles, adopted by the International Accounting Standards Board, on which the Statement of Accounts is based. The Code is prepared in accordance with the IFRS.

**Inventories** – Assets acquired in the form of materials or supplies to be held for consumption in the future delivery of policing services.

**Investing Activities** – The buying and selling of long-term assets and investments that are not cash equivalents.

**Investment Properties** – Property assets that are used solely to earn rentals and/or for capital appreciation.

**Jointly Controlled Operations -** Activities undertaken by the Chief Constable and/or the PCC that are jointly controlled with other organisations. The jointly controlled operation does not give rise to the creation of a separate entity.

**Liabilities** – Amounts that are due to be settled by the PCC in the future, which includes Current Liabilities and Long Term Liabilities.

**Major Precepting Authority** – Authorities that make a precept on the billing authority's collection fund, e.g. County Councils and Police and Crime Commissioners.

**Materiality** – Omissions or misstatements of items are material if they could, individually or collectively, influence the decisions or assessments of users made on the basis of financial statements. Materiality depends on the nature or size of the item omission or misstatement judged in the surrounding circumstances.

**Minimum Revenue Provision (MRP)** – The statutory minimum amount that is required to be set aside on an annual basis as a provision to repay debt.

**National Non-Domestic Rates (NNDR)** – The national non-domestic rate in the pound is the same for all non-domestic rate payers and is set annually by the government. Income from non-domestic rates goes into a central government pool that is then distributed according to resident population.

**Net Book Value** – The amount at which non-current assets are included in the balance sheet, i.e. their historical cost or current values less the cumulative amounts provided for depreciation.

**Non-Current Assets (Fixed Assets)** – Tangible assets, such as buildings and equipment are assets that yield benefits for a period of more than one year.

**Notes to the Accounts** – The notes contain information in addition to that presented in the Movement in Reserves Statement, Comprehensive Income and Expenditure Statement, Balance Sheet and Cash Flow Statement.

**Operating Activities** – The activities of the entity that are its normal activities, excluding its investment and financing activities.

**Outturn** – The actual amount spent in the financial year.

**Past Service Cost** – For a defined benefit scheme, the increase in the present value of the scheme liabilities related to employee service in prior periods but arising in the current period as a result of the introduction of, or improvement to retirement benefits.

**Payments in Advance** – These represent payments made prior to 31 March for supplies and services received on or after 1 April.

**Pension Fund** – The fund that makes pension payments following the retirement of its participants.

**Pensions Expected Rate of Return on Assets** – For a funded defined benefit scheme, the average rate of return, including both income and changes in fair value but net of scheme expenses, expected over the remaining life of the related obligation on the actual assets held by the scheme.

**Pensions Interest Costs** – For a defined benefit scheme, the expected increase during the period at the present value of the scheme liabilities because the benefits are one period closer to settlement.

**Pensions Reserve** – A non-cashable reserve used to reconcile payments made for the year to various statutory pension schemes and the net change in the recognised liability under IAS19 for the same period.

**Police and Crime Commissioner (the PCC)** – an elected representative charged with securing efficient and effective policing of a police area in England and Wales. PCCs replaced the now abolished Police Authorities from 2012.

**Police Act 1996** – An Act of the Parliament of the United Kingdom which defined the current police areas in England and Wales, constituted the Police Authorities for those areas (now superseded by PCCs), and set out the relationship between the Home Secretary and the English and Welsh territorial police forces.

**Police and Crime Panel** – The Police Reform and Social Responsibility Act 2011 established Police and Crime Panels within each force area in England and Wales. The panel is responsible for scrutinising PCCs' decisions; they also review the Police and Crime Plan and have a right of veto over the precept.

**Police and Crime Plan** - The Police Reform and Social Responsibility Act 2011 introduces a duty on the PCC to prepare a Police and Crime Plan which should determine, direct and communicate their priorities during their period in office.

**Police Fund Balance** - The Police Fund Balance is the statutory fund into which all the receipts of the PCC are required to be paid and out of which all liabilities of the PCC are to be met, except to the extent that statutory rules might provide otherwise. These rules can also specify the financial year in which liabilities and payments should impact on the Police Fund, which is not necessarily in accordance with proper accounting practice. The Police Fund Balance therefore summarises the resources that the PCC is statutorily empowered to spend on his services or on capital investment.

**Police Principal Grant** – This is part of the total specific government grant support for police services. The amount is determined annually by the Home Office on a formula basis.

**Police Reform and Social Responsibility Act 2011** – this is an Act of the Parliament of the United Kingdom. It transfers the control of police forces from Police Authorities to elected PCCs. The first PCC elections were held in November 2012, and will be held every four years thereafter.

**Precept** – The amount of council tax that the PCC, as a major precepting authority, has instructed the billing authorities to collect and pay over in order to finance its net expenditure.

**Provisions** – The amounts set aside to provide for liabilities that are likely to be incurred, but the exact amount and the date on which it will arise is uncertain.

**Public Works Loan Board (PWLB)** – A statutory body operating within the United Kingdom Debt Management Office, an Executive Agency of HM Treasury, which provides long-term loans to local authorities at interest rates only slightly higher than those at which the government itself can borrow.

**Receipts in Advance** – These represent income received prior to 31 March for supplies and services provided by the Authority on or after 1 April.

**Reimbursements** – Payments received for the work carried out for other public organisations, e.g. the government.

**Related Parties** – Bodies or individuals that have the potential to control or influence the Chief Constable and/or the PCC.

**Reserves** – Monies set aside by the PCC that do not fall within the definition of provisions. Reserves held for specific purposes are known as earmarked reserves.

**Retirement Benefits** – All forms of consideration given by an employer in exchange for services rendered by employees that are payable after the completion of employment.

**Revaluation Reserve** – The Reserve records the accumulated gains on the non-current assets held by the PCC arising from increases in value. It is charged with the part of the depreciation charge for the asset which relates to the revaluation. Any balance on this account is written back to the Capital Adjustment Account upon disposal of the asset.

**Revenue Expenditure and Income** – Day to day expenses mainly salaries, general running expenses and debt charges. These costs are met from the Council Tax, Government Grants, fees and charges.

**Revenue Expenditure Funded from Capital Under Statute (REFCUS)** – Expenditure incurred during the year that may be capitalised under statutory provisions but that does not result in the creation of a non-current asset. These costs may be charged as expenditure to the relevant service in the CIES in the year.

**Scheme Liabilities (Pensions)** – The liabilities of a defined benefit scheme for outgoings due after the valuation date. Scheme liabilities are measured using the projected unit method to reflect the benefits that are committed to be provided for service up to the valuation date.

**Scheme of Delegation and Consent, Financial and Contract Regulations** – The Scheme of Delegation and Consent details the key roles of the PCC and those functions that they designate to the Chief Executive, Treasurer, the Chief Constable and, if appointed, the Deputy PCC. The scheme also provides a framework to ensure that business is carried out efficiently, ensuring that decisions are not unnecessarily delayed. The Financial and Contract Regulations establish overarching financial responsibilities; confer duties, rights and powers upon the PCC, the Chief Constable and their officers providing clarity about the financial accountability of groups or individuals. They apply to every member and officer of the service and anyone acting on their behalf.

**Specific Grant** – Payments from the government to cover Local Authority spending on a particular service or project. Specific grants are usually a fixed percentage of the cost of a service or project and have strict rules detailing eligible expenditure.

**(Strategic) Alliance** – The alliance formed by Warwickshire Police and West Mercia Police to use their combined resources to deliver all policing services to the people and communities of Herefordshire, Shropshire, Telford & Wrekin, Warwickshire and Worcestershire.

**Surplus or Deficit on the Provision of Services** – The total of income less expenditure, excluding the components of Other Comprehensive Income and Expenditure. Presented in the CIES in accordance with IFRS as set out in the Code.

**Tangible Non-current Assets** – Physical non-current assets, e.g. land, buildings, vehicles and equipment held for a period of over one year.

**Taxation and Non-Specific Grant Income** – Council Tax and all grants and contributions recognised in the financial year.

**Telling the Story** – CIPFA's review of the presentation of Public Sector financial statements. The CIES now reflects the way that organisation's operate and manage services.

**Transfer Value** – A sum of money transferred between pension schemes to provide an individual with entitlement to benefits under the pension scheme to which the transfer is made.

Annual Governance Statement

# **APPENDIX 1**

# Police and Crime Commissioner for West Mercia Annual Governance Statement 2019/20